

# Cucumber Report

Feb 1, 2024, 3:04:04 PM

Start : Feb 01, 3:03:40.362 PM

End : Feb 01, 3:03:41.192 PM

Duration : 0.830 s

Features

Scenarios

Steps

PASSED - 0  
FAILED - 1  
SKIPPED - 0

PASSED - 0  
FAILED - 1  
SKIPPED - 0

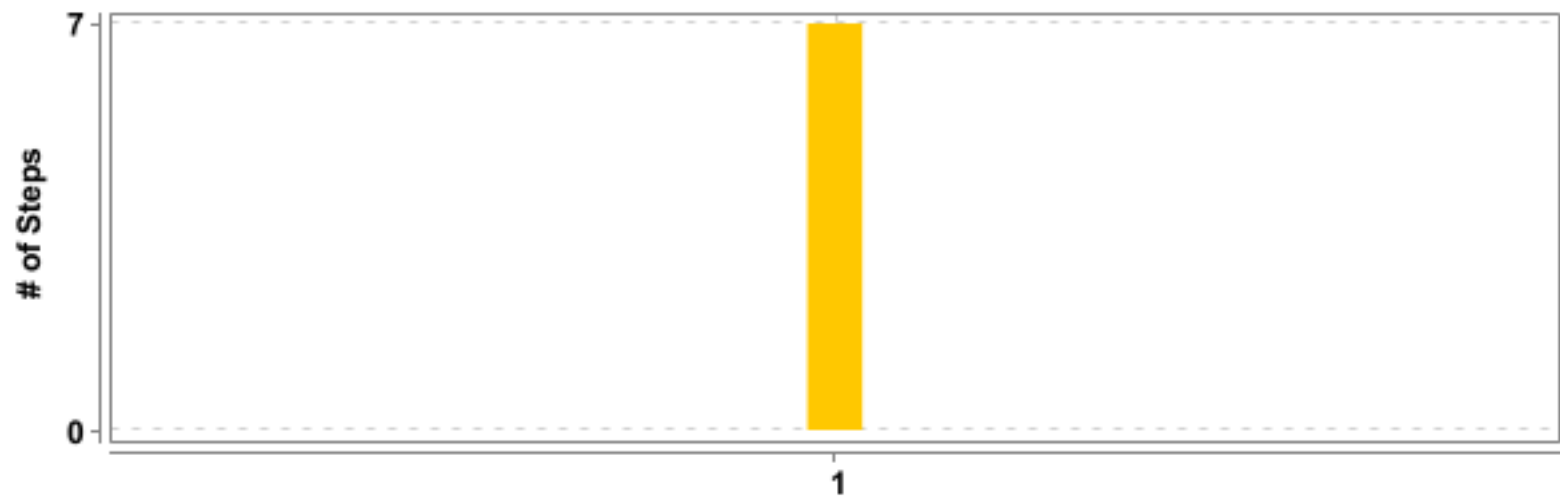
PASSED - 0  
FAILED - 0  
SKIPPED - 7



Feature		Scenario				Step			
Name	Duration	T	P	F	S	T	P	F	S
<u>Test StartHealth webpage using cucumber</u>	0.830 s	1	0	1	0	7	0	0	7





#	Feature Name	T	P	F	S	Duration
1	<u>Test StartHealth webpage using cucumber</u>	1	0	1	0	0.830 s

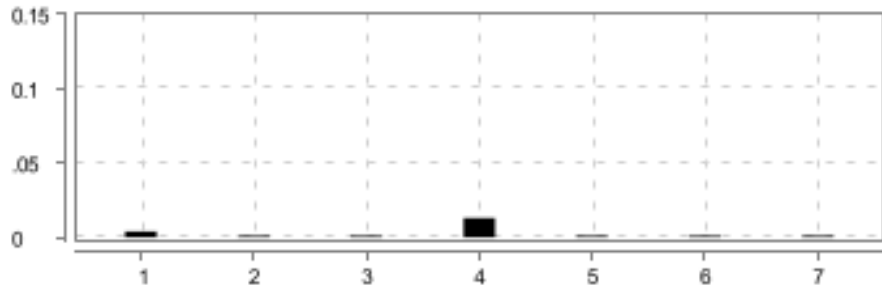



#	Feature Name	Scenario Name	T	P	F	S	Duration
1	<u>Test StartHealth webpage using cucumber</u>	<u>Validate the Star Health Buy Now flow</u>	7	0	0	7	0.763 s

## Test StartHealth webpage using cucumber

<b>FAILED</b>	DURATION - 0.830 s	Scenarios Total - 1 Pass - 0 Fail - 1 Skip - 0		Steps Total - 7 Pass - 0 Fail - 0 Skip - 7	
/ 3:03:40.362 PM // 3:03:41.192 PM /					

## Validate the Star Health Buy Now flow

<div>FAILED</div> <div>DURATION - 0.763 s</div>		<div></div>	<div>Steps</div> <div>Total - 7</div> <div>Pass - 0</div> <div>Fail - 0</div> <div>Skip - 7</div>	<div></div>
/ 3:03:40.429 PM // 3:03:41.192 PM /				
Test StartHealth webpage using cucumber				

#	Step / Hook Details	Status	Duration
	BEFORE - steps.BaseTest.initialization()  org.openqa.selenium.remote.NoSuchDriverException: chromedriver located at C:\Users\HP\Downloads\chromedriver\chromedriver-win64\chromedriver.exe, but invalid For documentation on this error, please visit: <a href="https://www.selenium.dev/documentation/webdriver/troubleshooting/errors/driver_location/">https://www.selenium.dev/documentation/webdriver/troubleshooting/errors/driver_location/</a> Build info: version: '4.11.0', revision: '040bc5406b' System info: os.name: 'Windows 10', os.arch: 'amd64', os.version: '10.0', java.version: '17.0.9' Driver info: driver.version: ChromeDriver at org.openqa.selenium.remote.service.DriverFinder.getPath(DriverFinder.java:45) at org.openqa.selenium.remote.service.DriverFinder.getPath(DriverFinder.java:13) at org.openqa.selenium.chrome.ChromeDriver.generateExecutor(ChromeDriver.java:99) at org.openqa.selenium.chrome.ChromeDriver.<init>(ChromeDriver.java:88) at org.openqa.selenium.chrome.ChromeDriver.<init>(ChromeDriver.java:83) at org.openqa.selenium.chrome.ChromeDriver.<init>(ChromeDriver.java:51) at steps.BaseTest.initialization(BaseTest.java:17)	FAILED	0.647 s
1	Given User launches the Star Health application with 'https://www.starhealth.in/'	SKIPPED	0.004 s
2	And User get home page title and Validates it	SKIPPED	0.001 s
3	And User clicks on the Buy Now button	SKIPPED	0.001 s
4	Then User Enters data for 'vishnu','9090890978','vishnu@gmail.com','524230'	SKIPPED	0.013 s
5	And User click on getstarted button	SKIPPED	0.001 s

#	Step / Hook Details	Status	Duration
6	Then User select the checkbox for myself	SKIPPED	0.001 s
7	Then user navigates to the HomePage with 'https://www.starhealth.in/'	SKIPPED	0.001 s
	AFTER - steps.BaseTest.closeBrowser()	FAILED	0.025 s
	java.lang.NullPointerException: Cannot invoke "org.openqa.selenium.WebDriver.quit()" because "steps.BaseTest.driver" is null at steps.BaseTest.closeBrowser(BaseTest.java:25)		