


SAMTEC-BCS-106-X-S-TE
>PARTNO

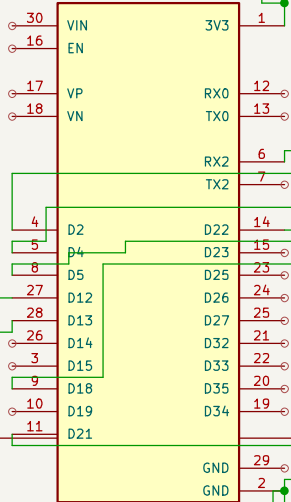
INA219



SW1
SW_Push

SW2
SW_Push

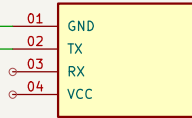
ESP32




J2



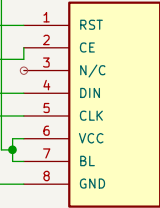
GPS1



BMP280



HX1230LCD1



J1



Sheet: /
File: Circuit1.kicad_sch

Title:

Size: User Date:

KiCad E.D.A. 8.0.3

Rev:

Id: 1/1