



# BANK LOAN REPORT | SUMMARY

SUMMARY

OVERVIEW

DETAILS

Address\_state

All

grade

All

purpose

All

Total Loan application

38.58K

MTD

4314

MOM

6.9%

Total Funded Amount

\$435.8M

MTD

\$54.0M

MOM

13.0%

Total Amount Recived

\$473.1M

MTD

\$58.1M

MOM

15.8%

Avg interest Rate

12.0%

MTD

12.4%

MOM

3.5%

Avg DTI

13.3%

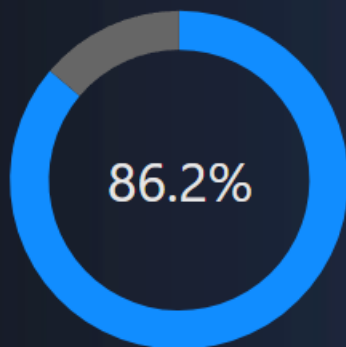
MTD

13.67%

MOM

2.7%

GOOD LOAN ISSUED



Good Loan Application

33.2K

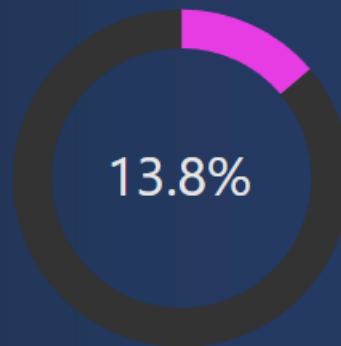
Good Loan Funded Amount

370.2M

Good Loan Amount Received

435.8M

BAD LOAN ISSUED



Bad Loan application

5.3K

Bad Loan Funded Amount

65.5M

Bad Loan Amount Received

37.3M

Loan status	Total Loan Application	Total Funded Amount	Total Amount Recived	MTD Total Funded Amount	MTD Total Amount Recived	Avg int Rate	Avg DTI
Charged Off	5333	\$65,532,225	\$37,284,763	\$8,732,775	\$5,324,211	13.88%	14.00%
Current	1098	\$18,866,500	\$24,199,914	\$3,946,625	\$4,934,318	15.10%	14.72%
Fully Paid	32145	\$351,358,350	\$411,586,256	\$41,302,025	\$47,815,851	11.64%	13.17%
Total	38576	\$435,757,075	\$473,070,933	\$53,981,425	\$58,074,380	12.05%	13.33%

SUMMARY

OVERVIEW

DETAILS

Total Loan Application

Total Funded Amount

Total Amount Recived

grade

All

Address\_state

All

# BANK LOAN REPORT | OVERVIEW

Total Loan application

38.58K

MTD

4314

MOM

6.9%

Total Funded Amount

\$435.8M

MTD

\$54.0M

MOM

13.0%

Total Amount Recived

\$473.1M

MTD

\$58.1M

MOM

15.8%

Avg interest Rate

12.0%

MTD

12.4%

MOM

3.5%

Avg DTI

13.3%

MTD

13.67%

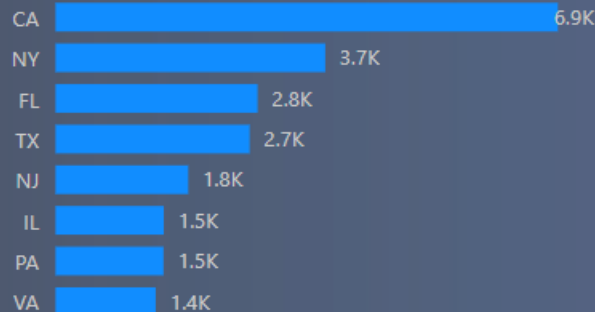
MOM

2.7%

Total Loan Application by small mon



Total Loan Application by address\_state



Total Loan Application by term

term 36 months 60 months



Total Loan Application by employee length



Total Loan Application by purpose



Total Loan Application by home\_ownership





# BANK LOAN REPORT | DETAILS

SUMMARY

OVERVIEW

DETAILS

grade

All

Address\_state

All

Total Loan application

38.58K

MTD  
4314

MOM  
6.9%

Total Funded Amount

\$435.8M

MTD  
\$54.0M

MOM  
13.0%

Total Amount Recived

\$473.1M

MTD  
\$58.1M

MOM  
15.8%

Avg interest Rate

12.0%

MTD  
12.4%

MOM  
3.5%

Avg DTI

13.3%

MTD  
13.67%

MOM  
2.7%

id	Purpose	Home_ownership	Grade	Issue_date	Total Funded Amount	Sum of int_rate	Sum of installment	Total Amount Recived
54734	Debt consolidation	RENT	B	Monday, August 09, 2021	\$25,000	0.12	829.10	\$29,330
55742	credit card	RENT	B	Saturday, May 08, 2021	\$7,000	0.11	228.22	\$8,216
57245	Debt consolidation	OWN	C	Wednesday, March 10, 2021	\$1,200	0.13	40.50	\$1,458
57416	Debt consolidation	RENT	C	Tuesday, November 09, 2021	\$10,800	0.14	366.86	\$13,208
58915	Debt consolidation	RENT	B	Thursday, April 08, 2021	\$7,500	0.10	162.34	\$5,844
59006	credit card	MORTGAGE	C	Thursday, September 09, 2021	\$3,000	0.14	102.92	\$3,705
61390	credit card	MORTGAGE	A	Wednesday, February 10, 2021	\$4,000	0.08	125.13	\$4,452
61419	Debt consolidation	RENT	D	Wednesday, February 10, 2021	\$5,600	0.15	194.02	\$6,475
62102	Debt consolidation	RENT	B	Saturday, April 10, 2021	\$3,200	0.10	103.08	\$3,414
65426	car	MORTGAGE	B	Monday, August 09, 2021	\$4,000	0.11	131.22	\$2,755
65640	home improvement	MORTGAGE	C	Saturday, May 08, 2021	\$5,000	0.11	87.19	\$3,154
66431	Debt consolidation	RENT	B	Tuesday, February 09, 2021	\$2,525	0.12	84.12	\$3,028
66749	Debt consolidation	MORTGAGE	C	Wednesday, December 08, 2021	\$10,625	0.13	360.43	\$12,975
66943	Debt consolidation	RENT	B	Tuesday, August 10, 2021	\$2,800	0.11	61.57	\$3,144
66964	Debt consolidation	MORTGAGE	D	Tuesday, June 08, 2021	\$7,500	0.13	253.58	\$9,129
67503	Debt consolidation	MORTGAGE	A	Saturday, October 09, 2021	\$10,000	0.09	316.11	\$11,280
68163	small business	MORTGAGE	A	Wednesday, February 10, 2021	\$3,000	0.07	92.82	\$3,342
68381	Debt consolidation	RENT	A	Monday, March 08, 2021	\$6,625	0.09	209.54	\$7,542
68817	major purchase	MORTGAGE	C	Monday, March 08, 2021	\$10,000	0.11	327.53	\$11,709