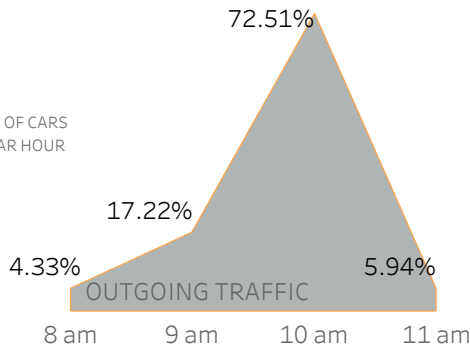
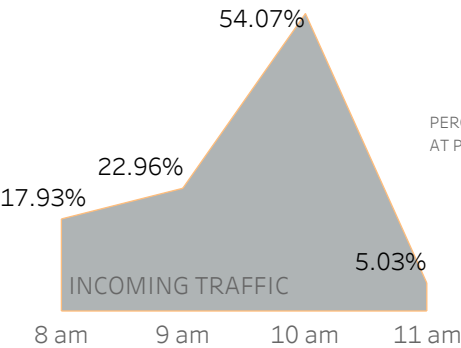


CAR TRAFFIC ANALYSIS

8AM TO 11AM AT THE UNIVERSITY OF BATH

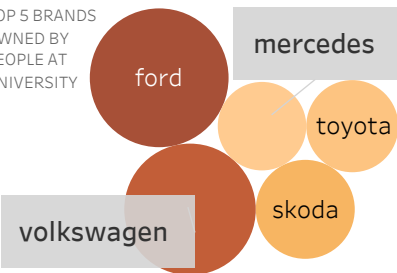


WHEN DO WE SEE MOST CARS AT THE UNIVERSITY ENTRANCE ?

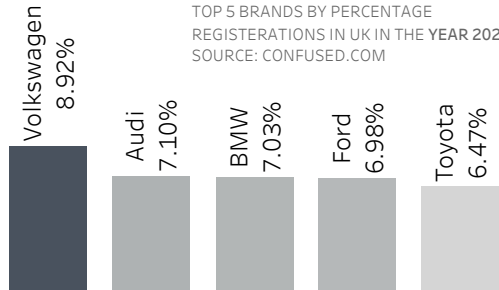


TOP CAR MANUFACTURERS


TOP 5 BRANDS OWNED BY PEOPLE AT UNIVERSITY



TOP 5 BRANDS BY PERCENTAGE REGISTRATIONS IN UK IN THE YEAR 2021
SOURCE: CONFUSED.COM



OBSERVED PERCENTAGE OF ELECTRIC CARS IN CAMPUS



THERE SEEMS TO BE A STEEP DROP IN THE USAGE OF ELECTRIC CARS FROM 9.3% TO 2.9%, IT MAY BE DUE TO IRREGULARITIES IN THE DATA CAPTURING PROCEDURES.