

Industrial Internship Report on " HEALTHCARE DATABASE MANAGEMENT SYSTEM"

Prepared by

VIVAN KUSHAL HENIGAR

Executive Summary

This report provides details of the Industrial Internship provided by upskill Campus and The IoT Academy in collaboration with Industrial Partner UniConverge Technologies Pvt Ltd (UCT).

This internship was focused on a project/problem statement provided by UCT. We had to finish the project including the report in 6 weeks' time.

My project was HEALTHCARE DATABASE MANAGEMENT SYSTEM

This internship gave me a very good opportunity to get exposure to Industrial problems and design/implement solution for that. It was an overall great experience to have this internship.

TABLE OF CONTENTS

1	Preface	3
2	Introduction	7
2.1	About UniConverge Technologies Pvt Ltd	7
2.2	About upskill Campus	11
2.3	Objective	11
3	Problem Statement	12
4	Existing and Proposed solution	13
5	Proposed Design/ Model	14
5.1	High Level Diagram (if applicable)	15
6	Performance Test	16
6.1	Test Plan/ Test Cases	18
7	My learnings	21
8	Future work scope	22

1 Preface

Week 1: Project Kickoff and Infrastructure Setup

- Chose cloud service provider and set up the infrastructure.
- Defined project scope and initial database schema.
- Addressed data security and privacy considerations.

Week 2: Development Initiation

- Implemented the initial database schema with tables.
- Developed basic CRUD API endpoints for patient records and appointments.
- Began frontend development with React.
- Started regular team collaboration and communication.

Week 3: Functionality and Security

- Extended backend functionality with APIs for medical history updates and appointment scheduling.
- Improved frontend interface for better data visualization.
- Conducted comprehensive security testing and implemented encryption and access controls.

Week 4: Deployment Preparation

- Incorporated user feedback into the frontend design.
- Conducted final security checks and optimized performance.
- Prepared for deployment and conducted testing in a production-like environment.
- Completed comprehensive project documentation.

Week 5: Deployment and Training

- Successfully executed the deployment plan, transitioning to a secure production environment.
- Conducted thorough testing in the production environment.
- Provided training sessions for end-users and distributed user documentation.
- Set up monitoring and maintenance procedures.

Week 6: Ongoing Support and Conclusion

- Began continuous monitoring and maintenance.
- Provided user support and collected feedback.
- Explored opportunities for system scaling and enhancements.

The 6-week journey involved project setup, development, security measures, deployment, user training, and ongoing support. The project successfully transitioned into an operational phase, delivering a robust healthcare data management system.

Internships play a vital role in career development, offering a range of benefits that can significantly impact your professional journey. Here's why internships are essential for career development:

1. Practical Experience:

Internships provide hands-on experience in your field of interest. They allow you to apply theoretical knowledge to real-world situations, helping you develop practical skills that are valuable in your career.

2. Skill Development:

Internships offer opportunities to acquire and enhance specific skills related to your chosen industry. These skills can include technical, communication, problem-solving, and teamwork skills.

3. Industry Exposure:

Internships expose you to the inner workings of your industry. You gain insights into industry trends, best practices, and the day-to-day operations of organizations within that field.

4. Networking Opportunities:

Internships allow you to build a professional network. You can connect with experienced professionals, mentors, and fellow interns, which can be invaluable for future job opportunities and career advice.

5. Resume Enhancement:

Relevant internships on your resume demonstrate to potential employers that you have practical experience in your field. This can make you a more attractive candidate for job openings.

6. Clarifying Career Goals:

Internships provide a real-world perspective of your chosen field. They can help you confirm whether your career goals align with the actual work and responsibilities in that industry.

7. Confidence Building:

Successfully completing internships boosts your self-confidence and gives you a sense of accomplishment, which can be valuable as you pursue your career.

8. Job Opportunities:

Many companies hire interns as full-time employees after graduation. An internship can serve as a direct pathway to a job within an organization.

9. References and Recommendations:

If you perform well during your internship, you can often obtain strong references and recommendations from supervisors and mentors, which can enhance your job search.

10. Career Exploration:

Internships offer a low-risk opportunity to explore different career paths within your field of interest. You can gain exposure to various roles and industries before making a long-term commitment.

11. Personal Growth:

Internships provide opportunities for personal growth and development, including improved time management, adaptability, and professionalism.

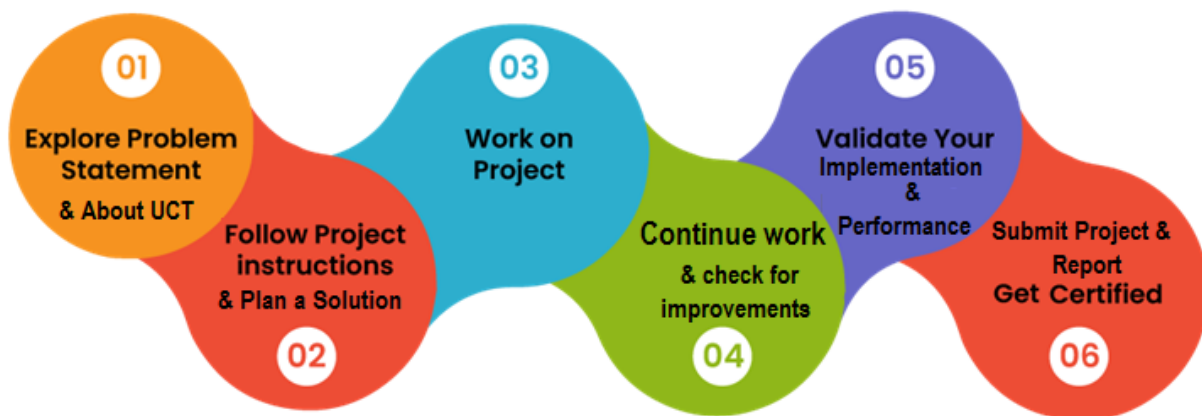
12. Competitive Advantage:

In competitive job markets, having relevant internship experience can set you apart from other candidates and increase your chances of securing desirable positions.

13. Lifelong Learning:

Internships often emphasize the importance of continued learning and professional growth, which can instill a mindset of lifelong learning that's essential for career success.

How Program was planned



Learnings:

- Gained practical experience in cloud infrastructure setup and management.
- Acquired proficiency in database design and implementation.
- Developed skills in backend and frontend development.
- Enhanced knowledge of data security and privacy in healthcare.
- Improved project management and collaboration skills.

Overall Experience:

The project provided a valuable opportunity to apply theoretical knowledge to real-world scenarios. It was a challenging yet rewarding experience, helping me develop a holistic understanding of healthcare database management. The project's successful completion and deployment instilled confidence in my abilities and reaffirmed my passion for pursuing a career in this field.

I would like to thank **kaushalendra Singh Sisodia** , The IOT Academy and **Nitin Tyagi** , who was been a good mentor and support for our team and helped us to complete the project in a given limited time.

2 Introduction

2.1 About UniConverge Technologies Pvt Ltd

A company established in 2013 and working in Digital Transformation domain and providing Industrial solutions with prime focus on sustainability and RoI.

For developing its products and solutions it is leveraging various **Cutting Edge Technologies** e.g. **Internet of Things (IoT), Cyber Security, Cloud computing (AWS, Azure), Machine Learning, Communication Technologies (4G/5G/LoRaWAN), Java Full Stack, Python, Front end** etc.



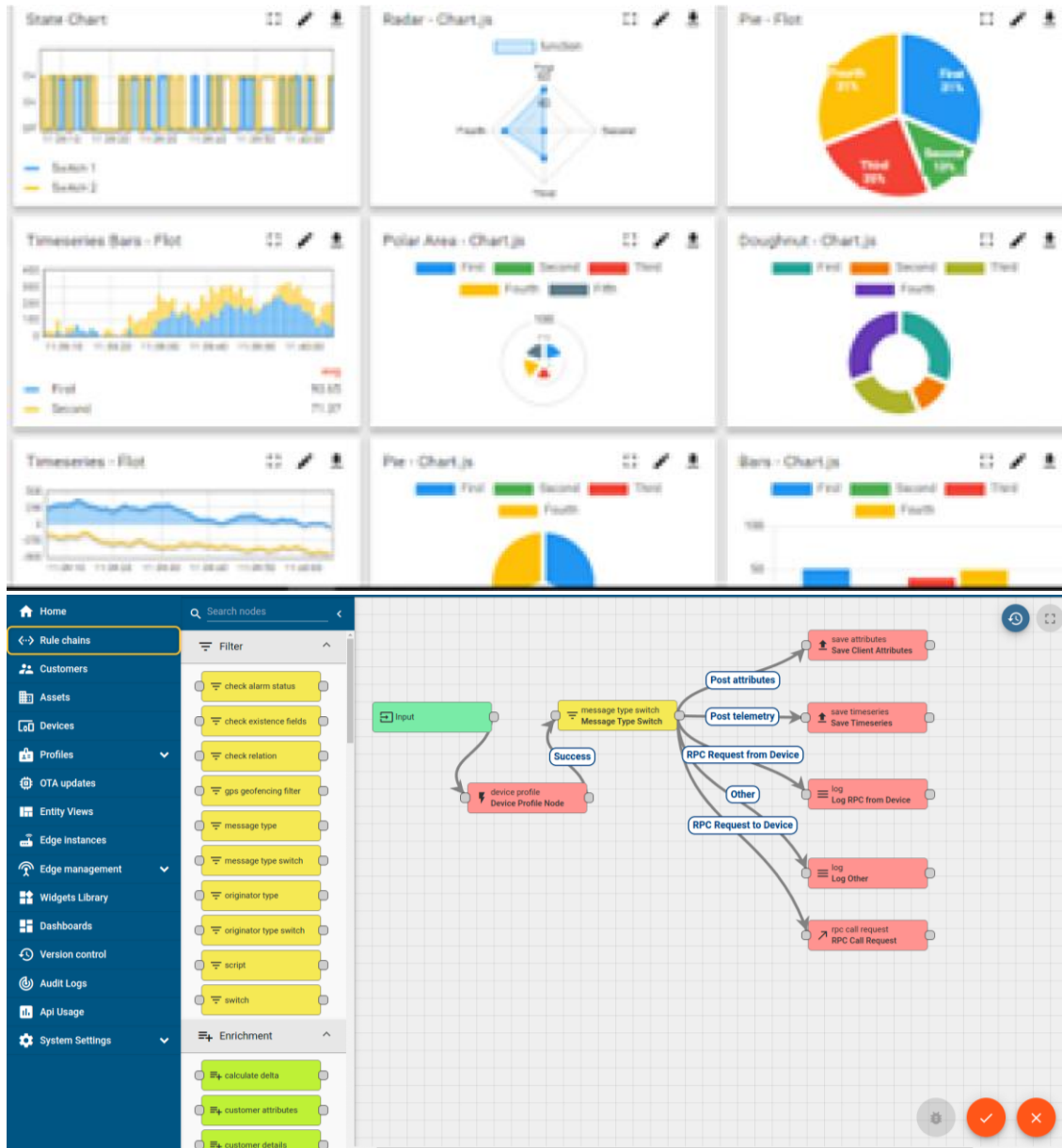
i. UCT IoT Platform (uct Insight)

UCT Insight is an IOT platform designed for quick deployment of IOT applications on the same time providing valuable “insight” for your process/business. It has been built in Java for backend and ReactJS for Front end. It has support for MySQL and various NoSql Databases.

- It enables device connectivity via industry standard IoT protocols - MQTT, CoAP, HTTP, Modbus TCP, OPC UA
- It supports both cloud and on-premises deployments.

It has features to

- Build Your own dashboard
- Analytics and Reporting
- Alert and Notification
- Integration with third party application(Power BI, SAP, ERP)
- Rule Engine



FACTORY WATCH

ii. Smart Factory Platform ()

Factory watch is a platform for smart factory needs.

It provides Users/ Factory

- with a scalable solution for their Production and asset monitoring
- OEE and predictive maintenance solution scaling up to digital twin for your assets.
- to unleashed the true potential of the data that their machines are generating and helps to identify the KPIs and also improve them.
- A modular architecture that allows users to choose the service that they what to start and then can scale to more complex solutions as per their demands.

Its unique SaaS model helps users to save time, cost and money.



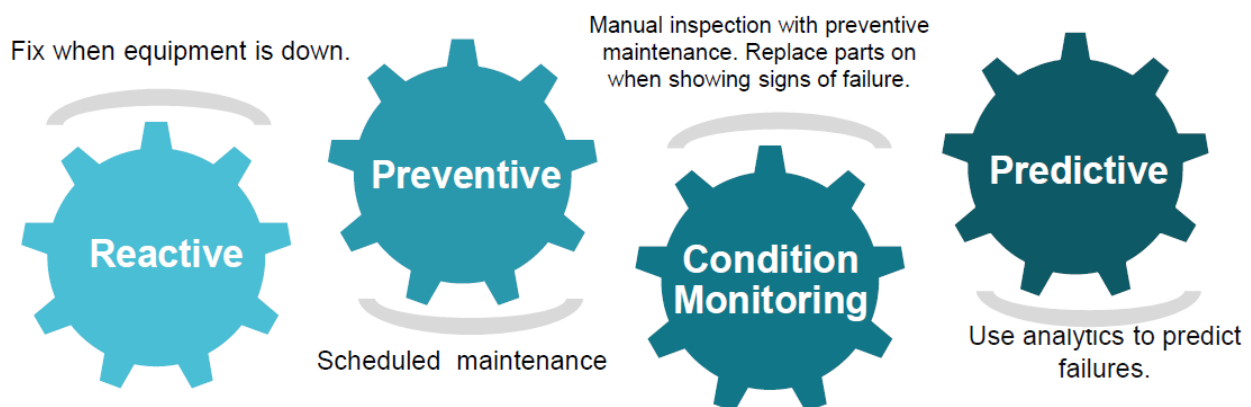


iii. based Solution

UCT is one of the early adopters of LoRAWAN teschnology and providing solution in Agritech, Smart cities, Industrial Monitoring, Smart Street Light, Smart Water/ Gas/ Electricity metering solutions etc.

iv. Predictive Maintenance

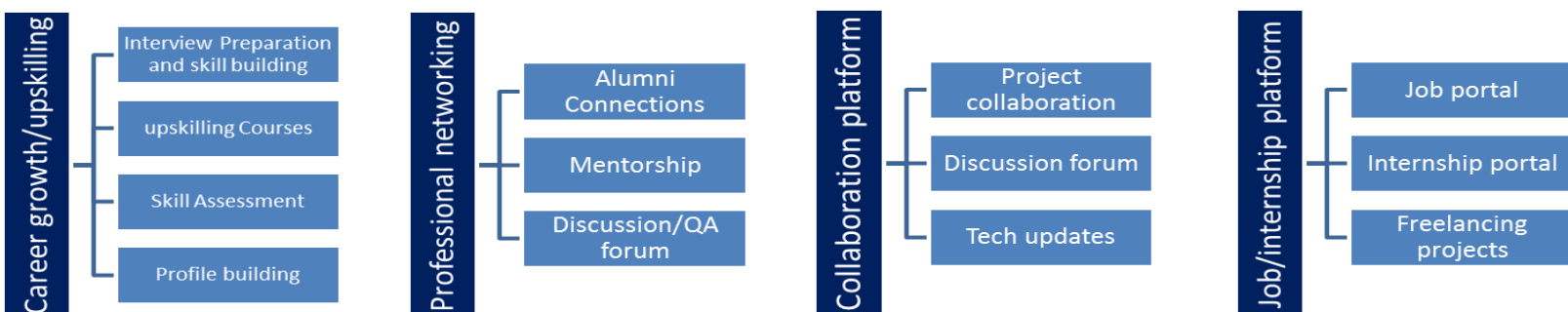
UCT is providing Industrial Machine health monitoring and Predictive maintenance solution leveraging Embedded system, Industrial IoT and Machine Learning Technologies by finding Remaining useful life time of various Machines used in production process.



2.2 About upskill Campus (USC)

upskill Campus along with The IoT Academy and in association with Uniconverge technologies has facilitated the smooth execution of the complete internship process.

USC is a career development platform that delivers **personalized executive coaching** in a more affordable, scalable and measurable way.



2.3 The IoT Academy

The IoT academy is EdTech Division of UCT that is running long executive certification programs in collaboration with EICT Academy, IITK, IITR and IITG in multiple domains.

2.4 Objectives of this Internship program

The objective for this internship program was to

- get practical experience of working in the industry.
- to solve real world problems.
- to have improved job prospects.
- to have Improved understanding of our field and its applications.
- to have Personal growth like better communication and problem solving.



3 Problem Statement

The healthcare industry faces significant challenges in effectively managing and securing the vast amount of sensitive data generated daily, including patient records, medical histories, and appointment information. Traditional paper-based systems and disjointed digital databases have proven inefficient, error-prone, and susceptible to security breaches. In response to these challenges, the Healthcare Database Management Mini Project seeks to develop a cloud-based solution that streamlines data management, enhances security, and provides a user-friendly interface for healthcare professionals and administrators.

This project aims to address the following key problems:

- 1. Data Fragmentation:** Healthcare data is often scattered across various sources and systems, leading to inefficiencies in data retrieval and updates. The lack of a centralized database hampers the ability to provide timely and accurate care.
- 2. Data Security and Compliance:** The healthcare industry is subject to strict data protection regulations, such as HIPAA. Ensuring data security and compliance with these regulations is a complex and critical challenge.
- 3. User Accessibility:** Healthcare professionals and administrators require quick and easy access to patient information, appointments, and medical histories. Existing systems may lack user-friendly interfaces, hindering productivity.
- 4. Data Integrity:** Maintaining the integrity of healthcare data, including avoiding errors in patient records and ensuring the accuracy of medical histories, is paramount to patient safety and quality of care.
- 5. Scalability:** As healthcare organizations grow and the volume of data increases, systems must be scalable to accommodate the expanding data requirements.
- 6. User Experience:** The project seeks to improve the user experience by providing a modern, intuitive, and responsive frontend interface for healthcare professionals and administrators.

In light of these challenges, the Healthcare Database Management Mini Project endeavors to create a comprehensive solution that combines cloud-based infrastructure, a well-designed database schema, robust security measures, and an easy-to-use frontend. By doing so, this project aims to enhance data management, data security, and user experience in the healthcare domain, ultimately contributing to improved patient care and operational efficiency.

4 Existing and Proposed solution

Certainly, let's outline both the existing and proposed solutions for the Healthcare Database Management Mini Project.

Existing Solutions:

1. Paper-Based Systems:

- **Description:** Many healthcare organizations still rely on traditional paper-based systems for record-keeping. Patient information, medical histories, and appointment details are maintained in physical files.
- **Challenges:** These systems are highly inefficient, prone to errors, and lack security. Retrieving and updating data can be time-consuming and error-prone.

2. Disjointed Digital Databases:

- **Description:** Some healthcare facilities have transitioned to digital record-keeping but may use disjointed databases or legacy systems.
- **Challenges:** These systems often lack integration, leading to data fragmentation and difficulties in data sharing and coordination among healthcare providers.

3. Basic Electronic Health Records (EHR) Systems:

- **Description:** Some healthcare organizations use basic EHR systems to store patient information electronically.
- **Challenges:** While an improvement over paper-based systems, basic EHR systems may lack advanced features, robust security, and user-friendly interfaces.

4. Commercial Healthcare Management Software:

- **Description:** Commercial software solutions exist for healthcare data management, offering a range of features from appointment scheduling to billing.
- **Challenges:** These solutions can be expensive, may not fully align with the unique needs of individual healthcare organizations, and can have a steep learning curve.

4 Proposed Design/ Model

The proposed solution for the Healthcare Database Management Mini Project is a comprehensive cloud-based healthcare data management system that addresses the challenges posed by existing solutions:

1. Centralized Cloud Database:

- **Description:** Implement a centralized cloud database that securely stores patient records, medical histories, appointment details, and healthcare provider information.
- **Advantages:** This centralized database ensures data integrity, facilitates easy data retrieval and updates, and enables seamless data sharing among authorized users.

2. Robust Data Security and Compliance:

- **Description:** Implement robust security measures, including encryption, access controls, and audit trails, to protect sensitive healthcare data and ensure compliance with regulations such as HIPAA.
- **Advantages:** Enhanced data security safeguards patient information, maintains privacy, and reduces the risk of data breaches and compliance violations.

3. User-Friendly Frontend Interface:

- **Description:** Develop an intuitive and responsive frontend interface accessible via web browsers and mobile devices. The interface should allow healthcare professionals and administrators to easily access and manage patient data.
- **Advantages:** A user-friendly interface improves productivity, reduces user training time, and enhances the overall user experience.

4. Scalability:

- **Description:** Design the system to be scalable, accommodating the growing data needs of healthcare organizations as they expand.
- **Advantages:** Scalability ensures that the system can handle increased data volumes without compromising performance or functionality.

5. Data Integrity Checks:

- **Description:** Implement data validation and integrity checks to prevent errors in patient records and ensure the accuracy of medical histories.
- **Advantages:** Data integrity checks improve the quality and reliability of healthcare data, reducing the risk of medical errors.

6. Ongoing Support and Maintenance:

- **Description:** Establish a maintenance plan for ongoing updates, security patches, and user support to ensure the system remains reliable and up-to-date.
- **Advantages:** Ongoing support and maintenance minimize system downtime, address emerging issues, and adapt the system to changing healthcare needs.

The proposed solution aims to provide a holistic and modern healthcare data management system that not only overcomes the limitations of existing solutions but also enhances data security, accessibility, and usability for healthcare professionals and administrators.

High Level Diagram

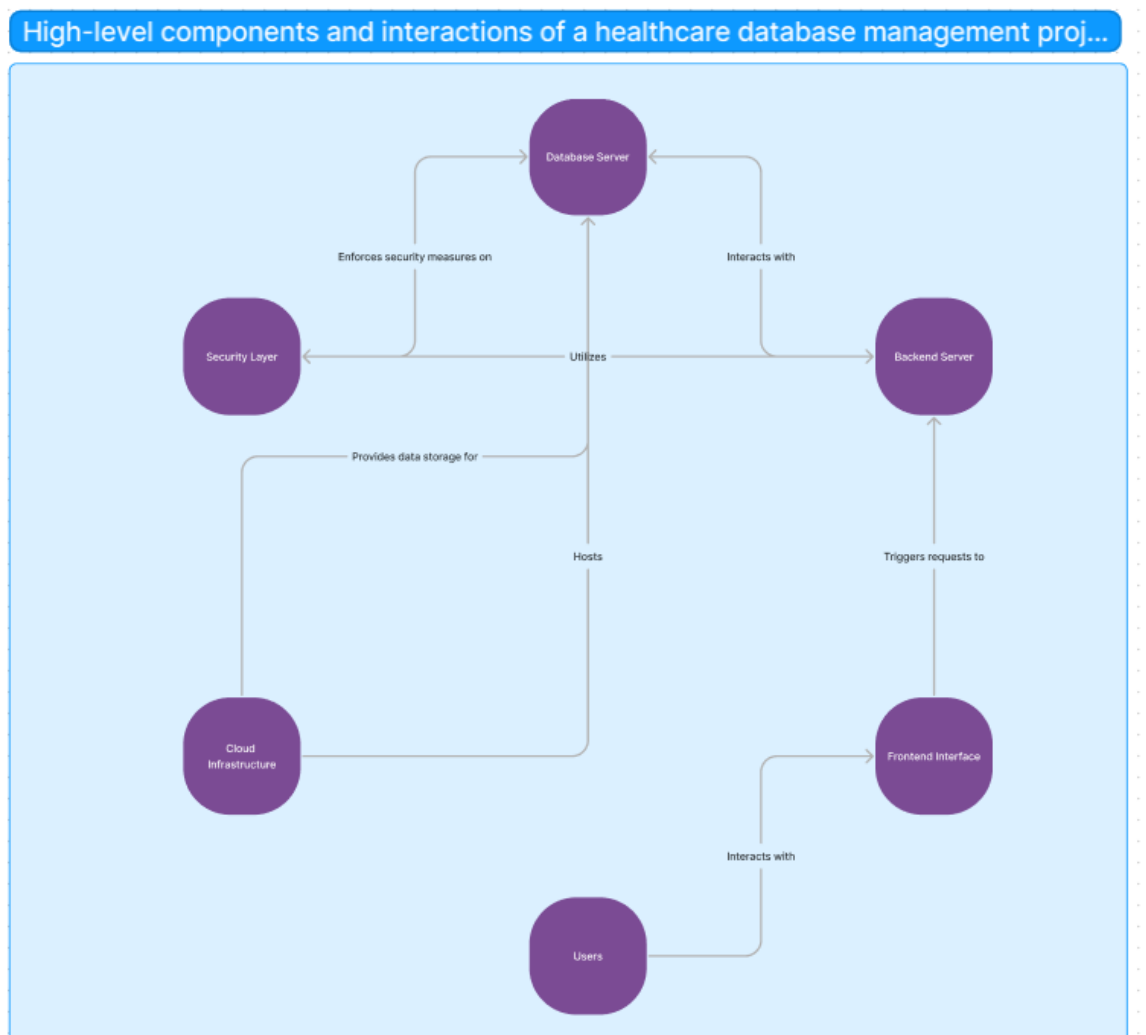


Figure 1: HIGH LEVEL DIAGRAM OF THE SYSTEM

5 Performance Test

Performance testing is a crucial part of the software development process, especially for a healthcare database management system where efficiency and reliability are paramount.

1. Define Performance Metrics:

- Identify key performance metrics relevant to your project, such as response time, throughput, and resource utilization (CPU, memory, network bandwidth).

2. Select Testing Tools:

- Choose appropriate performance testing tools. Popular options include JMeter, Gatling, Apache Benchmark, and Locust, depending on your project's requirements and the technology stack you are using.

3. Create Test Scenarios:

Design test scenarios that simulate real-world usage patterns. Consider scenarios like:

- Simultaneous user logins and data retrieval.
- Concurrent data updates and transactions.
- Peak load scenarios to test system scalability.

4. Define Test Data:

- Prepare a representative dataset for testing. Ensure the data covers a range of scenarios and includes realistic data volumes.

5. Conduct Load Testing:

- Execute load tests to assess system performance under expected and peak loads. Monitor key metrics like response times and throughput.
- Gradually increase the number of concurrent users or requests until you identify performance bottlenecks.

6. Stress Testing:

- Conduct stress tests to determine system behavior under extreme conditions. Push the system beyond its capacity to identify breaking points and potential issues.

7. Scalability Testing:

- Verify the system's scalability by adding more resources (e.g., servers, instances) and assessing its ability to handle increased loads.

8. Stability Testing:

- Run stability tests over extended periods to identify memory leaks, resource exhaustion, or other issues that may affect system stability over time.

9. Performance Tuning:

- Analyze test results and address performance bottlenecks by optimizing code, database queries, and server configurations.
- Consider using caching mechanisms, load balancing, and database indexing to improve performance.

10. Security Testing:

- Ensure that performance testing includes security aspects, such as testing for potential vulnerabilities related to excessive load, resource consumption, or denial-of-service attacks.

11. Monitoring and Profiling:

- Implement monitoring and profiling tools to continuously observe system performance in real-time during testing. This allows you to identify and diagnose issues as they occur.

12. Reporting:

- Create detailed performance test reports that summarize findings, including identified bottlenecks, response times, error rates, and recommendations for improvement.

13. Iterative Testing:

- Perform iterative testing as you make changes to the system based on the initial test results. Verify that optimizations and fixes lead to improved performance.

14. Continuous Performance Testing:

- Implement continuous performance testing as part of your CI/CD pipeline to catch performance regressions early in the development process.

15. Documentation:

- Document the performance testing process, including test scenarios, tools used, test data, and results. This documentation helps with future testing and troubleshooting.

5.1 Test Plan/ Test Cases And Performance Outcome

Creating a test plan and test cases is crucial for ensuring the quality and reliability of your healthcare database management system. Below, I'll outline a simplified test plan and provide examples of test cases.

1. Introduction:

- Purpose
- Scope
- Objectives
- Assumptions and Dependencies

2. Test Objectives:

- Identify what aspects of the system will be tested and why.

3. Test Environment:

- Hardware and software requirements
- Testing tools
- Test data

4. Test Strategy:

- Approach to testing (e.g., manual vs. automated)
- Testing levels (e.g., unit, integration, system)
- Testing methods (e.g., functional, security, performance)
- Test coverage criteria

5. Test Schedule:

- Define timelines and milestones for each testing phase.

6. Test Deliverables:

- List of documents and artifacts to be produced during testing.

7. Test Cases:

- Detailed test cases for each testing phase.

8. Defect Management:

- Procedure for reporting and tracking defects.

9. Risks and Contingencies:

- Identify potential risks to testing and strategies for mitigation.

10. Sign-Off Criteria:

- Define conditions that must be met for testing to be considered complete.

Test Cases (Examples):

Below are examples of test cases for a healthcare database management system. These examples cover different aspects of testing.

Test Case 1: User Login

Objective: To verify that users can log in to the system successfully.

Test Steps:

1. Enter valid username and password.
2. Click the "Login" button.

Expected Result: User should be granted access to the system and redirected to the dashboard.

Test Case 2: Patient Record Creation

Objective: To ensure that new patient records can be created.

Test Steps:

1. Navigate to the "Patient Records" section.
2. Click the "Add New Patient" button.
3. Fill in the required patient information.
4. Click the "Save" button.

Expected Result: A new patient record should be created and displayed in the patient records list.

Test Case 3: Data Security

Objective: To confirm that sensitive patient data is adequately secured.

Test Steps:

1. Attempt to access patient records without appropriate permissions.

Expected Result: Access should be denied, and an appropriate error message should be displayed.

Test Case 4: Performance Testing

Objective: To evaluate the system's performance under load.

Test Steps:

1. Simulate a specified number of concurrent users accessing patient records simultaneously.
2. Measure system response times.
3. Monitor CPU and memory usage.

Expected Result: The system should maintain acceptable response times and resource utilization under the specified load.

Test Case 5: Data Backup and Recovery

Objective: To test data backup and recovery processes.

Test Steps:

1. Perform a data backup.
2. Simulate data loss or corruption.
3. Attempt data recovery using the backup.

Expected Result: Data should be successfully recovered from the backup.

6 My learnings

Continuous learning is a dynamic process that involves acquiring new knowledge, skills, and insights throughout one's career. It is a fundamental aspect of personal and professional growth. Here are some key takeaways from the concept of continuous learning:

- 1. Adaptability:** Learning is not limited to formal education; it extends to acquiring new skills, staying updated with industry trends, and adapting to changing circumstances.
- 2. Skill Diversification:** Learning offers opportunities to diversify one's skill set, making individuals more versatile and adaptable in different roles and industries.
- 3. Problem Solving:** Learning equips individuals with problem-solving abilities, allowing them to tackle complex challenges and find innovative solutions.
- 4. Professional Relevance:** Staying current in one's field or industry is crucial for career advancement and employability. Continuous learning ensures that skills remain relevant.
- 5. Personal Growth:** Learning fosters personal development, enhances self-confidence, and contributes to a sense of fulfillment and purpose.
- 6. Networking:** Learning often involves interaction with peers, mentors, and experts, expanding professional networks and opening doors to new opportunities.

Continuous learning plays a pivotal role in career growth and development:

- 1. Competitive Advantage:** In a competitive job market, individuals who continuously update their skills and knowledge are better positioned for career advancement and new job opportunities.
- 2. Leadership Potential:** Learning fosters leadership qualities such as adaptability, critical thinking, and the ability to inspire and mentor others, which are highly valued in leadership roles.
- 3. Innovation:** Continuous learners are more likely to bring innovative ideas and fresh perspectives to their organizations, driving growth and success.
- 4. Promotion and Raises:** Demonstrated commitment to learning and skill improvement can lead to promotions and salary increases.
- 5. Career Transitions:** Learning allows individuals to pivot into new roles or industries, providing the flexibility to explore diverse career paths.
- 6. Job Satisfaction:** Continuous learning can enhance job satisfaction by enabling individuals to pursue their passions and interests within their careers.

7. Future-Proofing: In an era of rapid technological advancements and industry disruptions, continuous learners are better prepared to navigate uncertainty and thrive in evolving environments.

7 Future work scope

The future work scope for healthcare database management is promising, driven by advances in technology, evolving healthcare needs, and the ongoing quest for improved patient care, data security, and operational efficiency. Here are some areas of future work scope in healthcare database management:

1. Advanced Data Analytics:

Implement more advanced data analytics techniques, including machine learning and AI, to extract valuable insights from healthcare data. This can assist in predictive analytics for disease diagnosis, treatment recommendations, and patient outcomes.

2. Interoperability and Integration:

Develop standardized data exchange protocols and integration solutions to ensure seamless data sharing among different healthcare systems, including electronic health records (EHRs), laboratories, and medical devices.

3. Telemedicine and Remote Monitoring:

Enhance database systems to support telemedicine platforms and remote patient monitoring. This includes storing and analyzing data from wearable devices and IoT sensors.

4. Blockchain for Data Security:

Explore blockchain technology for enhancing data security and privacy in healthcare databases. Blockchain can provide immutable and auditable records, reducing the risk of data breaches.

5. Data Privacy Compliance:

Stay updated with evolving data privacy regulations, such as GDPR and CCPA, and ensure compliance in the management of healthcare data.

6. Patient-Centric Healthcare:

Shift towards patient-centric models of healthcare, where patients have more control over their data and can securely access and share their health information as needed.

7. Data Standardization and Normalization:

Develop robust data standardization and normalization processes to ensure data consistency and accuracy, which are critical for data analysis and decision-making.

8. Clinical Decision Support Systems (CDSS):

Integrate CDSS into healthcare database systems to assist healthcare professionals in making informed decisions based on patient data and medical knowledge.

9. Telehealth Records:

Create structured databases for telehealth interactions, including video consultations and remote diagnosis, to ensure the documentation of these virtual healthcare encounters.

10. Population Health Management:

Implement population health management features to track and analyze healthcare data on a larger scale, identifying trends and addressing public health challenges.

11. Enhanced Security Measures:

Continuously improve cybersecurity measures, including multi-factor authentication, encryption, and intrusion detection, to safeguard healthcare databases against evolving threats.

12. Patient Engagement Platforms:

Develop patient engagement platforms that connect with healthcare databases, allowing patients to access their records, schedule appointments, and communicate with healthcare providers.

13. Data Quality Assurance:

Invest in data quality assurance processes, including data validation and cleansing, to ensure the accuracy and reliability of healthcare data.

14. AI-Assisted Diagnostics:

Explore the use of AI and machine learning algorithms for assisting healthcare professionals in diagnosing diseases, interpreting medical images, and predicting patient outcomes.

15. Ethical Considerations:

Address ethical considerations related to data ownership, consent, and the responsible use of patient data in healthcare database management.