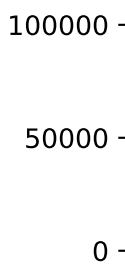
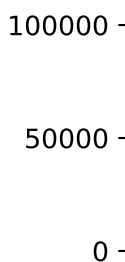


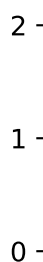
species: Glucose_external



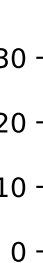
species: Lactose_external



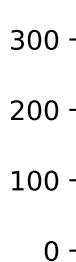
species: rna_M



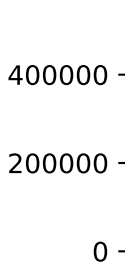
species: protein_betaGal



species: protein_Lactose_Permease



boundary: biomass



0 2000 4000 6000 8000 10000

time (s)