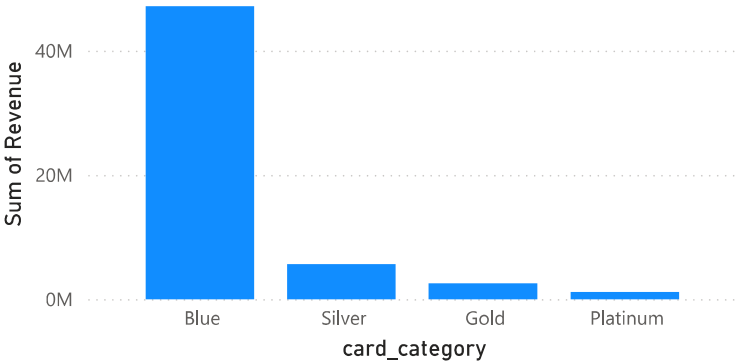


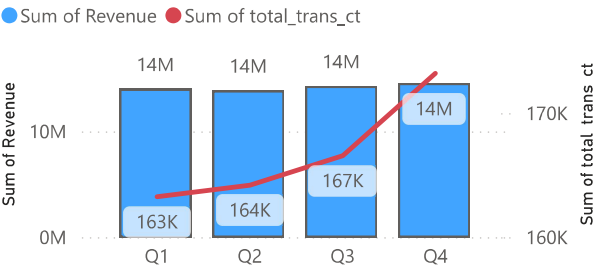
Sum of Revenue by card_category



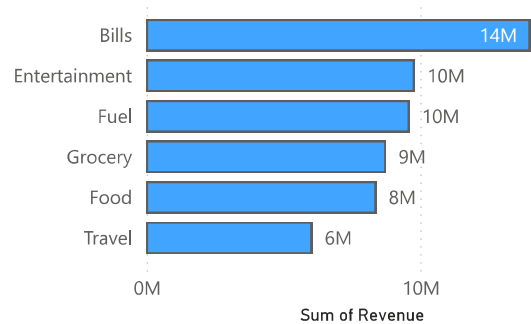
week_num	week_num2	Sum of Revenue	Previous_week_revenue	Current_week_revenue	wow_revenue
Week-1	1	1035629		1,035,629.32	
Week-2	2	1053089	1,035,629.32	1,053,088.81	1.69%
Week-3	3	1148250	1,053,088.81	1,148,249.80	9.04%
Week-4	4	1071919	1,148,249.80	1,071,919.27	-6.65%
Week-5	5	1064578	1,071,919.27	1,064,577.97	-0.68%
Week-6	6	1121745	1,064,577.97	1,121,745.13	5.37%
Week-7	7	1099909	1,121,745.13	1,099,909.39	-1.95%
Week-8	8	1071542	1,099,909.39	1,071,542.29	-2.58%
Week-9	9	1093502	1,071,542.29	1,093,501.86	2.05%
Week-10	10	987820	1,093,501.86	987,820.46	-9.66%
Week-11	11	1131281	987,820.46	1,131,280.79	14.52%
Week-12	12	1106522	1,131,280.79	1,106,522.02	-2.10%

Credit card transaction report

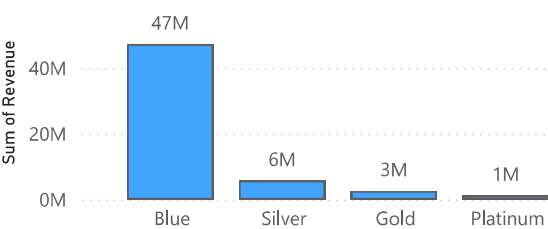
Sum of Revenue and Sum of total_trans_ct by qtr



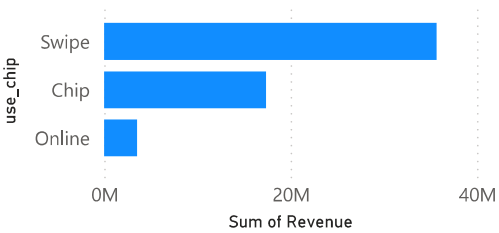
Sum of Revenue by exp_type



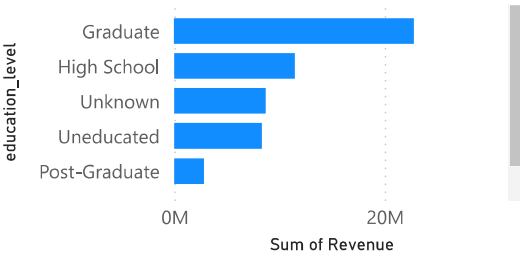
Sum of Revenue by card_category



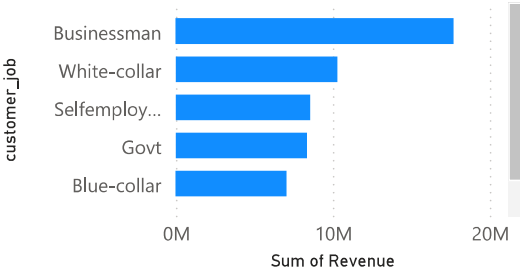
Sum of Revenue by use_chip



Sum of Revenue by education_level



Sum of Revenue by customer_job



week_start_date

All

Average of client_num by qtr



Revenue

57M

Amount

46M

Total interest

7.98M

count

667K

card_category	Sum of Revenue	Sum of total_trans_amt	Sum of interest_earned
Platinum	1135608	953314	161,629.05
Gold	2533682	2091362	384,755.16
Silver	5659109	4647596	821,922.98
Blue	47188612	37840749	6,614,172.62
Total	56517011	45533021	7,982,479.81

Credit card customer report

Revenue

57M

Income

588M

Total interest

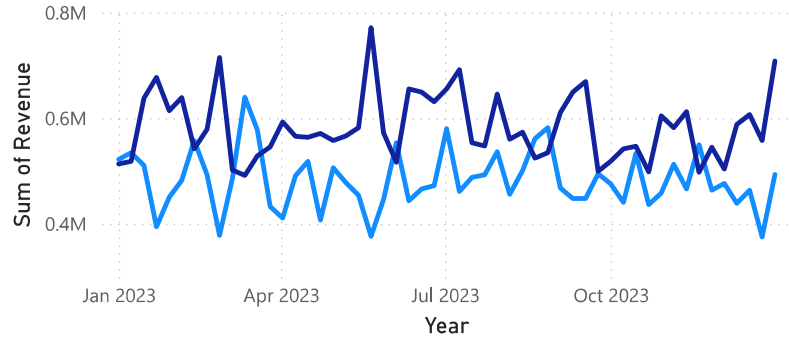
7.98M

cust_satisfy

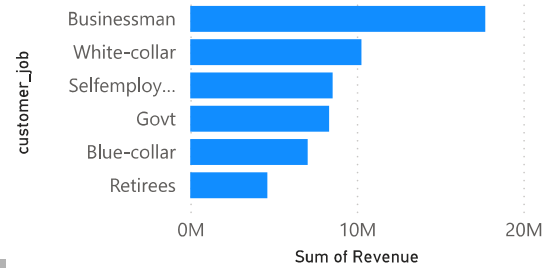
3.19

Sum of Revenue by Year, Month, Day and gender

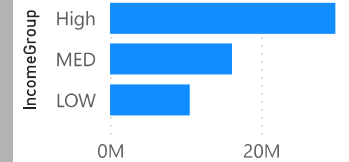
gender ● F ● M



Sum of Revenue by customer_job

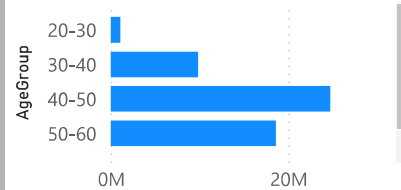


Sum of Revenue by IncomeGroup

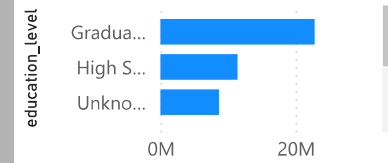


customer_job	Sum of Revenue	Sum of interest_earned	Sum of income
Blue-collar	7040606	967,751.42	73516911
Businessman	17697472	2,584,604.01	190350431
Govt	8335534	1,182,230.84	90834727
Retirees	4617448	641,692.22	49619308
Selfemployeed	8542826	1,141,510.40	77659931
White-collar	10283124	1,464,690.92	105618475
Total	56517011	7,982,479.81	587599783

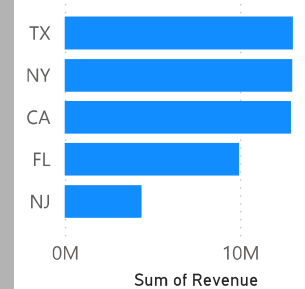
Sum of Revenue by AgeGroup



Sum of Revenue by education_level



Revenue of top 5 state_cd



week_start_date

All

Average of client_num by qtr



Sum of Revenue by gender

