

# Cucumber Report

09-Dec-2024, 4:07:09 PM

Start : Dec 09, 4:03:51.891 PM

End : Dec 09, 4:07:01.708 PM

Duration : 3 m 9.817 s

Features

Scenarios

Steps

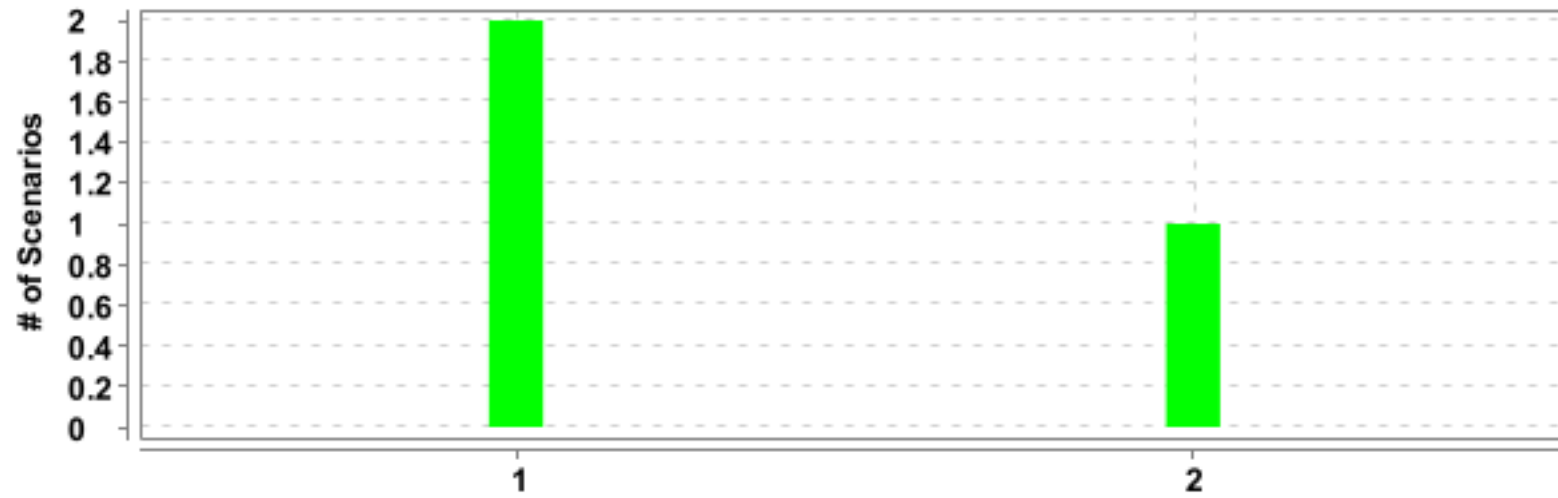
PASSED - 2  
FAILED - 0  
SKIPPED - 0

PASSED - 3  
FAILED - 0  
SKIPPED - 0

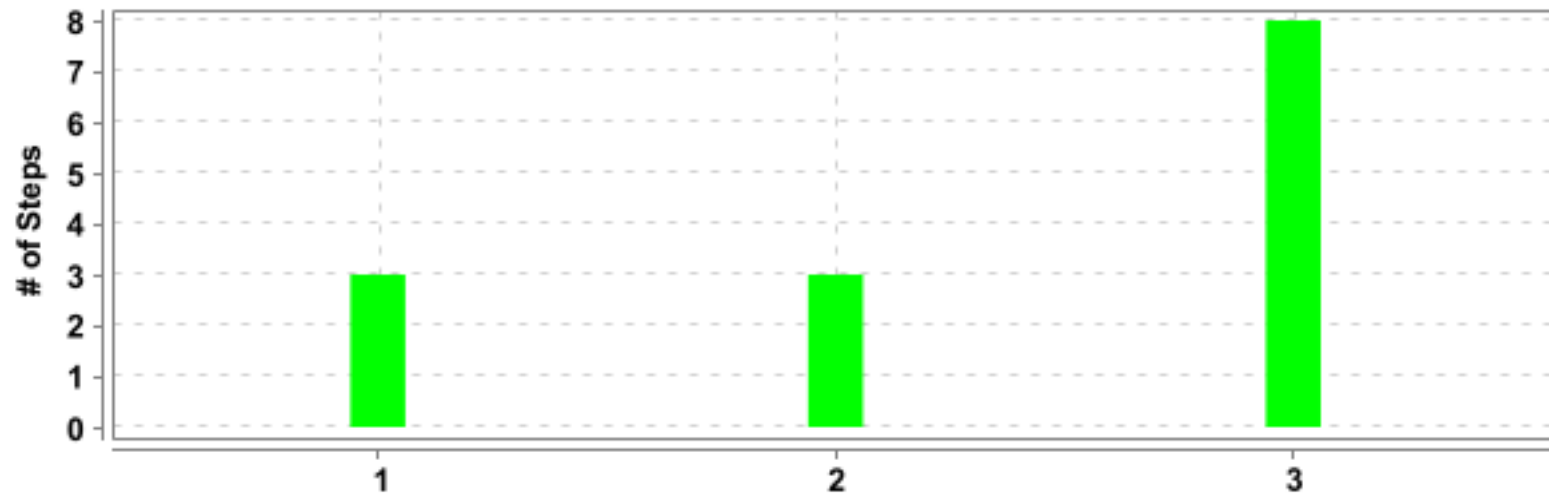
PASSED - 14  
FAILED - 0  
SKIPPED - 0



Feature		Scenario				Step			
Name	Duration	T	P	F	S	T	P	F	S
<u>Add to cart</u>	2 m 26.094 s	2	2	0	0	6	6	0	0
<u>Pace an order</u>	3 m 9.759 s	1	1	0	0	8	8	0	0





#	Feature Name	T	P	F	S	Duration
1	<u>Add to cart</u>	2	2	0	0	2 m 26.094 s
2	<u>Pace an order</u>	1	1	0	0	3 m 9.759 s

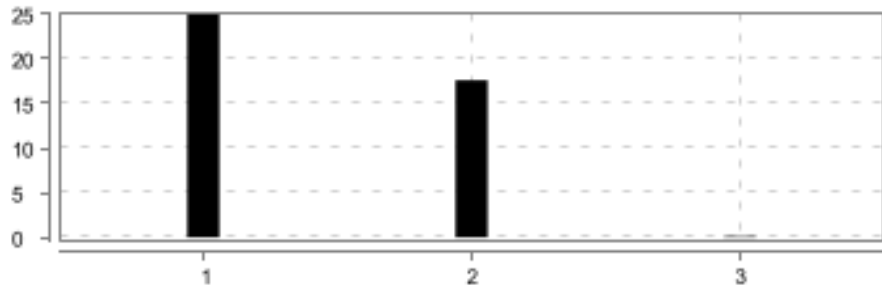



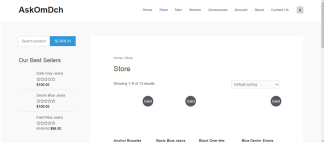
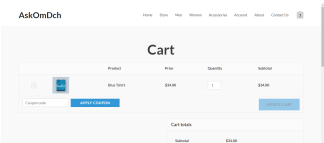
#	Feature Name	Scenario Name	T	P	F	S	Duration
1	<u>Add to cart</u>	<u>Add one quantity from store examples</u>	3	3	0	0	2 m 26.051 s
2		<u>Add one quantity from store examples</u>	3	3	0	0	2 m 25.932 s
3	<u>Pace an order</u>	<u>using default payment option</u>	8	8	0	0	3 m 9.758 s

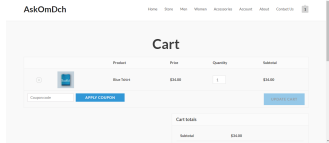
## Add to cart

<b>PASSED</b>	<b>DURATION - 2 m 26.094 s</b>	Scenarios Total - 2 Pass - 2 Fail - 0 Skip - 0		Steps Total - 6 Pass - 6 Fail - 0 Skip - 0	
/ 4:03:51.891 PM // 4:06:17.985 PM /					

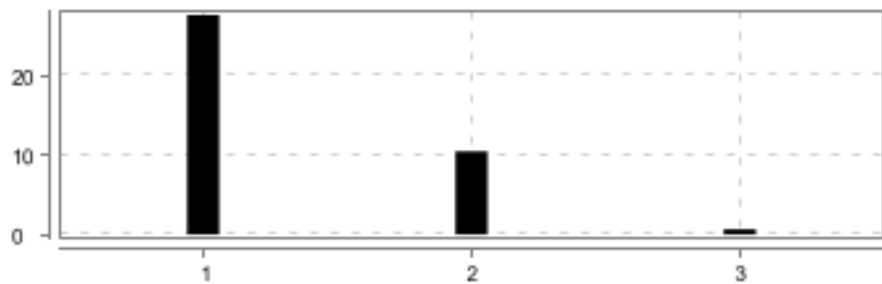

## Add one quantity from store examples

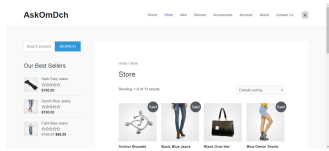
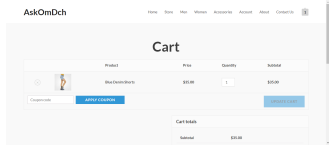
<div>PASSED</div>	<div>DURATION - 2 m 26.051 s</div>	<div></div>	<div>Steps</div> <div>Total - 3</div> <div>Pass - 3</div> <div>Fail - 0</div> <div>Skip - 0</div>	<div></div>
<div>/ 4:03:51.934 PM // 4:06:17.985 PM /</div>				
<div>Add to cart</div>				

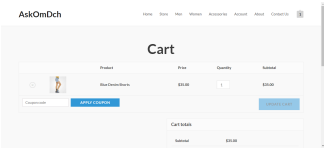
#	Step / Hook Details	Status	Duration
1	Given I am on store page	PASSED	24.960 s
	AFTER_STEP - awesomeCucumber.hooks.MyHook.addScreenshot(io.cucumber.java.Scenario)	PASSED	6.312 s
	Add one quantity from store examples		
			
2	When I add a "Blue Tshirt" to the cart	PASSED	17.578 s
	AFTER_STEP - awesomeCucumber.hooks.MyHook.addScreenshot(io.cucumber.java.Scenario)	PASSED	0.175 s
	Add one quantity from store examples		
			

#	Step / Hook Details	Status	Duration
3	Then I should see 1 "Blue Tshirt" in the cart	PASSED	0.106 s
	AFTER_STEP - awesomeCucumber.hooks.MyHook.addScreenshot(io.cucumber.java.Scenario)	PASSED	1.157 s
	Add one quantity from store examples		
			



### Add one quantity from store examples

PASSED	DURATION - 2 m 25.932 s		<div>Steps</div> <div>Total - 3</div> <div>Pass - 3</div> <div>Fail - 0</div> <div>Skip - 0</div>	
/ 4:03:51.941 PM // 4:06:17.873 PM /				
Add to cart				

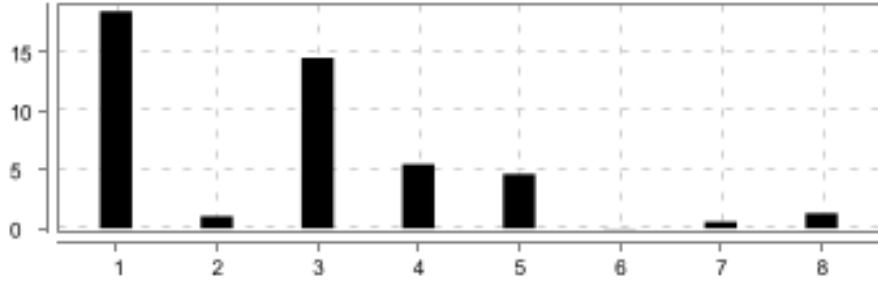

#	Step / Hook Details	Status	Duration
1	Given I am on store page	PASSED	27.618 s
	AFTER_STEP - awesomeCucumber.hooks.MyHook.addScreenshot(io.cucumber.java.Scenario)	PASSED	8.891 s
	Add one quantity from store examples		
			
2	When I add a "Blue Denim Shorts" to the cart	PASSED	10.484 s
	AFTER_STEP - awesomeCucumber.hooks.MyHook.addScreenshot(io.cucumber.java.Scenario)	PASSED	0.494 s
	Add one quantity from store examples		
			

#	Step / Hook Details	Status	Duration
3	Then I should see 1 "Blue Denim Shorts" in the cart	PASSED	0.651 s
	AFTER_STEP - awesomeCucumber.hooks.MyHook.addScreenshot(io.cucumber.java.Scenario)	PASSED	0.255 s
	Add one quantity from store examples		
			

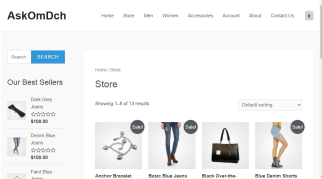
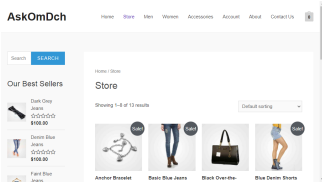
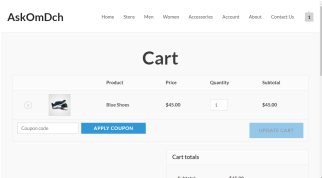
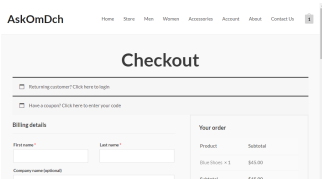
## Pace an order

PASSED	DURATION - 3 m 9.759 s	Scenarios Total - 1 Pass - 1 Fail - 0 Skip - 0		Steps Total - 8 Pass - 8 Fail - 0 Skip - 0	
/ 4:03:51.949 PM // 4:07:01.708 PM /					

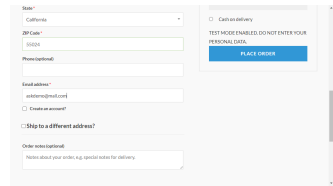
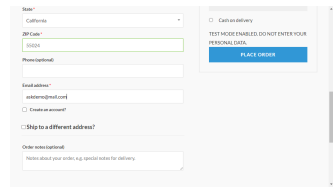
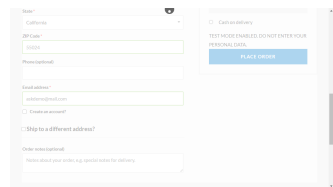
## using default payment option

PASSED	DURATION - 3 m 9.758 s		Steps Total - 8 Pass - 8 Fail - 0 Skip - 0	
/ 4:03:51.950 PM // 4:07:01.708 PM /				
Pace an order				

#	Step / Hook Details	Status	Duration
1	Given I'm a guest customer	PASSED	18.467 s
	AFTER_STEP - awesomeCucumber.hooks.MyHook.addScreenshot(io.cucumber.java.Scenario)	PASSED	12.811 s
	using default payment option		

#	Step / Hook Details	Status	Duration																
	<div></div>																		
2	And My billing details are	PASSED	1.032 s																
	<table><tr><td>firstname</td><td>lastname</td><td>country</td><td>address_line1</td><td>city</td><td>state</td><td>zip</td><td>email</td></tr><tr><td>demo</td><td>user</td><td>US</td><td>street</td><td>plan</td><td>Test</td><td>55024</td><td>askdemo@mail.com</td></tr></table>	firstname	lastname	country	address_line1	city	state	zip	email	demo	user	US	street	plan	Test	55024	askdemo@mail.com		
firstname	lastname	country	address_line1	city	state	zip	email												
demo	user	US	street	plan	Test	55024	askdemo@mail.com												
	AFTER_STEP - awesomeCucumber.hooks.MyHook.addScreenshot(io.cucumber.java.Scenario) using default payment option	PASSED	0.136 s																
	<div></div>																		
3	And I have a product in the cart	PASSED	14.524 s																
	AFTER_STEP - awesomeCucumber.hooks.MyHook.addScreenshot(io.cucumber.java.Scenario) using default payment option	PASSED	0.510 s																
	<div></div>																		
4	And I'm on checkout page	PASSED	5.469 s																
	AFTER_STEP - awesomeCucumber.hooks.MyHook.addScreenshot(io.cucumber.java.Scenario) using default payment option	PASSED	0.310 s																
	<div></div>																		
5	When I provide billing details	PASSED	4.635 s																



#	Step / Hook Details	Status	Duration
	AFTER_STEP - awesomeCucumber.hooks.MyHook.addScreenshot(io.cucumber.java.Scenario)	PASSED	2.190 s
	using default payment option		
			
6	And I verify the added product	PASSED	0.034 s
	AFTER_STEP - awesomeCucumber.hooks.MyHook.addScreenshot(io.cucumber.java.Scenario)	PASSED	0.166 s
	using default payment option		
			
7	And I place an order	PASSED	0.558 s
	AFTER_STEP - awesomeCucumber.hooks.MyHook.addScreenshot(io.cucumber.java.Scenario)	PASSED	1.274 s
	using default payment option		
			
8	Then The order should be placed successfully	PASSED	1.283 s
	AFTER_STEP - awesomeCucumber.hooks.MyHook.addScreenshot(io.cucumber.java.Scenario)	PASSED	41.892 s
	using default payment option		
	