

BANK LOAN REPORT | SUMMARY



- SUMMARY
- OVERVIEW
- Details

STATE

All

GRADE

All

PURPOSE

All

TOTAL LOAN APPLICATION

38.6K

MTD 4.3K

MOM 6.9%

TOTAL FUNDED AMOUNT

\$435.8M

MTD \$54.0M

MOM 13.0%

TOTAL AMOUNT RECEIVED

\$473.1M

MTD 58.1M

MOM 15.8%

AVG INTEREST RATE

12.0%

MTD 12.4%

MOM 3.5%

AVG DTI

13.3%

MTD 13.7%

MOM 2.7%

GOOD LOAN

5K (13.82%)

86.2%

33K (86.18%)

Good loan application
\$33.2K

Good loan Funded Amount
\$370.2M

Good loan Received amount
\$435.8M

BAD LOAN

5K (13.82%)

13.8%

33K (86.18%)

bad loan application
\$5.3K

bad loan funded amount
\$65.5M

bad loan received amount
\$37.3M

LOAN STATUS

Loan status	Total Loan Applications	Total Funded Amount	Total Amount Received	Mtd Funded Amount	Mtd Amount Received	Mtd Avg Int Rate	Mtd Avg Dti
Charged Off	5333	\$6,55,32,225	\$3,72,84,763	\$87,32,775	5324211	14.25%	14.74%
Current	1098	\$1,88,66,500	\$2,41,99,914	\$39,46,625	4934318	16.07%	15.12%
Fully Paid	32145	\$35,13,58,350	\$41,15,86,256	\$4,13,02,025	47815851	11.77%	13.37%
GRAND TOTAL	38576	\$43,57,57,075	\$47,30,70,933	\$5,39,81,425	58074380	12.36%	13.67%

BANK LOAN REPORT | OVERVIEW



SUMMARY

OVERVIEW

Details

SELECT MEASURE

Total Funded Amount

STATE

All

GRADE

All

GOOD V BAD LOAN

All

TOTAL LOAN APPLICATION

38.6K

MTD

4.3K

MOM

6.9%

TOTAL FUNDED AMOUNT

\$435.8M

MTD

\$54.0M

MOM

13.0%

TOTAL AMOUNT RECEIVED

\$473.1M

MTD

58.1M

MOM

15.8%

AVG INTEREST RATE

12.0%

MTD

12.4%

MOM

3.5%

AVG DTI

13.3%

MTD

13.7%

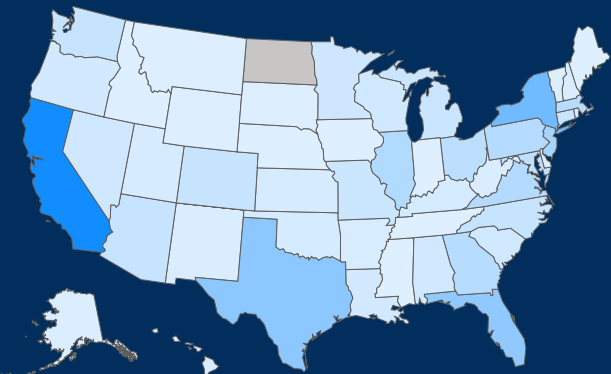
MOM

2.7%

Total Funded Amount by month

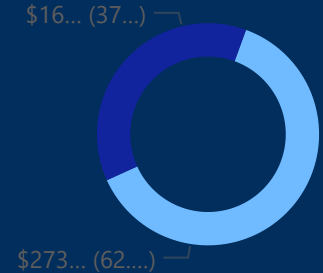


Total Funded Amount by State

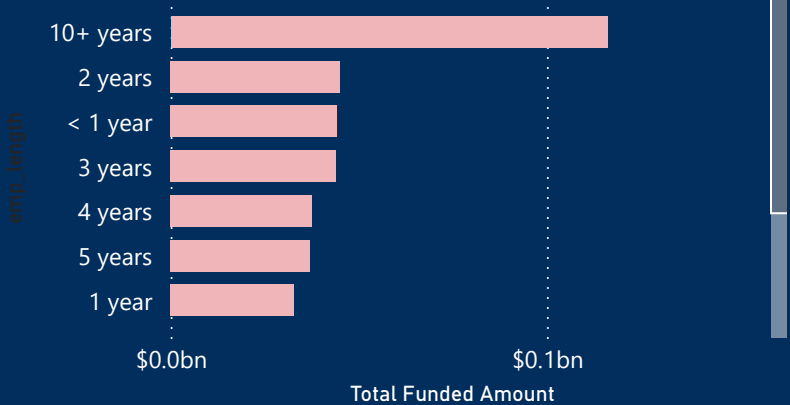


Total Funded Amount by Term

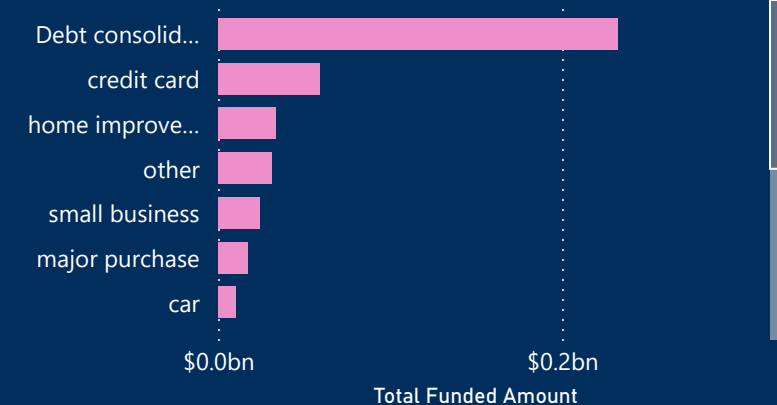
Term 36 months 60 months




Total Funded Amount by emp_length



Total Funded Amount by Purpose



Total Funded Amount by Home Ownership



BANK LOAN REPORT | DETAILS



SUMMARY

OVERVIEW

Details

STATE

All

GRADE

All

GOOD V BAD LOAN

All

TOTAL LOAN APPLICATION

1

MTD
(Blank)

MOM
(Blank)

TOTAL FUNDED AMOUNT

\$25.0K

MTD
(Blank)

MOM
(Blank)

TOTAL AMOUNT RECEIVED

\$7.7K

MTD
(Blank)

MOM
(Blank)

AVG INTEREST RATE

13.8%

MTD
(Blank)

MOM
(Blank)

AVG DTI

19.8%

MTD
(Blank)

MOM
(Blank)

Id	purpose	Home ownership	Issue date	Funded Amount	Int Rate	Installment	Amount Received	Grade	Sub Grade
1068350	car	MORTGAGE	01 January 2021	\$3,500	0.06	106.53	\$3,835	A	A1
1072053	car	RENT	01 January 2021	\$3,000	0.19	109.43	\$3,939	E	E1
1069243	car	RENT	05 January 2021	\$12,000	0.16	421.65	\$3,522	C	C5
178977	small business	MORTGAGE	08 January 2021	\$25,000	0.10	802.47	\$7,222	B	B4
190846	home improvement	RENT	08 January 2021	\$25,000	0.14	851.41	\$7,662	E	E2
191730	Debt consolidation	RENT	08 January 2021	\$20,000	0.14	687.25	\$24,741	E	E4
192299	other	RENT	08 January 2021	\$16,000	0.13	537.57	\$19,362	D	D4
192311	Debt consolidation	RENT	08 January 2021	\$10,000	0.10	320.99	\$10,995	B	B4
192616	Debt consolidation	MORTGAGE	08 January 2021	\$12,000	0.10	386.99	\$13,865	B	B5
193452	small business	RENT	08 January 2021	\$10,000	0.08	315.12	\$11,344	A	A5
193586	major purchase	RENT	08 January 2021	\$9,000	0.11	292.91	\$10,545	C	C2
193630	Debt consolidation	RENT	08 January 2021	\$4,000	0.08	125.48	\$4,443	A	A4
194565	Debt consolidation	RENT	08 January 2021	\$12,000	0.09	383.45	\$13,801	B	B3
194762	Debt consolidation	RENT	08 January 2021	\$15,450	0.13	523.78	\$17,924	E	E1
195618	other	MORTGAGE	08 January 2021	\$6,000	0.12	199.78	\$7,104	D	D2
195655	Debt consolidation	OWN	08 January 2021	\$18,000	0.09	575.17	\$20,706	B	B3
196027	Debt consolidation	RENT	08 January 2021	\$3,000	0.09	95.42	\$3,433	B	B2
196148	Debt consolidation	RENT	08 January 2021	\$15,000	0.09	477.07	\$17,164	B	B2