

yearOfJoining

- ☐ 2010
- ☐ 2011
- ☐ 2012
- ☐ 2013
- ☐ 2014
- ☐ 2015
- ☐ 2016
- ☐ 2017
- ☐ 2018
- ☐ 2019
- ☐ 2020
- ☐ 2021
- ☐ 2022

Department, Status...

- ☒ Finance
- ☒ HR
- ☒ IT
- ☒ Marketing
- ☒ Operations
- ☒ R&D
- ☒ Sales

Employee Attrition

1M

Total Emp

3.00

Avg Rating

5.01

Avg Exp

209K

Total Resign Emp

896.89K

Avg Salary

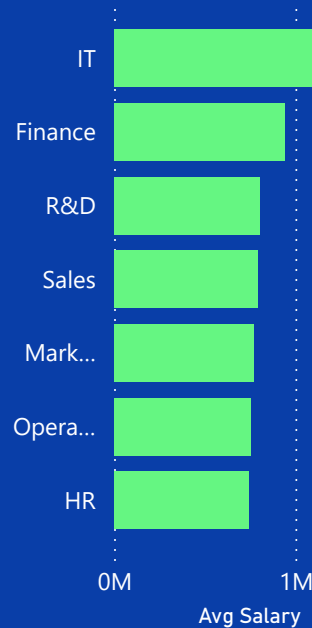
734K

Total Active Emp

29.96%

Attrition Rate

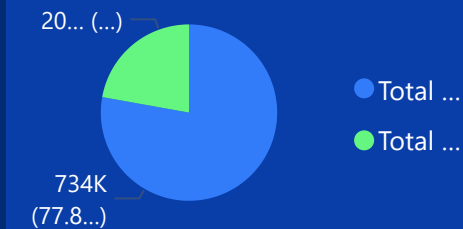
Avg Salary by Department



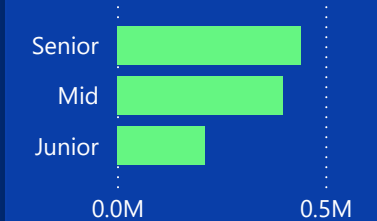
Total Emp by Department



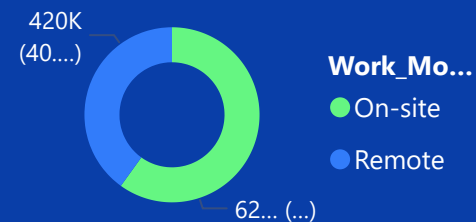
Total Active Emp and Total Resign Emp



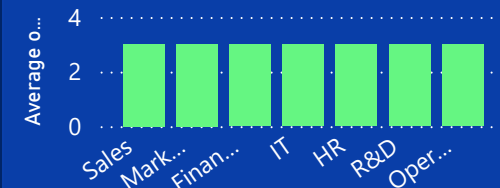
Count of Department by SortExpLevel



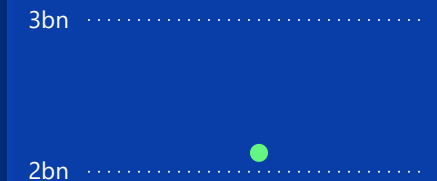
WorkModeDist by Work_Mode



Average of Performance_Rating by Department



Sum of yearOfJoining



Year Of Joining

- ☐ 2010
- ☐ 2011
- ☐ 2012
- ☐ 2013
- ☐ 2014
- ☐ 2015
- ☐ 2016
- ☐ 2017
- ☐ 2018
- ☐ 2019
- ☐ 2020
- ☐ 2021
- ☐ 2022

Department

- ☒ Finance
- ☒ HR
- ☒ IT
- ☒ Marketing
- ☒ Operations
- ☒ R&D
- ☒ Sales

Employee Attrition

940bn

Total_Salary

1M

Total_Emp

734K

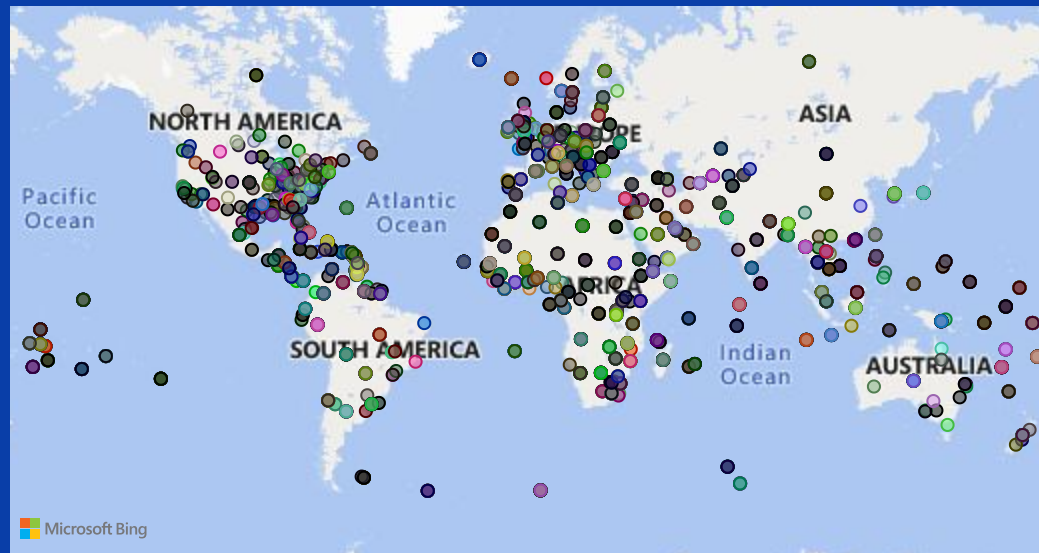
Active_Head_Count

209K

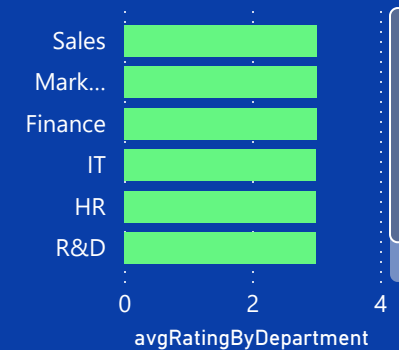
Resigned_Head_Count

Location and Employee_ID

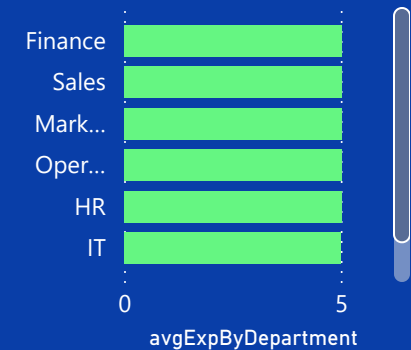
Employee_ID EMP0000... EMP0000... EMP0000... EMP0000... EMP0000...



Avg Rating By Department



Avg Exp By Department



Avg Salary By Department

