

blinkit

India's Last Minute App

Outlet Location

All

Outlet Size

All

Item Type

All

Total Sales

1.20M



Average Sales

140.99



No of Items

9K



Average rating

3.92



Total Sales

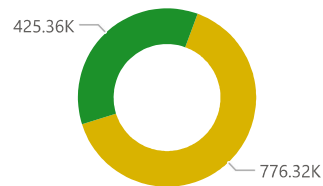
Average Sales

No of Items

Average rating

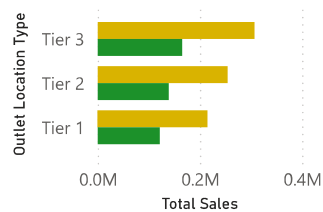
FAT CONTENT

Low Fat Regular



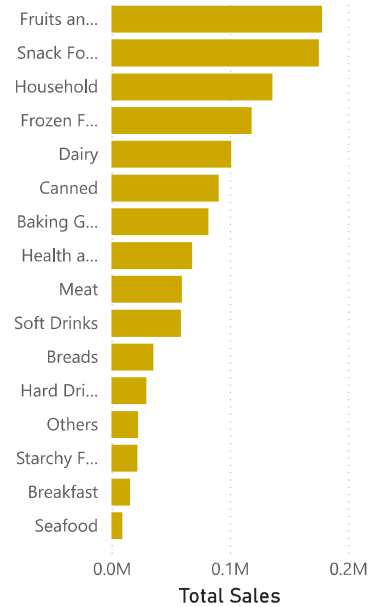
FAT BY OUTLET

Low Fat Regular

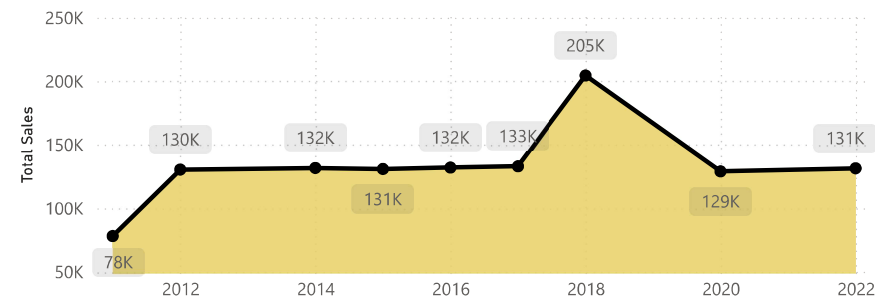


ITEM TYPE

Item Type

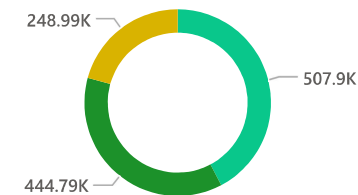


OUTLET ESTABLISHMENT

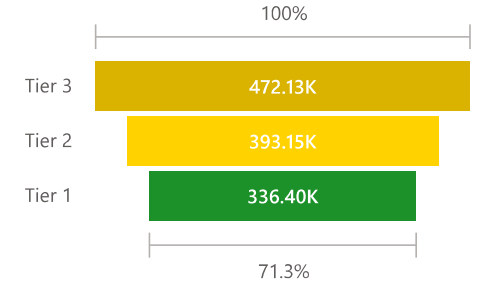


SALES BY OUTLET SIZE

Medium Small High



SALES BY OUTLET LOCATION



Outlet Type	Total Sales	No of Items	Average Sales	Average rating	Sum of Item Vis
Grocery Store	1,51,939.15	1083	140.29	3.93	113.57
Supermarket Type1	7,87,549.89	5577	141.21	3.92	338.65
Supermarket Type2	1,31,477.78	928	141.68	3.93	56.62
Supermarket Type3	1,30,714.67	935	139.80	3.91	54.80