



SCHOOLS
DASHBOARD

4

Count of School level

3

Count of School sector

198

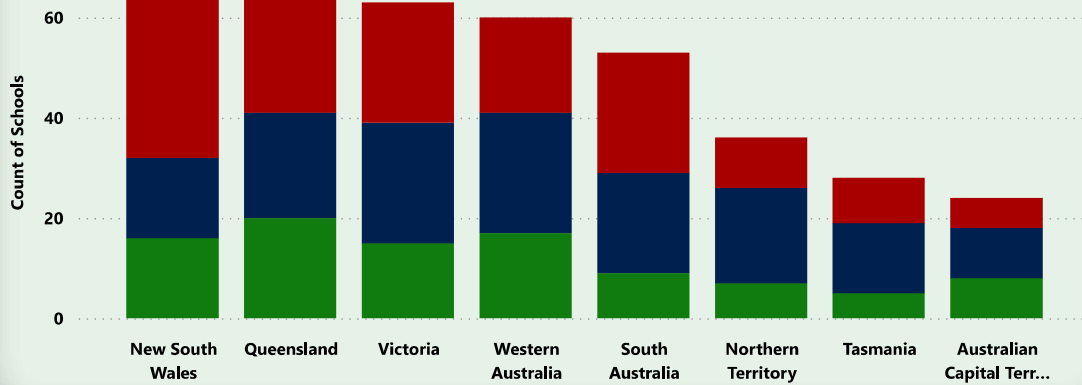
Count of Schools

8

Count of State/territory

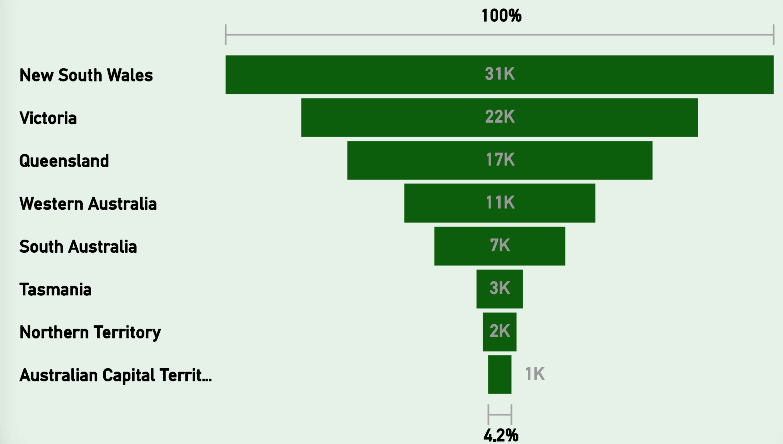
STATE/TERRITORY WISE COUNT OF SCHOOLS

School sector ● Catholic ● Government ● Independent

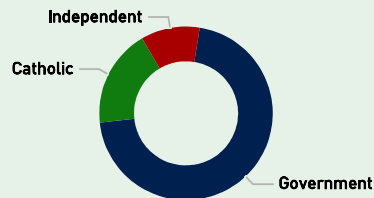


School level	Catholic	Government	Independent	Total
Combined	1461	5005	6670	13136
Primary	12332	48185	2287	62804
Secondary	3124	10319	593	14036
Special	330	3308	766	4404
Total	17247	66817	10316	94380

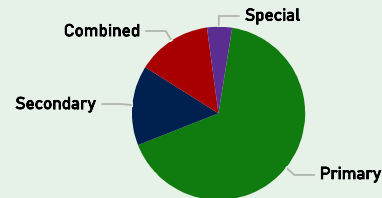
STATE/TERRITORY WISE SUM OF SCHOOLS



SECTOR WISE SUM OF SCHOOLS



SCHOOL LEVEL WISE SUM OF SCHOOLS





STAFF
DASHBOARD

5

Count of Function

2

Count of School ...

3

Count of Sector

2

Count of Sex

8

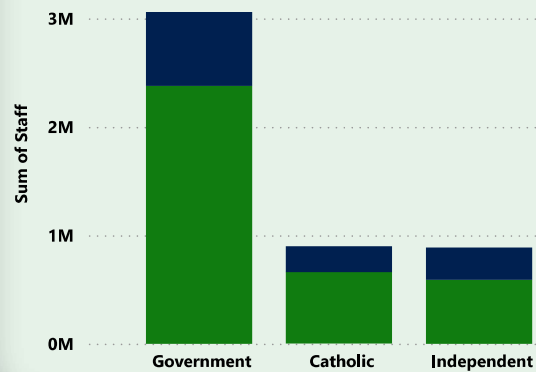
Count of State/T...

3476

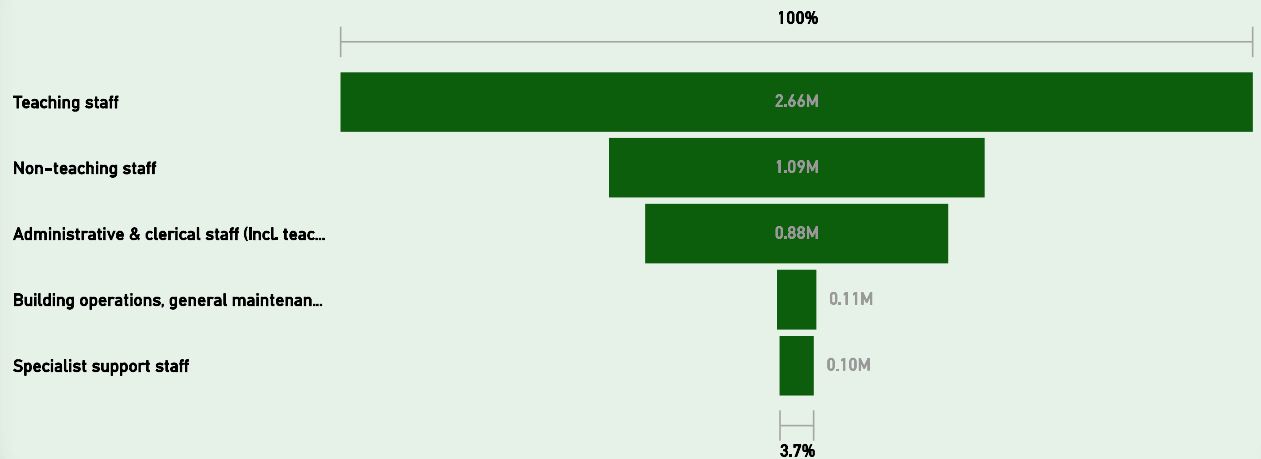
Count of Staff

SECTOR WISE COUNT OF SEX

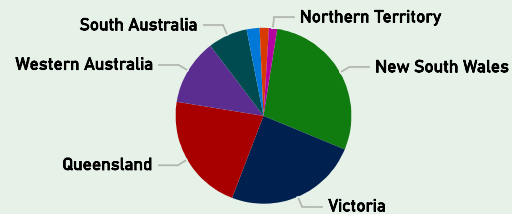
Sex ● Female ● Male



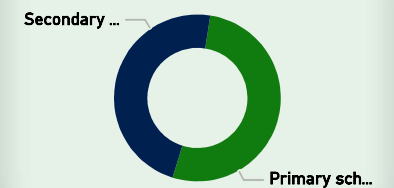
STATE/TERRITORY WISE SUM OF SCHOOLS



SCHOOL LEVEL WISE SUM OF SCHOOLS



SCHOOLS LEVEL WISE SUM OF STAFF





STUDENT
DASHBOARD

3

Count of Full-tim...

2

Count of Indigen...

2

Count of School ...

3

Count of School ...

2

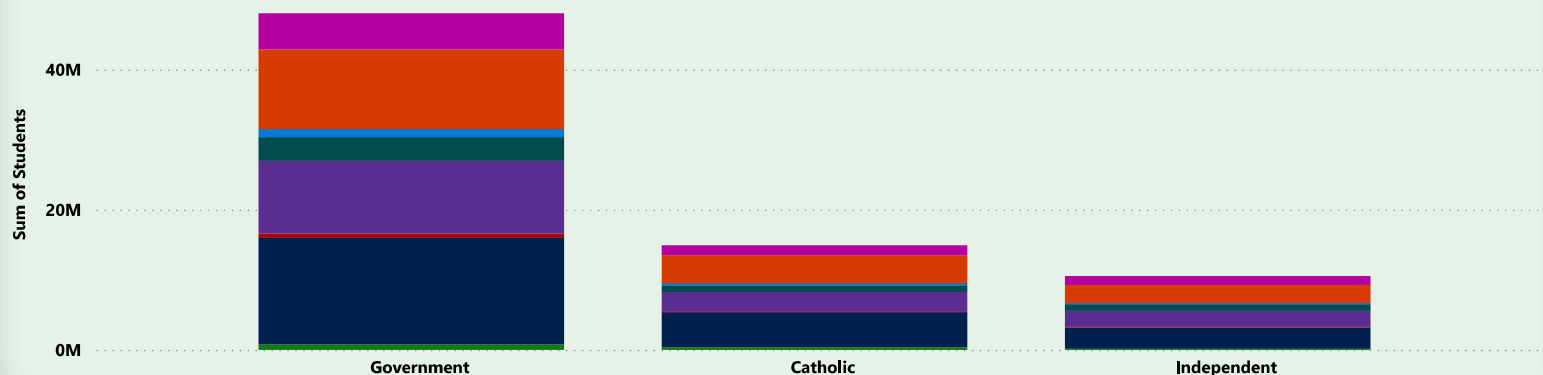
Count of Sex

8

Count of State/t...

SECTOR WISE SUM OF STUDENTS

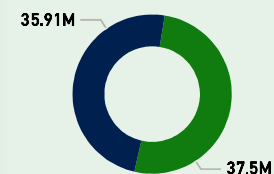
State/territory ● Australian Capital Territory ● New South Wales ● Northern Territory ● Queensland ● South Australia ● Tasmania ● Victoria ● Western Australia



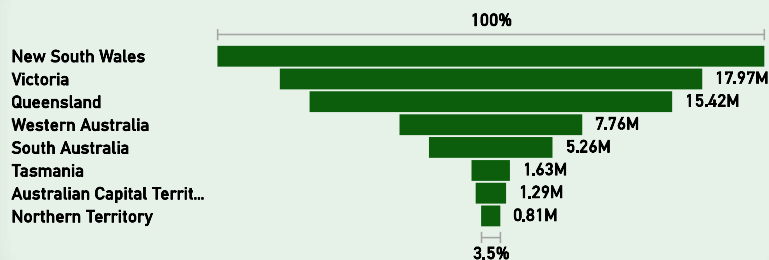
73.41M

Sum of Students

SECTOR WISE SUM OF SCHOOLS



STATE/TERRITORY WISE SUM OF SCHOOLS



Full-time/part-time status	Female	Male	Total
Full-time equivalent	1,79,25,094.30	1,87,20,978.90	3,66,46,073.20
Full-time students	1,78,80,253.00	1,86,78,438.00	3,65,58,691.00
Part-time students	1,02,806.00	97,855.00	2,00,661.00
Total	3,59,08,153.30	3,74,97,271.90	7,34,05,425.20