

Installing the Pickse App

Contents

1. If you use Chrome

2. If you use Safari

3. If you use FireFox, Internet Explorer or a different browser

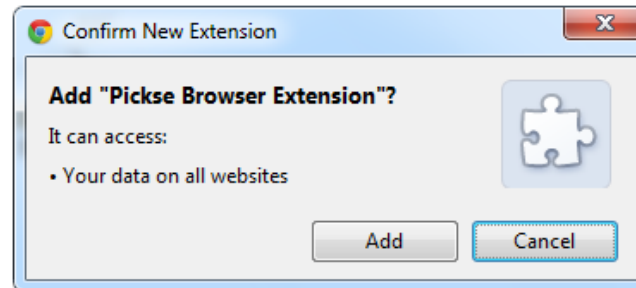
1. If you use Chrome

Step 1

Click here:

<http://sgbrowserserver.herokuapp.com/ext/chrome>

Step 2



When you see this, click "Add"

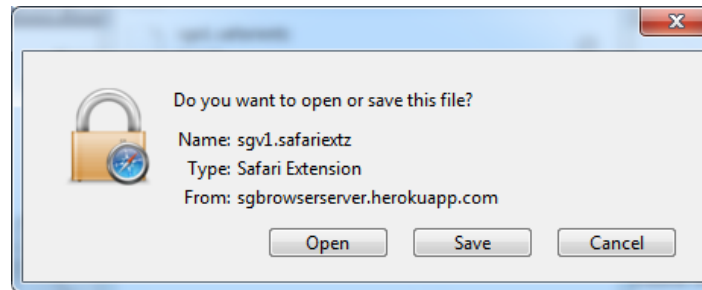
2. If you use Safari

Step 1

Click here:

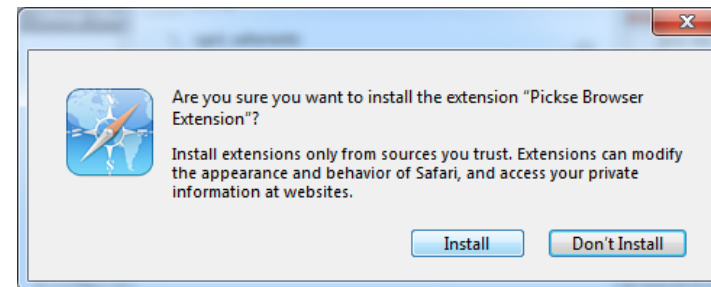
<http://sgbrowserserver.herokuapp.com/ext/safari>

Step 2



When you see this, click "Open"

Step 3



When you see this, click "Install"

3. If you use a different browser

