

# Summary



31-01-2018

31-03-2021

Case\_type

All

Specialty\_Name

All

709K

lastest month wait list

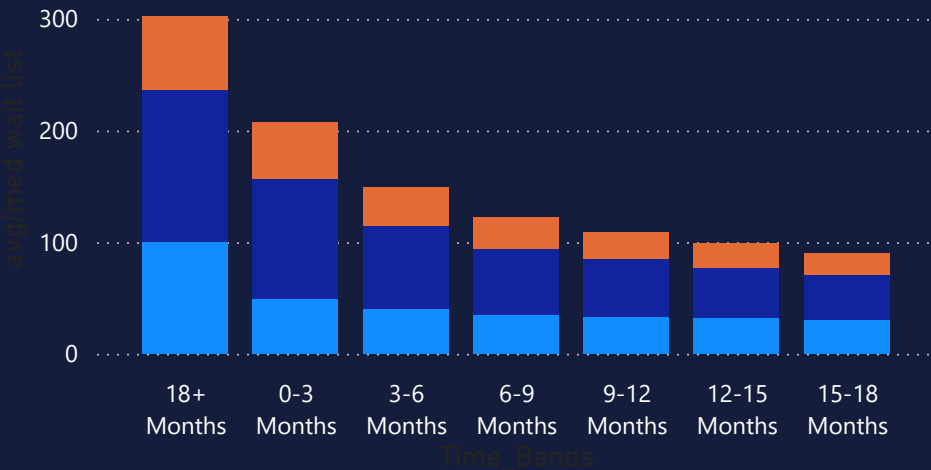
640K

previous month wait list

## key indicator - Patient wait list(Average)

### Time Band vs Age Profile

Age\_Profile ● 0-15 ● 16-64 ● 65+



Average

Median

### Top 5 Specialty

Accident & Emergency

111

Paed Cardiology

102

Paed Orthopaedic

115

Paediatric Dermatology

168

Paediatric ENT

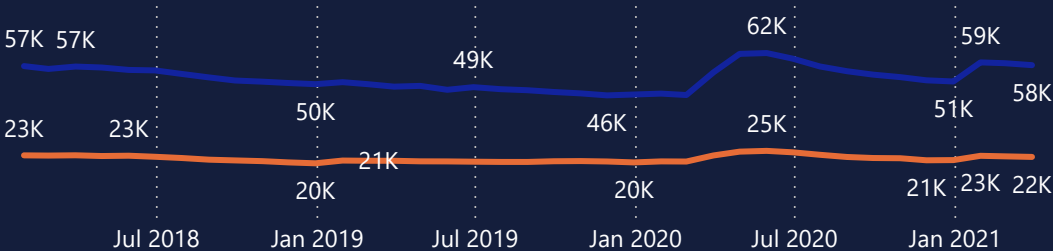
148

### Case Type Split

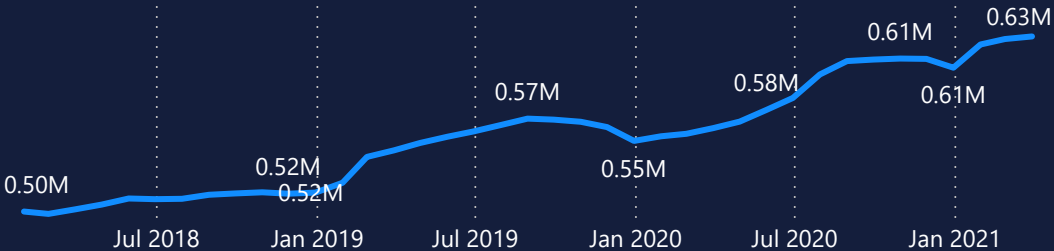


## Monthly Trend Analysis - Day Care / Inpatient, Outpatient

Case\_type ● Day Case ● Inpatient



Case\_type ● Outpatient



# Detail View



## Filter Criteria

31-01-2018

31-03-2021



Case\_type

All

Specialty\_Name

All

Age\_Profile

All

Time\_Bands

All

## Detail View

| Archive_Date                                       | Day Case      | Inpatient     | Outpatient      | Total           |
|--|---------------|---------------|-----------------|-----------------|
| <input type="checkbox"/> 28 February 2018          | 56180         | 22859         | 500800          | 579839          |
| <input type="checkbox"/> Paediatric Radiology      | 1             |               |                 | 1               |
| <input type="checkbox"/> 0-15                      | 1             |               |                 | 1               |
| 0-3 Months   | 1             |               |                 | 1               |
| <input type="checkbox"/> Paed Oncology             | 2             | 1             |                 | 3               |
| <input type="checkbox"/> 0-15                      | 2             | 1             |                 | 3               |
| 3-6 Months   | 1             |               |                 | 1               |
| 0-3 Months   | 1             | 1             |                 | 2               |
| <input type="checkbox"/> Paediatric Neurosurgery   |               |               | 6               | 6               |
| <input type="checkbox"/> 0-15                      |               |               | 6               | 6               |
| 9-12 Months  |               |               | 1               | 1               |
| 6-9 Months   |               |               | 2               | 2               |
| 3-6 Months   |               |               | 3               | 3               |
| <input type="checkbox"/> Small Volume Specialities | 5             | 1             | 4               | 10              |
| <input type="checkbox"/> 65+                       | 3             |               | 1               | 4               |
| 6-9 Months   | 1             |               |                 | 1               |
| 0-3 Months   | 2             |               | 1               | 3               |
| <input type="checkbox"/> 16-64                     | 2             | 1             | 3               | 6               |
| 12-15 Months                                       |               |               | 1               | 1               |
| 9-12 Months  |               | 1             |                 | 1               |
| 0-3 Months   | 2             |               | 2               | 4               |
| <input type="checkbox"/> Palliative Medicine       |               |               | 15              | 15              |
| <input type="checkbox"/> 0-15                      |               |               | 1               | 1               |
| 0-3 Months   |               |               | 1               | 1               |
| <b>Total</b>                                       | <b>205982</b> | <b>845348</b> | <b>21735739</b> | <b>24640969</b> |

Total Wait List  
2,46,40,969

Specialty Group By Total

