

blinkit

India's Last Minute App

\$1.20M

TOTAL SALES



\$141

AVG SALES



3.9

AVG RATING

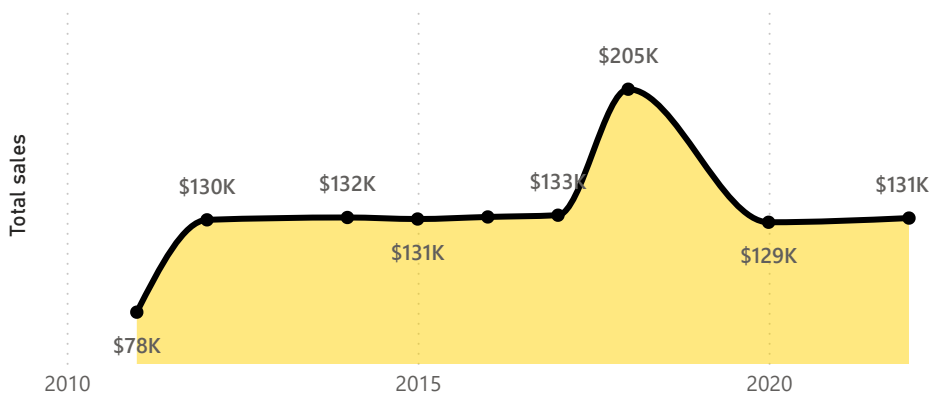


8523

NO OF ITEMS

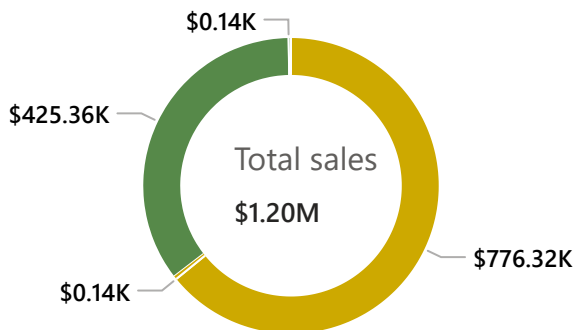


Outlet Establishment Year



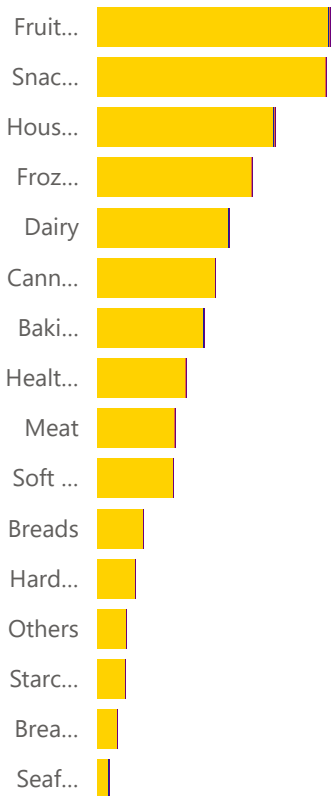
Fat Content

Item Fat Co... Low Fat Regular

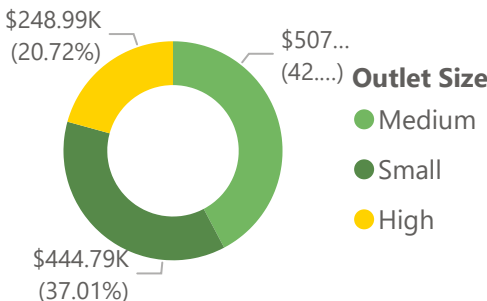


Item Type

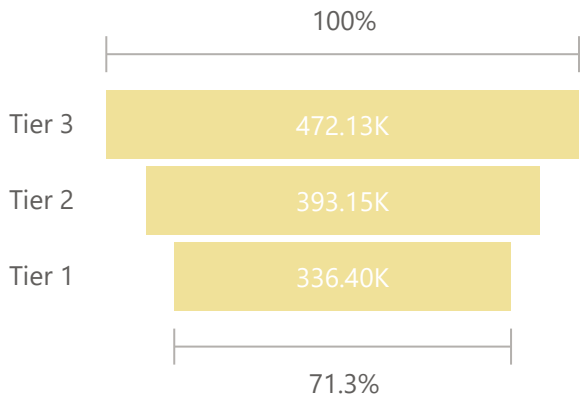
Total sales Avg Sales



Outlet Size

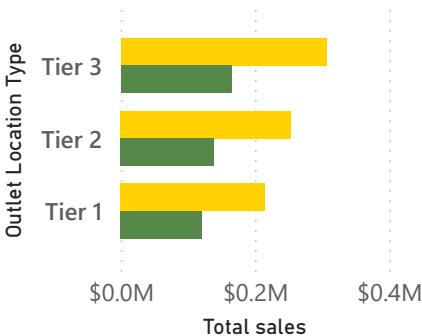


Outlet Location



Fat by Outlet

Item... Low Fat Regular



Outlet Type	Total sales	No of Items	Avg Sales	Avg Rating	Sum of I
Supermarket Type1	\$787,549.89	5577	\$141.2138950690335	3.92	
Grocery Store	\$151,939.15	1083	\$140.2946897506925	3.93	
Supermarket Type3	\$130,714.67	935	\$139.8017910160428	3.91	
Supermarket Type2	\$131,477.78	928	\$141.678638362069	3.93	
Total	\$1,201,681.49	8523	\$140.9927833861317	3.92	