



Sales

\$630.12K

↑ 18.6%

Profit

\$121.28K

↓ -5.3%

Quantity

4.7K

↑ 30.9%

Discount

15.9%

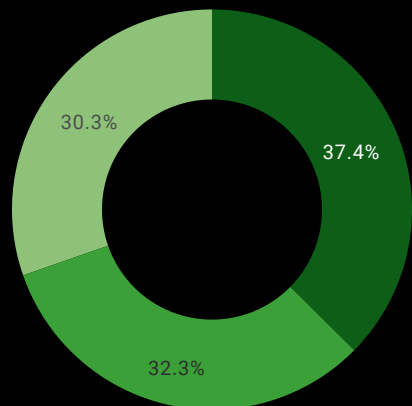
↑ 8.1%

SALES BY

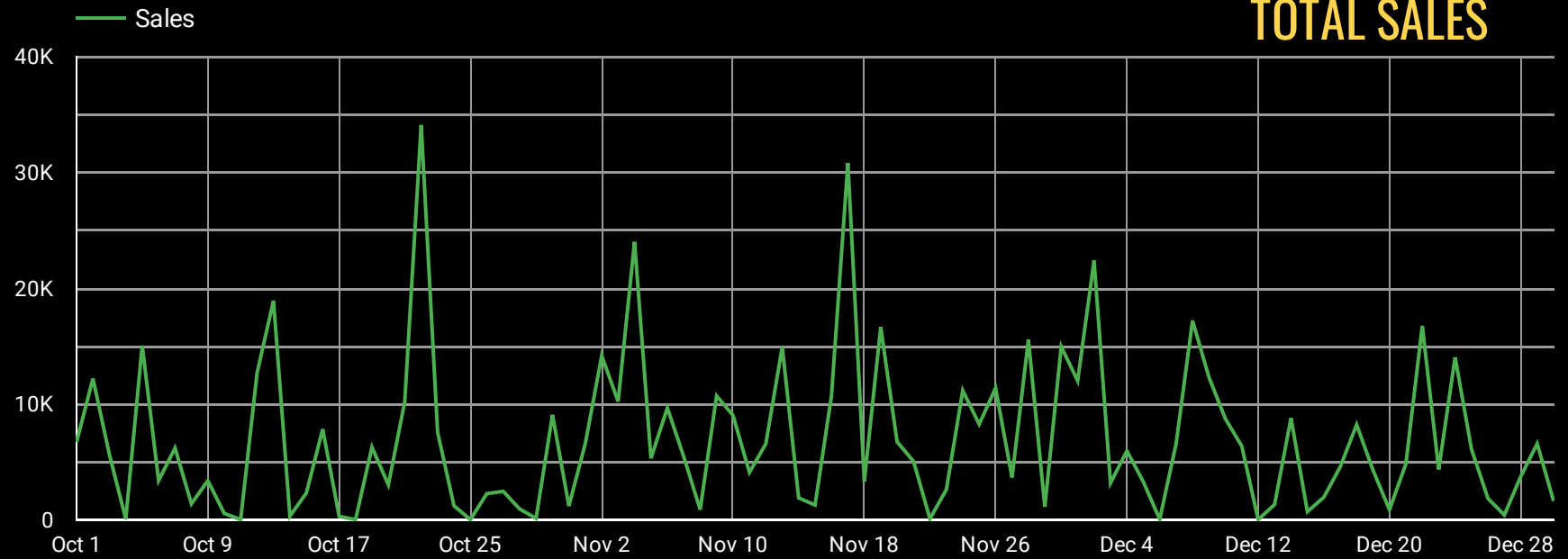
including profit

CATEGORY

Category	Profit
Technology	440,797.21
Office Supplies	419,457.52
Furniture	168,000.4



Technology Furniture Office Suppli...



TOTAL SALES

NEGATIVE

PROFIT

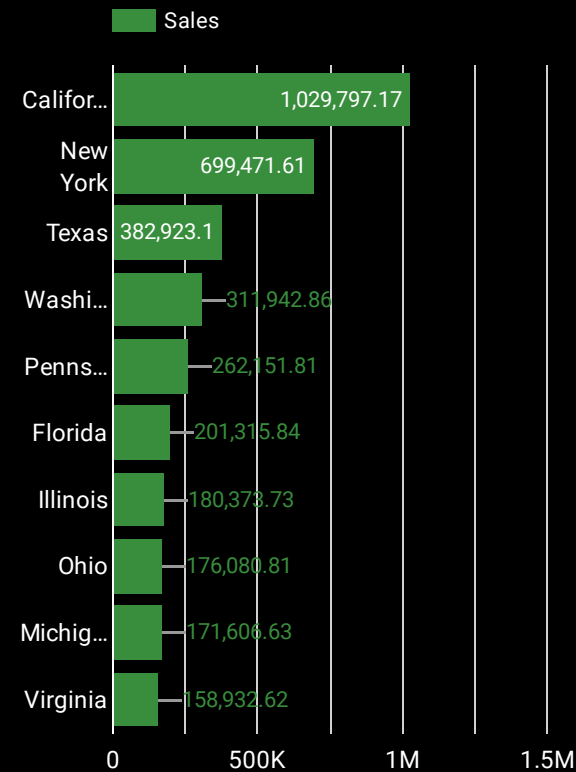
Sub Category

Product Name	Profit...
Canon imageCLASS 2200 Advance...	11.2K
3D Systems Cube Printer, 2nd Gene...	3.4K
Hewlett Packard LaserJet 3310 Co...	2.5K
GBC DocuBind TL300 Electric Bindi...	2.1K
Fellowes Powershred HS-440 4-She...	1.9K
ClearOne CHATAttach 160 - speake...	1.9K
Fellowes PB500 Electric Punch Pla...	1.8K
Polycom CX600 IP Phone VoIP ph...	1.6K
Canon Imageclass D680 Copier / F...	1.6K
Hoover Shoulder Vac Commercial ...	1.6K
Samsung Galaxy S4 Mini	1.4K
Logitech diNovo Edge Keyboard	1.3K

1 - 100 / 873



SALES BY STATE



PROFIT BY SUB CATEGORY

Sub-Ca...	Profit...	% Δ
Copiers	29,720	-2.3% ↓
Phones	15,341	42.7% ↑
Accessori...	11,559	4.1% ↑
Binders	10,886	-61.6% ↓
Paper	10,086	48.3% ↑
Storage	9,370	23.2% ↑
Chairs	9,259	8.4% ↑
Appliances	8,987	16.0% ↑
Furnishin...	5,809	-18.2% ↓
Machines	4,039	1,892.9% ↑
Art	1,583	34.3% ↑
Envelopes	1,492	-19.3% ↓
Tables	1,127	-65.7% ↓

1 - 17 / 17

