




Symmetric Asymmetric Report



Symmetric Proportion



**Symmetric Unified**



**Symmetric Unified Lines**

S.No.	Name	Distance	Symmetry	Percentage
1	Overall face(Reference)	104.857	N/A	N/A
2	Hairline to centre of eyebrows	33.143	smaller	94.823%
3	Centre of eyebrows to bottom of nose	37.143	larger	94.103%
4	Bottom of nose to bottom of chin	34.571	smaller	98.910%
5	Upper cheeks(Reference)	76.286	N/A	N/A
6	Right side to edge of inner eye	15.143	smaller	99.251%
7	Left side to edge of inner eye	10.857	smaller	71.161%
8	Right inner eye	14.286	smaller	93.633%
9	Left inner eye	18.857	larger	80.909%
10	Between eyes	18.286	larger	83.438%