



# ROAD ACCIDENT DASHBOARD

Total Casualties **417883**

Fatal Casualties

**7135**



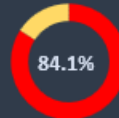
Serious Casualties

**59312**



Slight Casualties

**351436**



Casualties by Cars

**333485**



Total Casualties by  
Vehicle Types



**333485**



**12798**



**33472**



**1032**

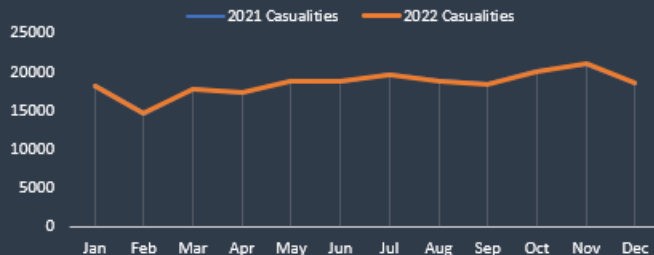


**33672**

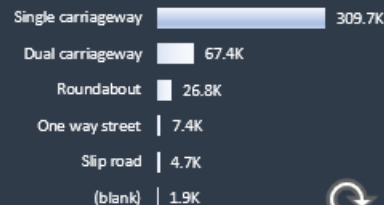


**3424**


Current Year Casualties Vs Previous Year Casualties Monthly



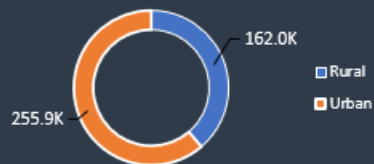
Casualties by Road Type



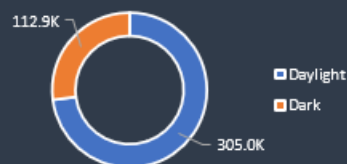
Casualties by Road Surface



Casualties by Location / Area



Casualties by Light Condition



Filter Panel

Accident Date

2021 - 2023 YEARS

2021 2022 2023

Range selector: [Start] [End]

Urban\_or\_Rural\_...

☐ Rural

☐ Urban