

BANK LOAN REPORT | SUMMARY



Total Loan Applications

38.6K

MTD

4.3K

MoM

6.9%

Total Funded Amount

\$435.8M

MTD

\$54.0M

MoM

13.0%

Total Received Amount

\$473.1M

MTD

\$58.1M

MoM

15.8%

AVG Interest Rate

12.0%

MTD

12.4%

MoM

3.5%

AVG DTI

13.3%

MTD

13.7%

MoM

2.7%

Summary

Overview

Details

SELECT MEASURE

TOTAL LOAN APPLI... ▾

Good Vs Bad Loan

All ▾

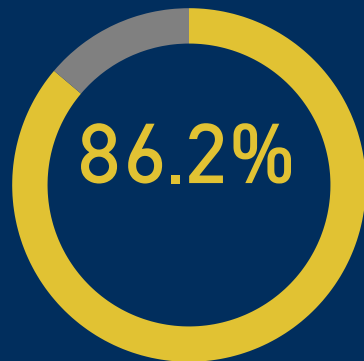
STATE

All ▾

GRADE

All ▾

GOOD LOAN ISSUED



GOOD LOAN APPLICATIONS

33K

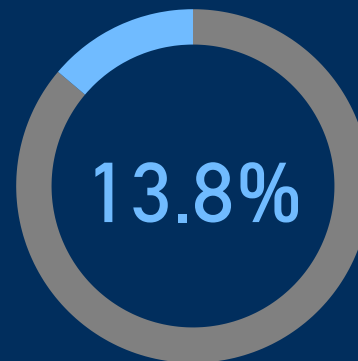
GOOD LOAN FUNDED AMOUNT

\$370M

GOOD LOAN AMOUNT RECEIVED

\$436M

BAD LOAN ISSUED



BAD LOAN APPLICATIONS

5K

BAD LOAN FUNDED AMOUNT

\$66M

BAD LOAN AMOUNT RECEIVED

\$37M

LOAN STATUS

LOAN STATUS	TOTAL LOAN APPLICATIONS	TOTAL FUNDED AMOUNT	TOTAL AMOUNT RECEIVED	MTD FUNDED AMOUNT	MTD AMOUNT RECEIVED	AVG INTEREST RATE	AVG DTI
Charged Off	5333	\$6,55,32,225	\$3,72,84,763	\$87,32,775	\$53,24,211	13.88%	14.00%
Current	1098	\$1,88,66,500	\$2,41,99,914	\$39,46,625	\$49,34,318	15.10%	14.72%
Fully Paid	32145	\$35,13,58,350	\$41,15,86,256	\$4,13,02,025	\$4,78,15,851	11.64%	13.17%
Grand Total	38576	\$43,57,57,075	\$47,30,70,933	\$5,39,81,425	\$5,80,74,380	12.05%	13.33%

BANK LOAN REPORT | OVERVIEW



Summary

Overview

Details

SELECT MEASURE

TOTAL LOAN APPLI... ▾

Good Vs Bad Loan

All ▾

STATE

All ▾

GRADE

All ▾

Total Loan Applications

38.6K

MTD

4.3K

MoM

6.9%

Total Funded Amount

\$435.8M

MTD

\$54.0M

MoM

13.0%

Total Received Amount

\$473.1M

MTD

\$58.1M

MoM

15.8%

AVG Interest Rate

12.0%

MTD

12.4%

MoM

3.5%

AVG DTI

13.3%

MTD

13.7%

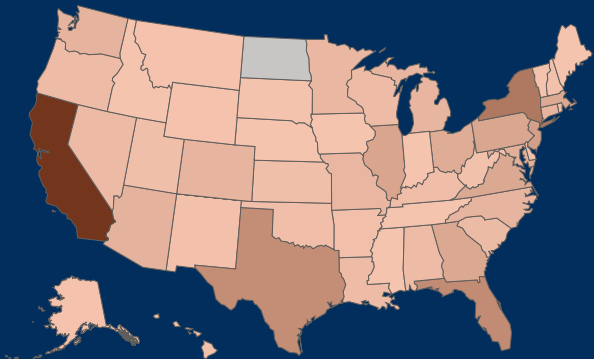
MoM

2.7%

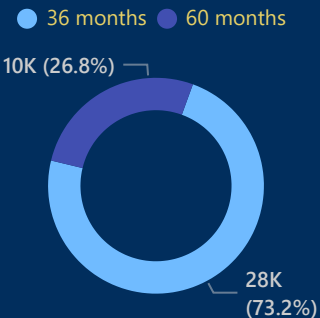
TOTAL LOAN APPLICATIONS by MONTH



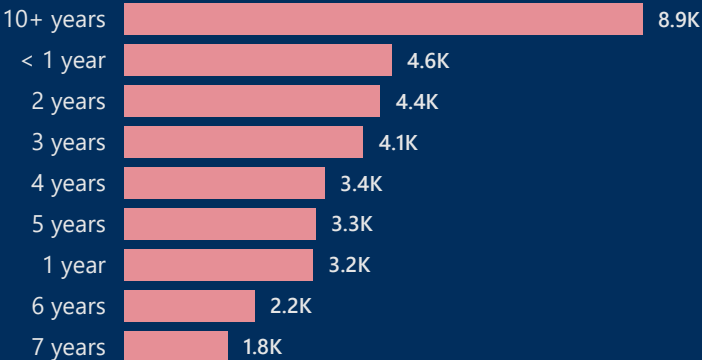
TOTAL LOAN APPLICATIONS by STATE



TOTAL LOAN APPLICATIONS by TERM



TOTAL LOAN APPLICATIONS by Employee Length



TOTAL LOAN APPLICATIONS by PURPOSE



TOTAL LOAN APPLICATIONS by Home Ownership



BANK LOAN REPORT | DETAILS



Total Loan Applications

38.6K

MTD

4.3K

MoM

6.9%

Total Funded Amount

\$435.8M

MTD

\$54.0M

MoM

13.0%

Total Received Amount

\$473.1M

MTD

\$58.1M

MoM

15.8%

AVG Interest Rate

12.0%

MTD

12.4%

MoM

3.5%

AVG DTI

13.3%

MTD

13.7%

MoM

2.7%

Summary

Overview

Details

SELECT MEASURE

TOTAL LOAN APPLI... ▾

Good Vs Bad Loan

All ▾

STATE

All ▾

GRADE

All ▾

ID	Purpose	Home Ownership	Grade	Sub Grade	Issue Date	TOTAL FUNDED AMOUNT	Interest Rate	Installments	TOTAL AMOUNT RECEIVED
59006	credit card	MORTGAGE	C	C5	09 September 2021	\$3,000	0.14	102.92	\$3,7
61390	credit card	MORTGAGE	A	A5	10 February 2021	\$4,000	0.08	125.13	\$4,4
65426	car	MORTGAGE	B	B1	09 August 2021	\$4,000	0.11	131.22	\$2,7
65640	home improvement	MORTGAGE	C	C2	08 May 2021	\$5,000	0.11	87.19	\$3,1
66749	Debt consolidation	MORTGAGE	C	C4	08 December 2021	\$10,625	0.13	360.43	\$12,9
66964	Debt consolidation	MORTGAGE	D	D3	08 June 2021	\$7,500	0.13	253.58	\$9,1
67503	Debt consolidation	MORTGAGE	A	A4	09 October 2021	\$10,000	0.09	316.11	\$11,2
68163	small business	MORTGAGE	A	A3	10 February 2021	\$3,000	0.07	92.82	\$3,3
68817	major purchase	MORTGAGE	C	C1	08 March 2021	\$10,000	0.11	327.53	\$11,7
69001	credit card	MORTGAGE	A	A5	09 September 2021	\$15,000	0.09	476.58	\$17,1
69124	Debt consolidation	MORTGAGE	B	B4	08 March 2021	\$18,000	0.10	584.12	\$21,0
69251	other	MORTGAGE	A	A3	08 May 2021	\$6,000	0.08	188.02	\$6,7
76507	other	MORTGAGE	B	B3	07 July 2021	\$5,000	0.09	150.02	\$5,7