

# Food & Beverage Sales Analysis Dashboard

## ProductCategory

Drink

Food

## Channel

Distributor

Online

Retail

## Quarter

Qtr 1

Qtr 3

Qtr 2

Qtr 4

Total Revenue

17.91M

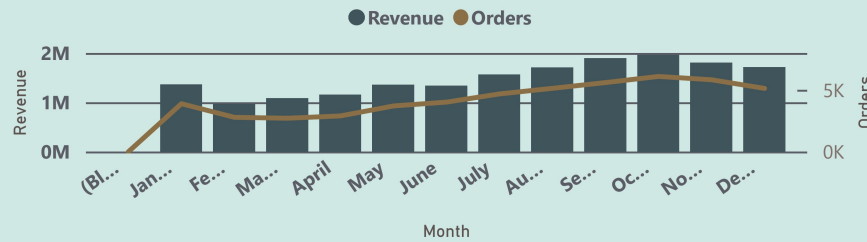
ATP

340.73

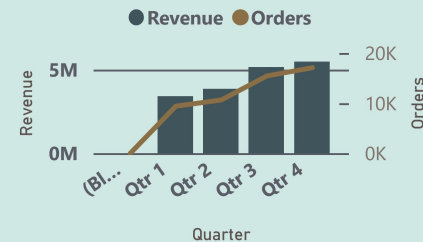
Total Orders

53K

Revenue and Orders by Month

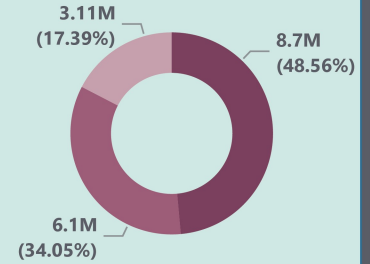


Revenue and Orders by Quarter



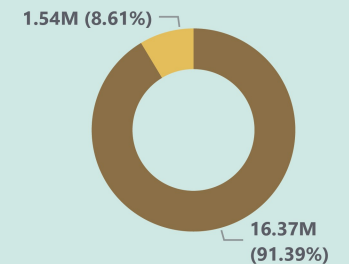
Revenue by Channel

Cha... ● Retail ● Distrib... ● Online



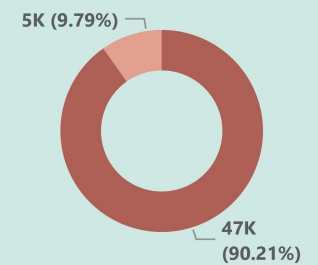
Revenue by ProductCategory

Pro... ● Food ● Drink



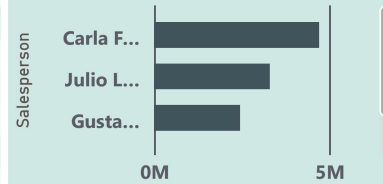
Orders by ProductCategory

Pro... ● Food ● Drink

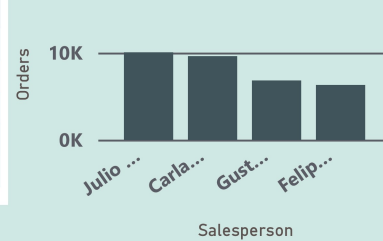


Salesperson	Orders	ATP	Revenue
Carla Ferreira	9570	491.89	4,707,402.55
Isabella Sousa	1772	491.14	870,301.84
Gustavo Gomes	6790	360.40	2,447,136.24
Kaua Araujo	2429	338.17	821,424.61
Julio Lima	10022	329.42	3,301,482.32
Mateus Costa	2767	283.79	785,240.57
Leonardo Cardoso	5901	272.45	1,607,711.70
Felipe Goncalves	6285	266.72	1,676,337.10
Gustavo Barros	2497	265.99	664,172.30
Julieta Gomes	99	263.17	26,053.51
Estevan Souza	1455	240.48	349,897.22
Julia Silva	2973	219.33	652,072.53
Total	52560	340.74	17,909,232.49

Revenue by Salesperson



Orders by Salesperson



Revenue by ProductGroup

