

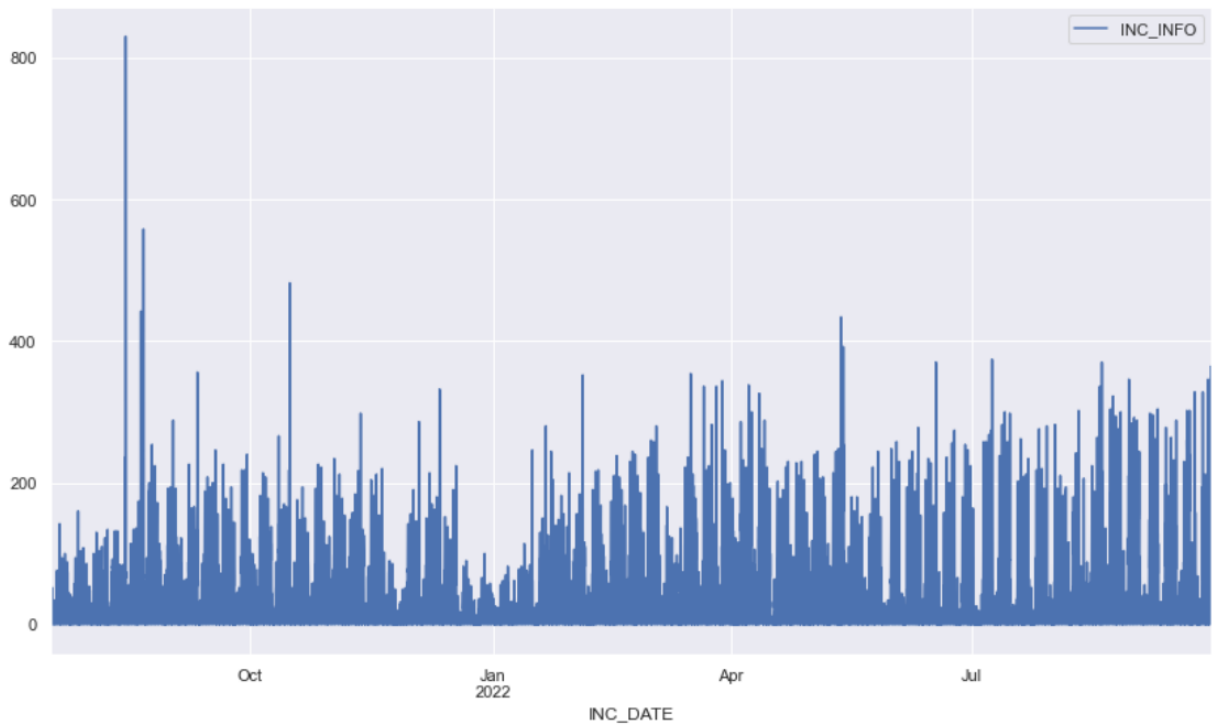
COST PROJECTION (HOUR, MONTH, QUATERLY & ANNUALLY)

Cost Projection - Hour

- INC_INFO as cost
- Summation of all costs for each hour is obtained

INC_INFO	
INC_DATE	
2021-07-17 09:00:00	6.0
2021-07-17 10:00:00	10.0
2021-07-17 11:00:00	0.0
2021-07-17 12:00:00	0.0
2021-07-17 13:00:00	10.0
...	...
2022-09-29 19:00:00	70.0
2022-09-29 20:00:00	36.0
2022-09-29 21:00:00	38.0
2022-09-29 22:00:00	34.0
2022-09-29 23:00:00	4.0

10551 rows × 1 columns

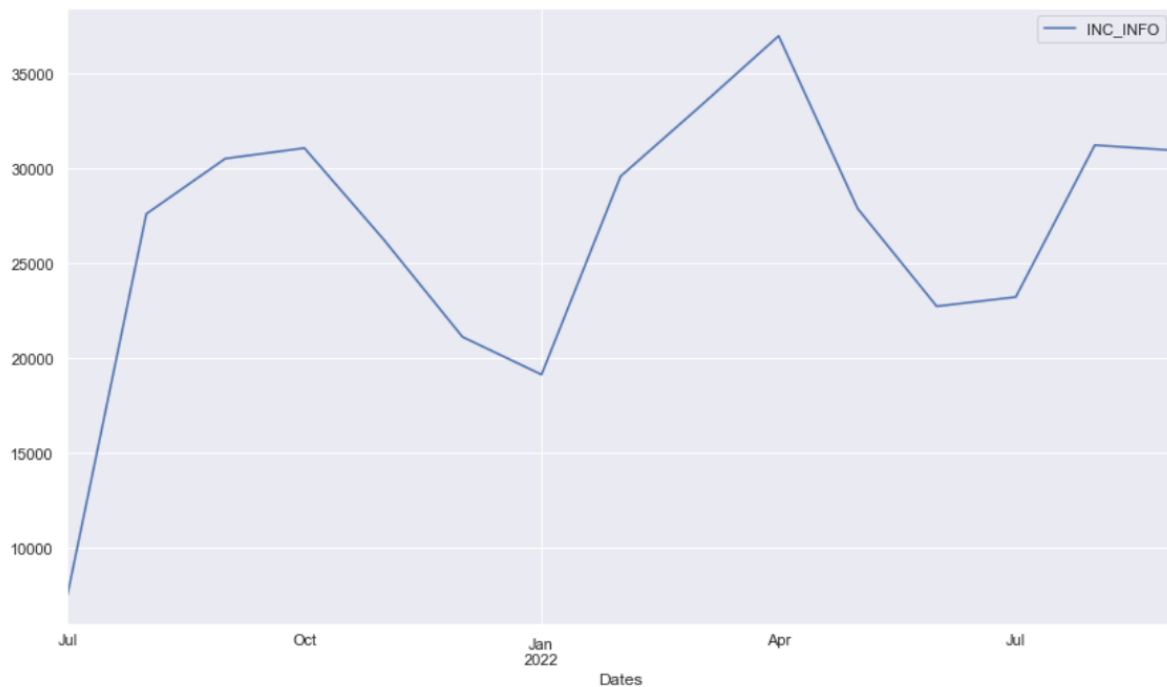


COST PROJECTION (HOUR, MONTH, QUATERLY & ANNUALLY)

Cost Projection - Month

- INC_INFO as cost
- Summation of all costs for each month is obtained

INC_INFO	
INC_DATE	
2021-07-31	7500.0
2021-08-31	27610.0
2021-09-30	30522.0
2021-10-31	31074.0
2021-11-30	26274.0
2021-12-31	21130.0
2022-01-31	19146.0
2022-02-28	29586.0
2022-03-31	33248.0
2022-04-30	36980.0
2022-05-31	27886.0
2022-06-30	22742.0
2022-07-31	23230.0
2022-08-31	31230.0
2022-09-30	30952.0

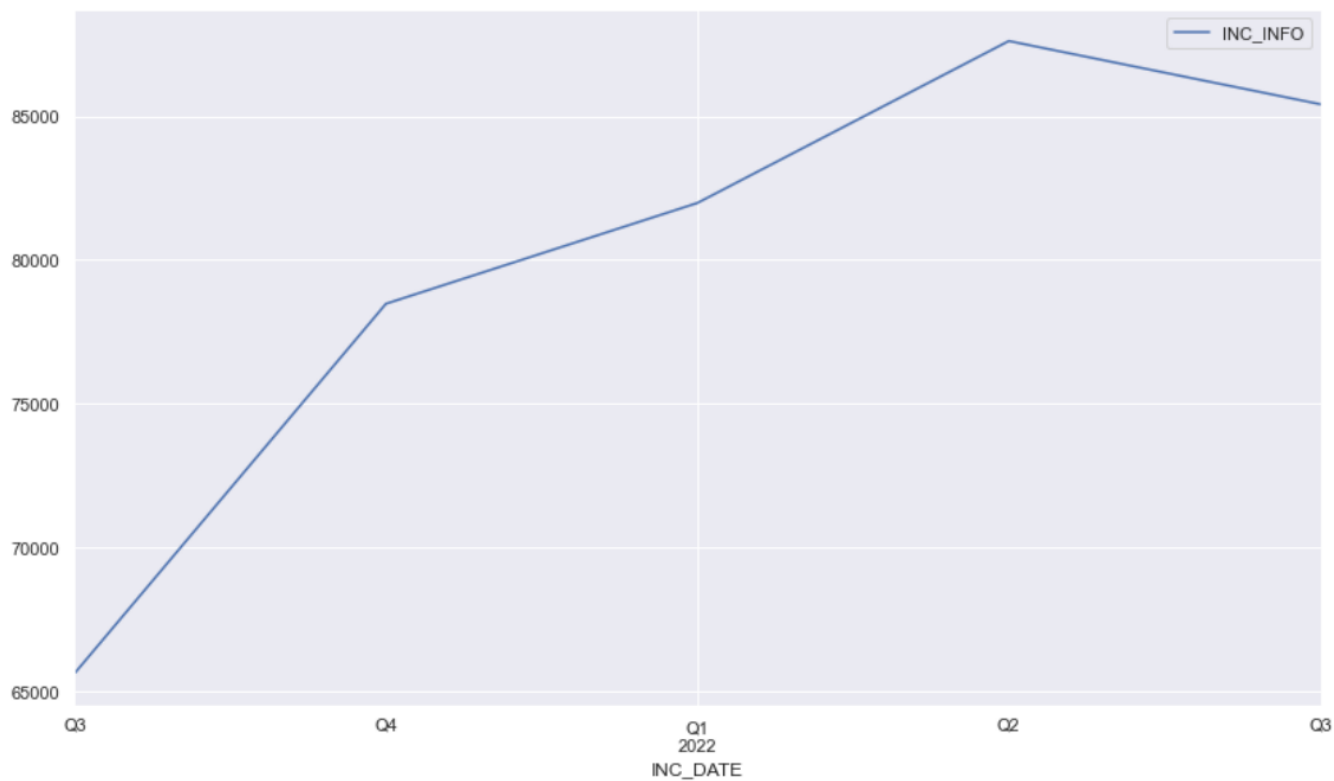


COST PROJECTION (HOUR, MONTH, QUATERLY & ANNUALLY)

Cost Projection - Quarter

- INC_INFO as cost
- Summation of all costs for each quarter is obtained

INC_DATE	
2021-09-30	65632.0
2021-12-31	78478.0
2022-03-31	81980.0
2022-06-30	87608.0
2022-09-30	85412.0



COST PROJECTION (HOUR, MONTH, QUATERLY & ANNUALLY)

Cost Projection - Year

- INC_INFO as cost
- Summation of all costs for each year is obtained

INC_INFO

Dates

2021-12-31	144110.0
------------	----------

2022-12-31	255000.0
------------	----------

