

5-Year Stock Market Performance & Insights Dashboard

2.68T

Total Volume

83.04

Avg Closing Price

0.02

Avg Volatility %

2.05K

Highest Closing Price

1.59

Lowest Closing Price

Company

☐ A

☐ AAL

☐ AAP

☐ AAPL

☐ ABBV

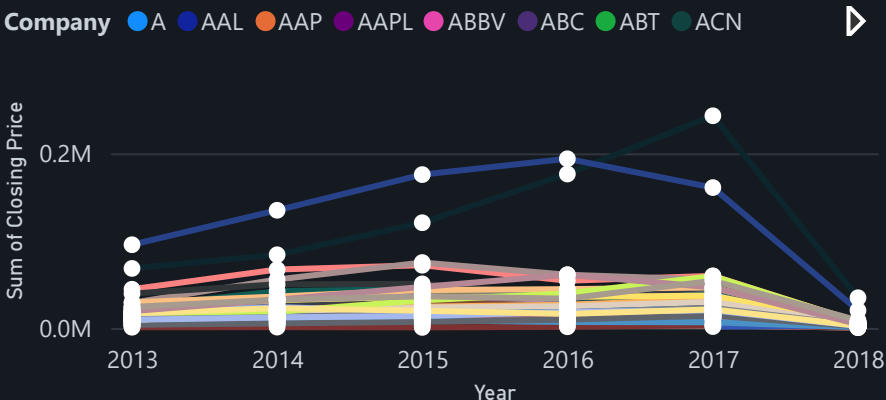
☐ ABC

☐ ABT

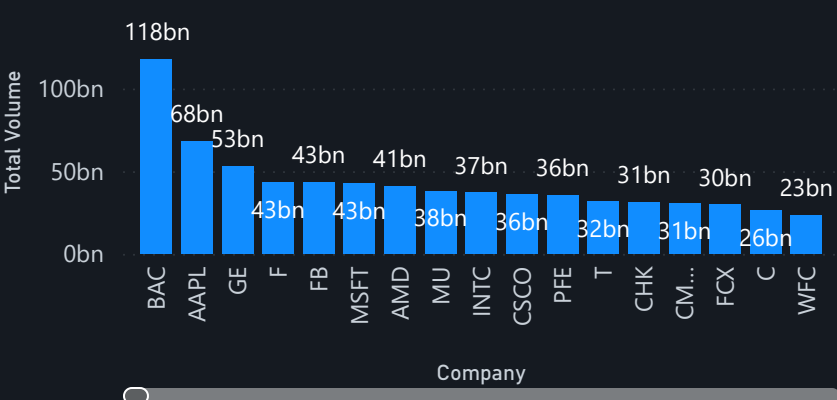
☐ ACN

☐ ADBE

Closing Price Trend Over Time



Total Trading Volume by Company



Year, Quarter, ...

☐ 2013

☐ 2014

☐ 2015

☐ 2016

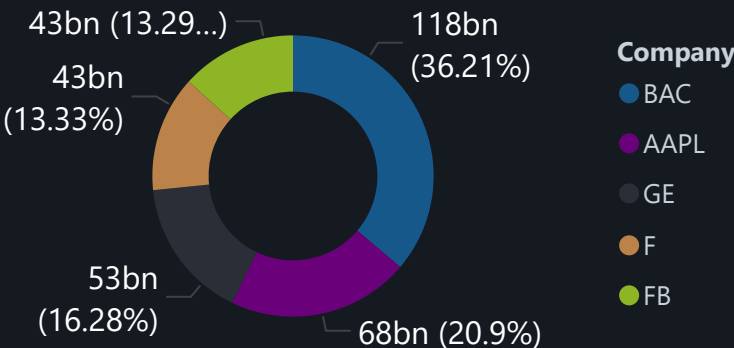
☐ 2017

☐ 2018

Top 10 Companies by Avg Closing Price



Trading Volume Distribution (Top 5 Companies)



Avg Daily Return % and Avg Volatility % by Company

