

Region and State Level Analysis

Region

☐ Central

☐ East

☐ South

☐ West

State

☐ Alabama

☐ Arizona

☐ Arkansas

☐ California

Year

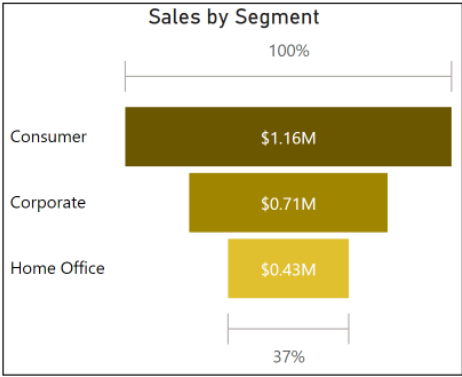
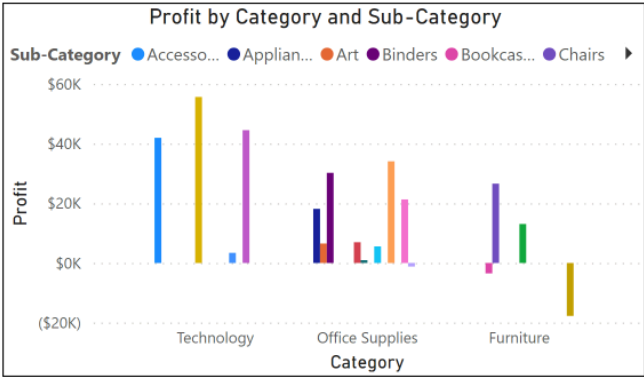
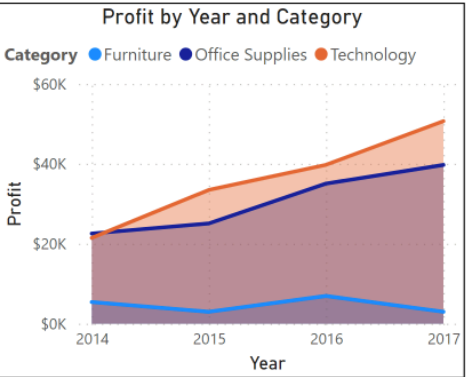
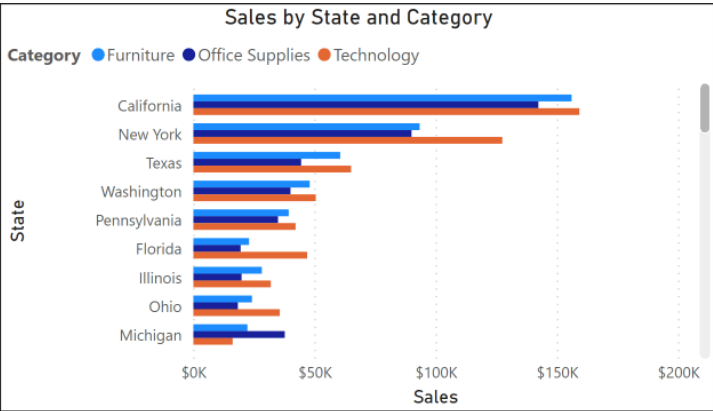
☐ 2014

☐ 2015

☐ 2016

☐ 2017

City	Quantity	Profit
Aberdeen	3.00	\$7
Abilene	2.00	(\$4)
Akron	65.00	(\$184)
Albuquerque	65.00	\$633
Alexandria	84.00	\$318
Allen	13.00	(\$40)
Allentown	20.00	(\$228)
Altoona	9.00	(\$1)
Amarillo	32.00	(\$386)
Anaheim	112.00	\$1,234
Andover	13.00	\$124
Ann Arbor	23.00	\$228
Total	37,873.00	\$286,338



Region

- ☐ Central
- ☐ East
- ☐ South
- ☐ West

State

- ☐ Alabama
- ☐ Arizona
- ☐ Arkansas
- ☐ California

Year

- ☐ 2014
- ☐ 2015
- ☐ 2016
- ☐ 2017

City	Quantity	Profit
Aberdeen	3.00	\$7
Abilene	2.00	(\$4)
Akron	65.00	(\$184)
Albuquerque	65.00	\$633
Alexandria	84.00	\$318
Allen	13.00	(\$40)
Allentown	20.00	(\$228)
Altoona	9.00	(\$1)
Amarillo	32.00	(\$386)
Anaheim	112.00	\$1,234
Andover	13.00	\$124
Ann Arbor	23.00	\$228
Total	37,873.00	\$286,338

Sales by State and Category

Category Furniture Office Supplies Technology

State

