

Navigation

Home

Action

Details

HR Analytics Dashboard

Full Insight

Total Employees

1,470

Female Employees

588 40%

Male Employees

882 60%

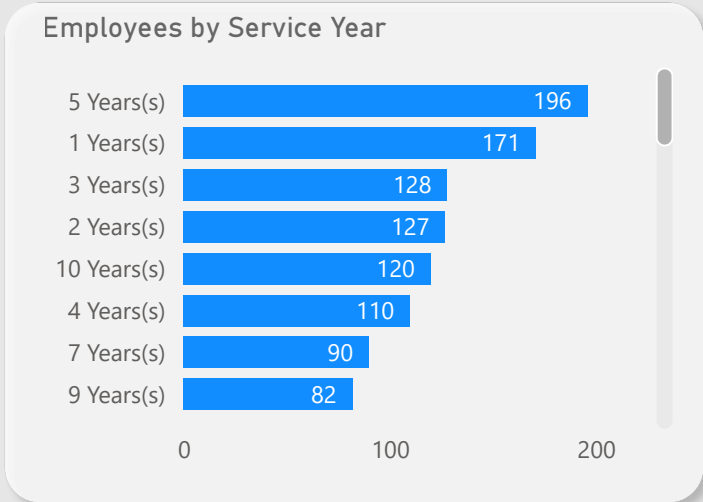
Promotion Status

Due

72
4.90%

Not Due

1,398
95.10%

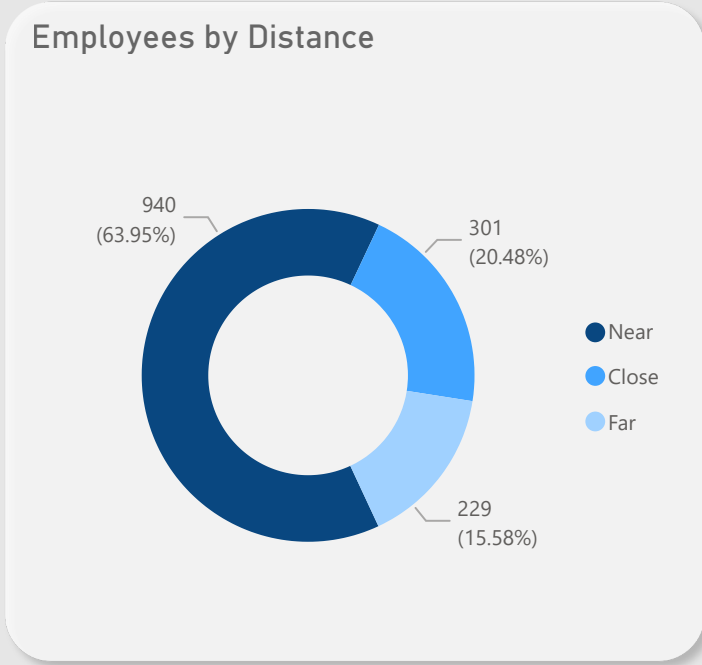
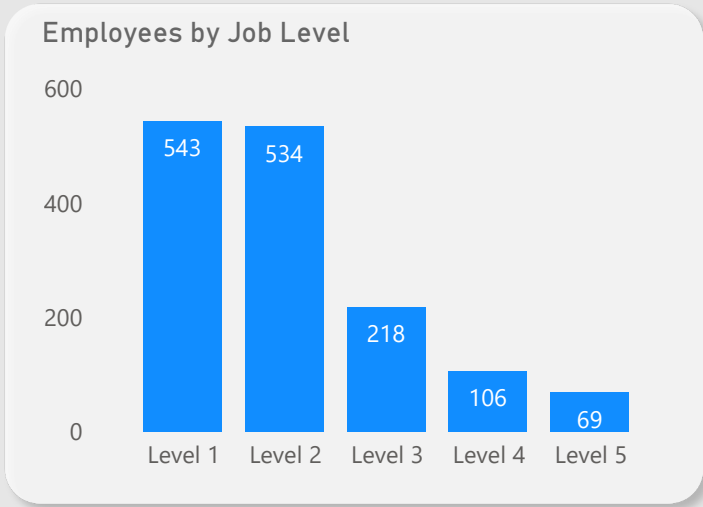


On Service

1,353
92%

Resource Action

117
8%



Navigation

Home

Action

Details

HR Analytics Dashboard

Full Insight

Total Employees

1,470

Female Employees

588 40%

Male Employees

882 60%

Employee name	Resource Action
Adalberto W Creek	1
Adelaide L Harrop	1
Alexis Q Grose	1
Allyn O Farrior	1
America V Lobel	1
Amiee Z Chaffins	1
Andrew Detweiler	1
Asa E Kunze	1
August C Navarette	1
Bell N Molinaro	1
Bennie E Manfredi	1
Benny S Brinker	1
Bernie M Kish	1
Brendon E Mone	1
Bridget D Spadaro	1
Buck H Rancourt	1
Cameron A Chamberland	1
Total	117

Employee name	Due for Promotion
Adelaide L Harrop	1
Aiko Blossom	1
Alexis Q Grose	1
Aliza X Sammons	1
America V Lobel	1
Amiee Z Chaffins	1
Andrew Detweiler	1
Brendon E Mone	1
Buck H Rancourt	1
Candelaria Zajicek	1
Carlotta T Ryles	1
Carmelia E Bergeron	1
Carolyn T Loya	1
Carolynn V Moynihan	1
Cecily D Houser	1
Celine Baskin	1
Christie Rodger	1
Total	72

The lists to the left are the sets of employees that either need to be promoted or retired.

Navigation

Home

Action

Details

HR Analytics Dashboard

Full Insight

Total Employees

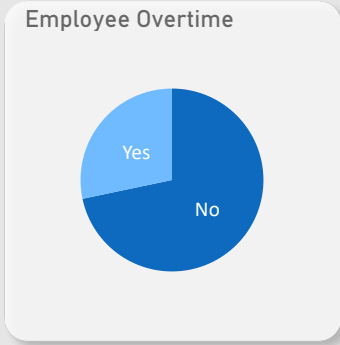
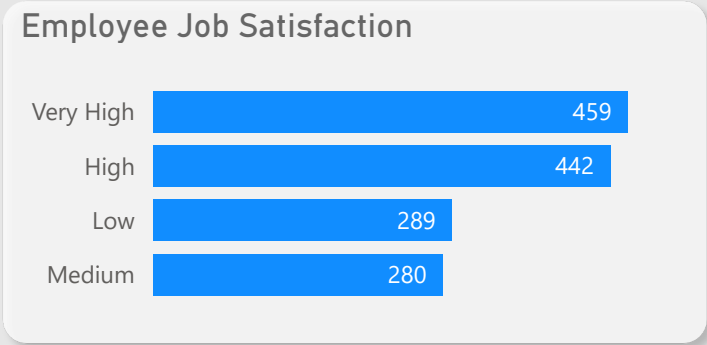
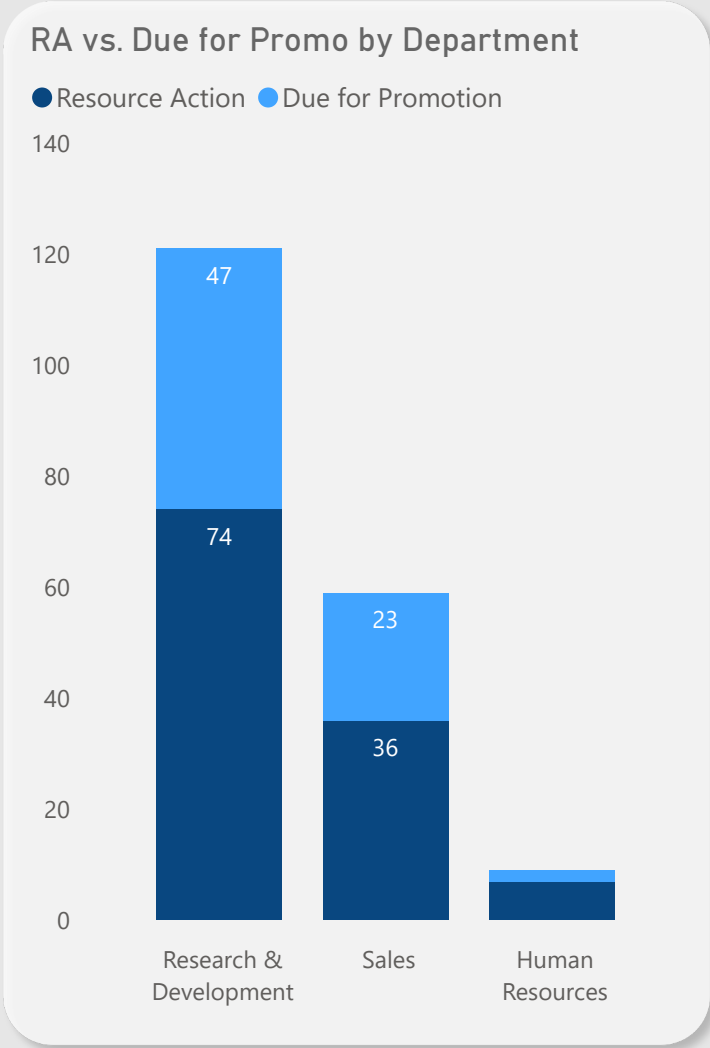
1,470

Female Employees

588 40%

Male Employees

882 60%



High Rated

84.63%

Low Rated

15.37%

Job Role	Total Employee	Due for Promotion	Resource Action
Healthcare Representative	131	16	13
Human Resources	52	0	1
Laboratory Technician	259	3	5
Manager	102	22	44
Manufacturing Director	145	4	9
Research Director	80	8	20
Research Scientist	292	3	5
Sales Executive	326	16	20
Sales Representative	83	0	0
Total	1,470	72	117