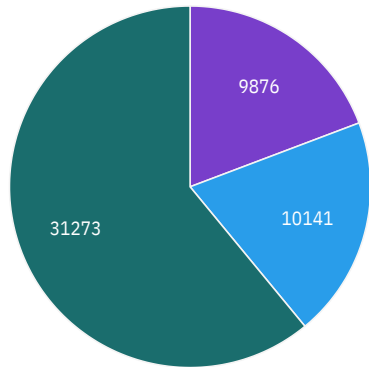


Tab 1

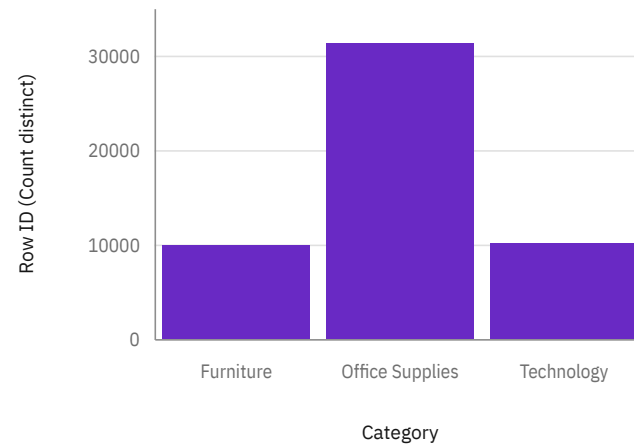
Row ID by Category

Category

- Furniture
- Technology
- Office Supplies



Row ID by Category



Sales

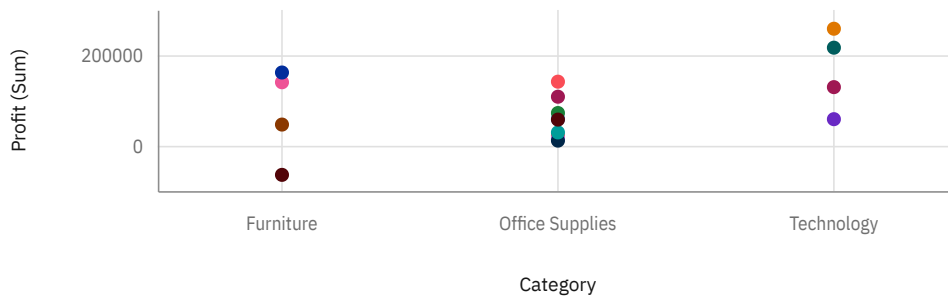
12642501.91

Sales

Profit by Category colored by Sub-Category

Sub-Category

- Accessories
- Appliances
- Art
- Binders
- Bookcases
- Chairs
- Copiers
- Envelopes
- Fasteners
- Furnishings
- Labels
- Machines
- Paper
- Phones
- Storage
- Supplies
- Tables



City colored by Region sized by Sales

Sales (Sum)

Region

- Africa
- Canada
- Caribbean
- Central
- Central Asia
- EMEA
- East
- North
- North Asia
- Oceania
- South
- Southeast Asia

