

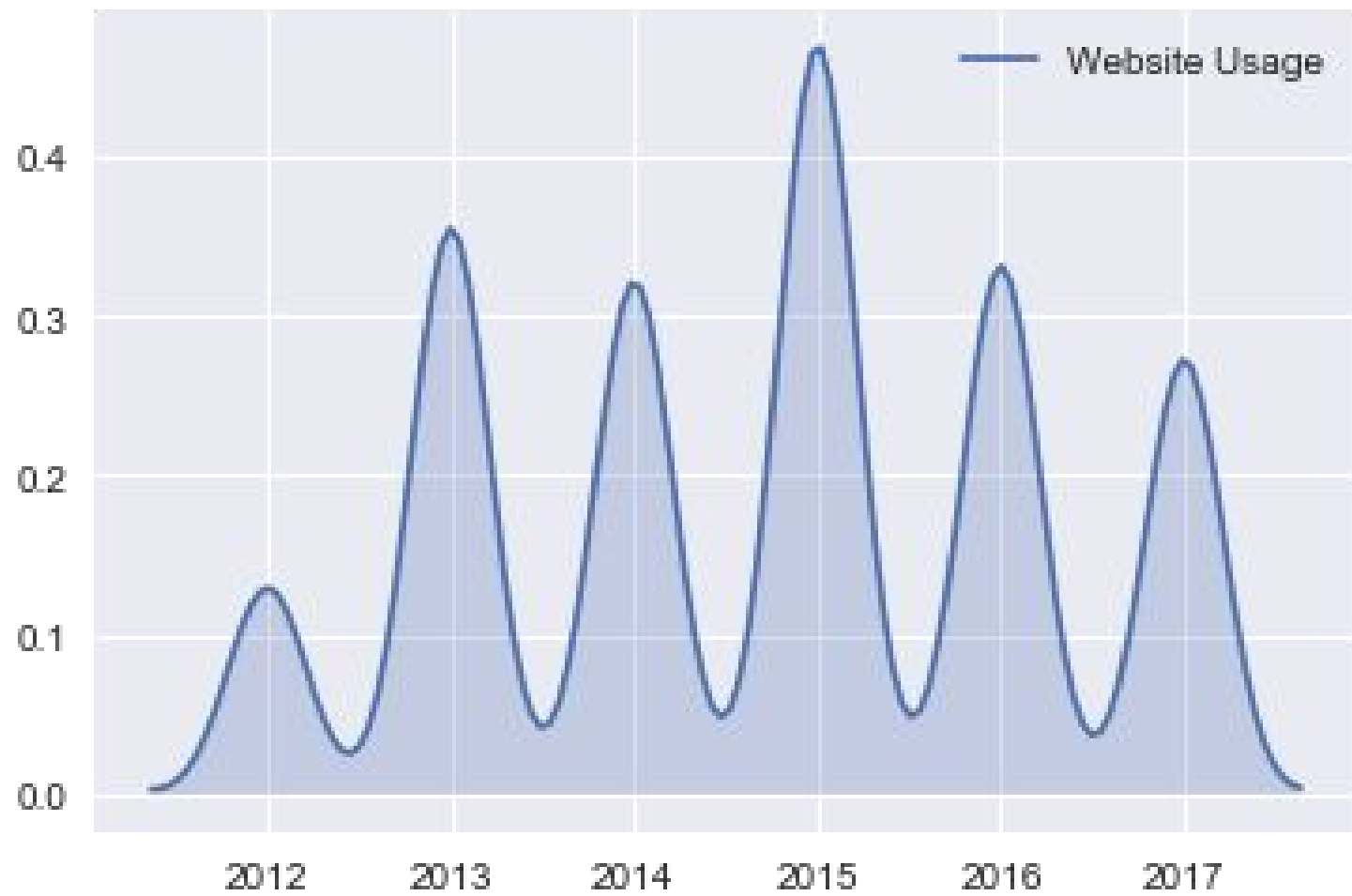


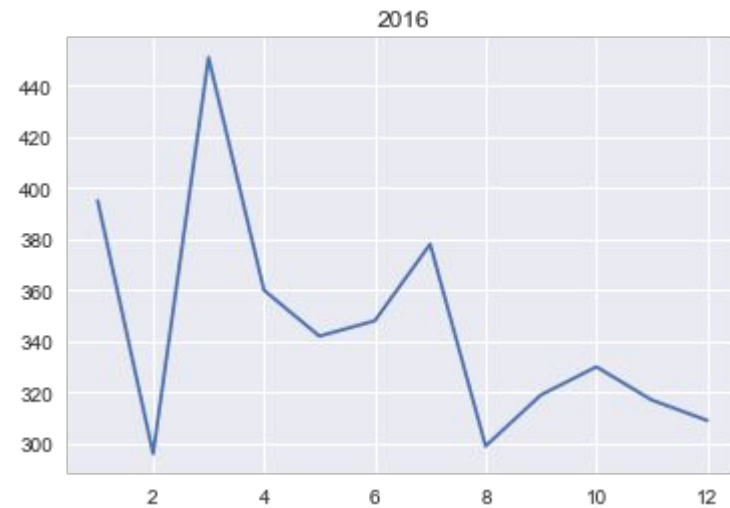
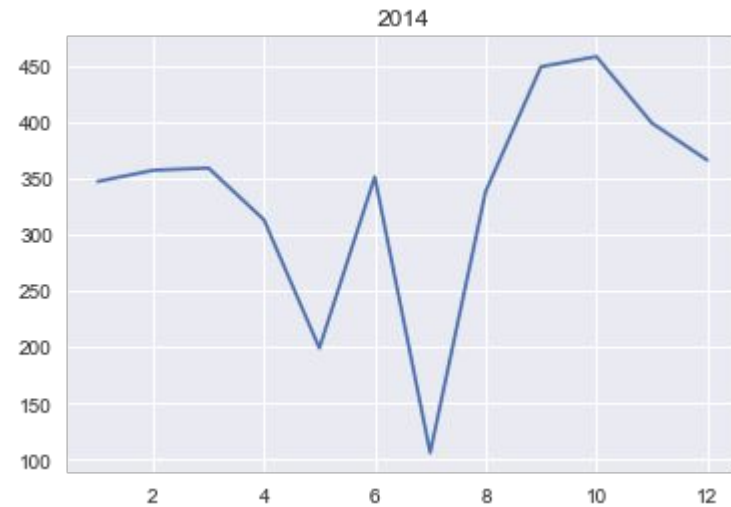
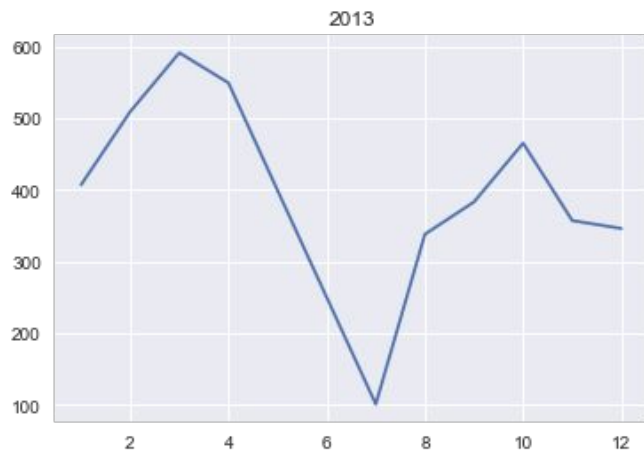
Seeking Alpha Analysis

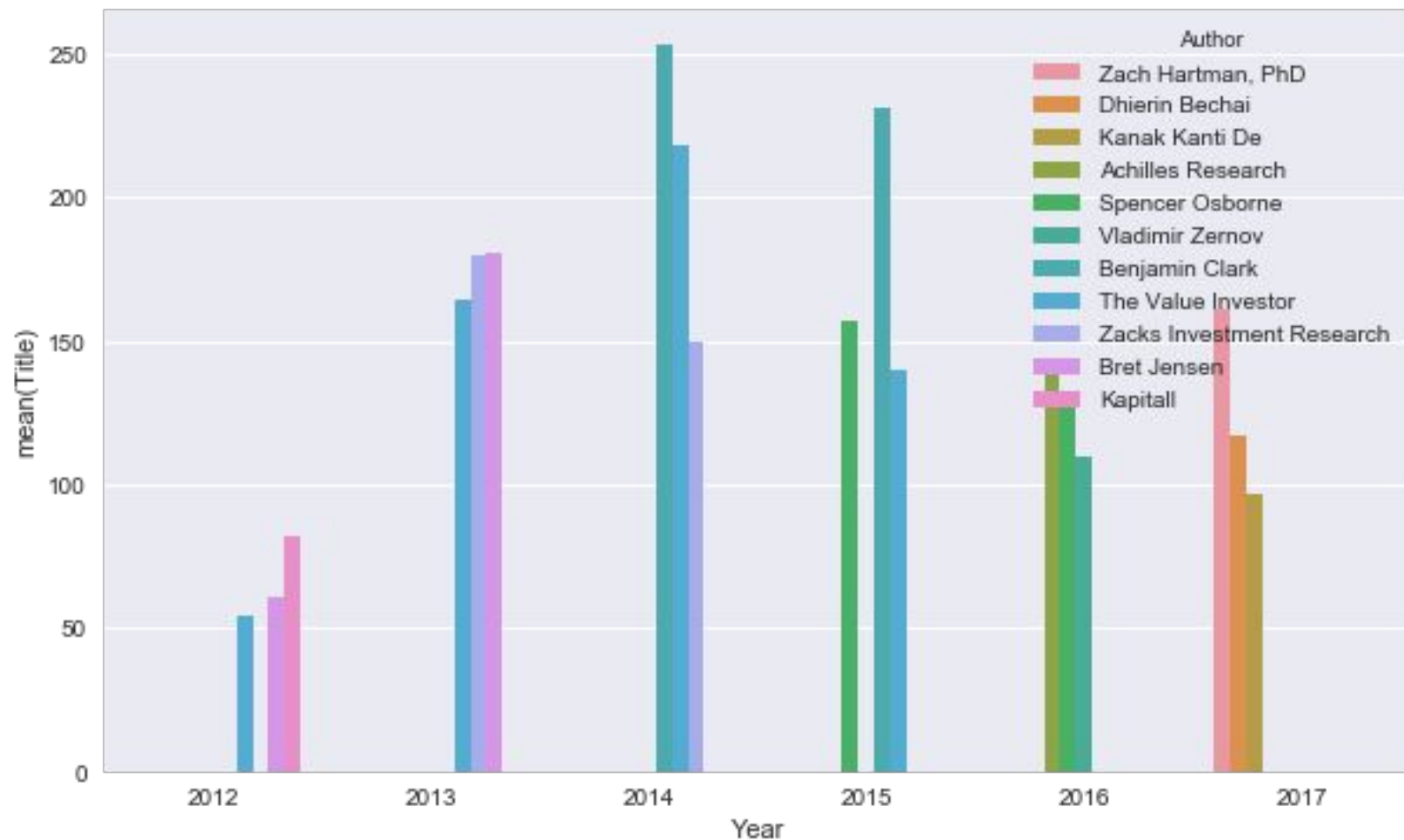
Vineet Luthra
NYC Data Science Academy

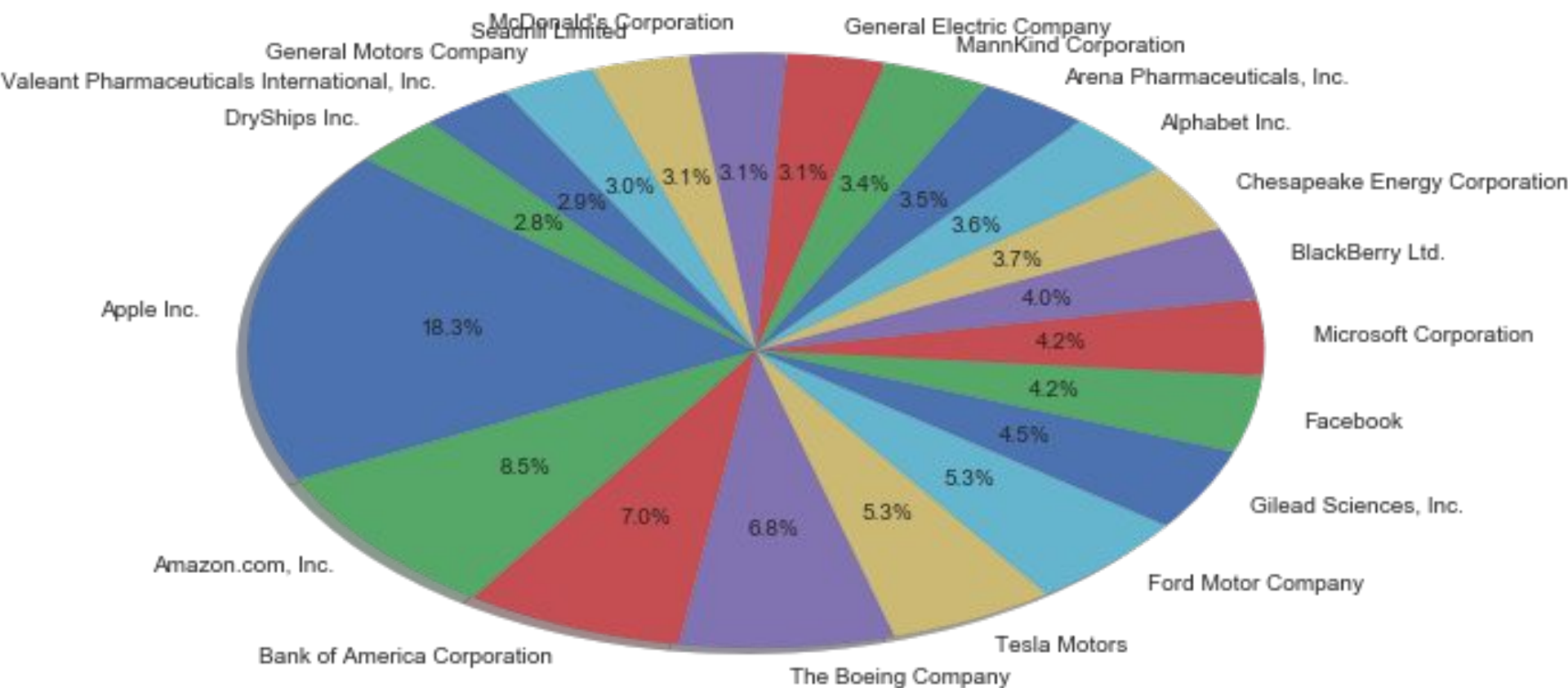


Things Sell Agriculture Analyst Analysis Challenges Accelerated
Citigroup Week Growth Now Allergan
Faces Margins Worse Featured Liquid Investors Suggest Id
Make Ranked Vs Coal Groun Arena CSX Numerous Potential Resurgence Offset AMC
Deal Large Bad Today Express Partnership Bank Mid America Pharma Refiner Learn
Vivus Portfolio Slow Lottery Story Path Play JPMorgan Election Oc Way Death Small Boeing
Financial Playing AMD Pr Wal Good Value Drilling Momo Reasons Profit Transocean Global
Biotech Kin Reversal Share Oracle Better News
Consider Opportunities Means Low South Projected Yahoo Strategies Diamond Avoidance

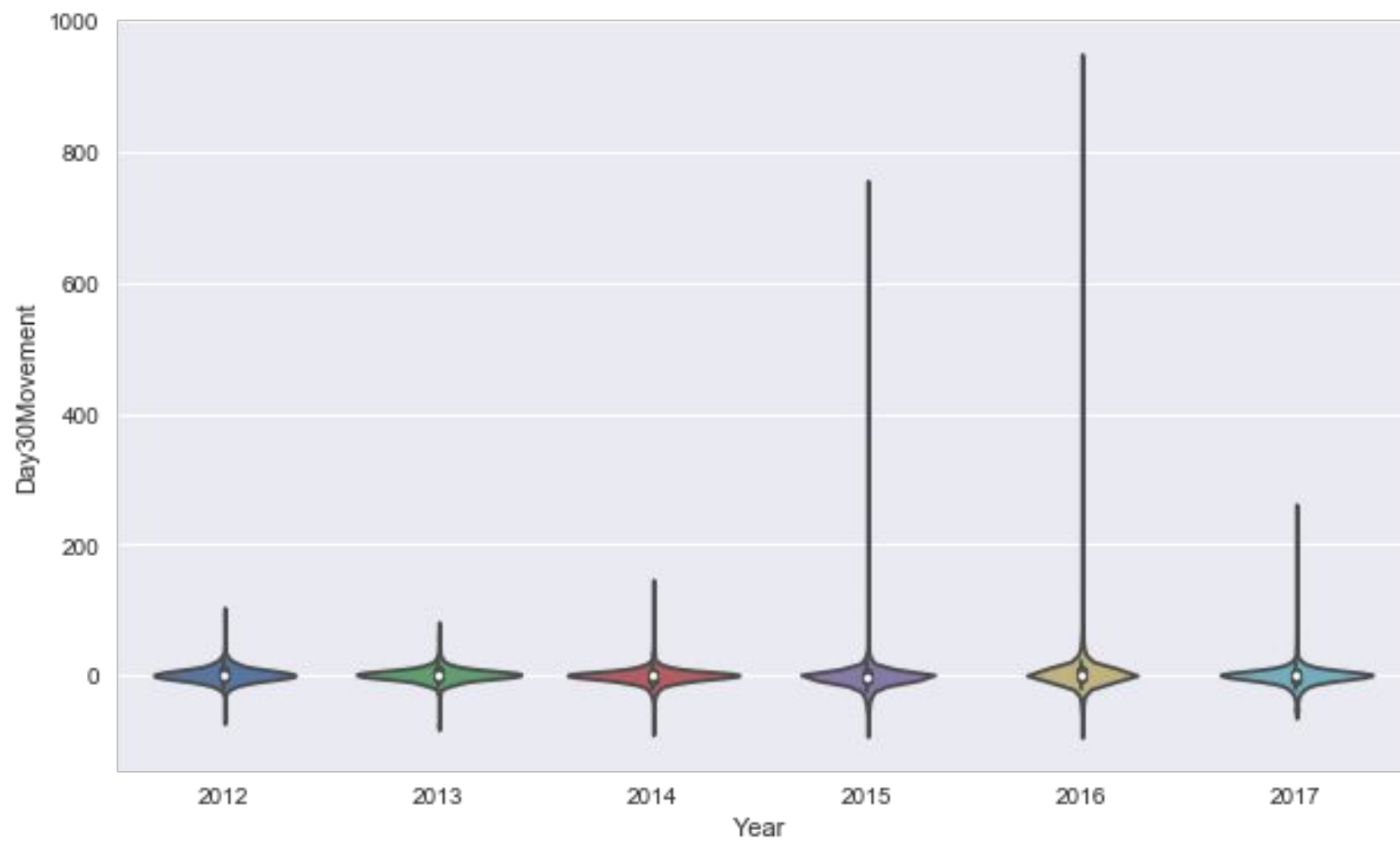


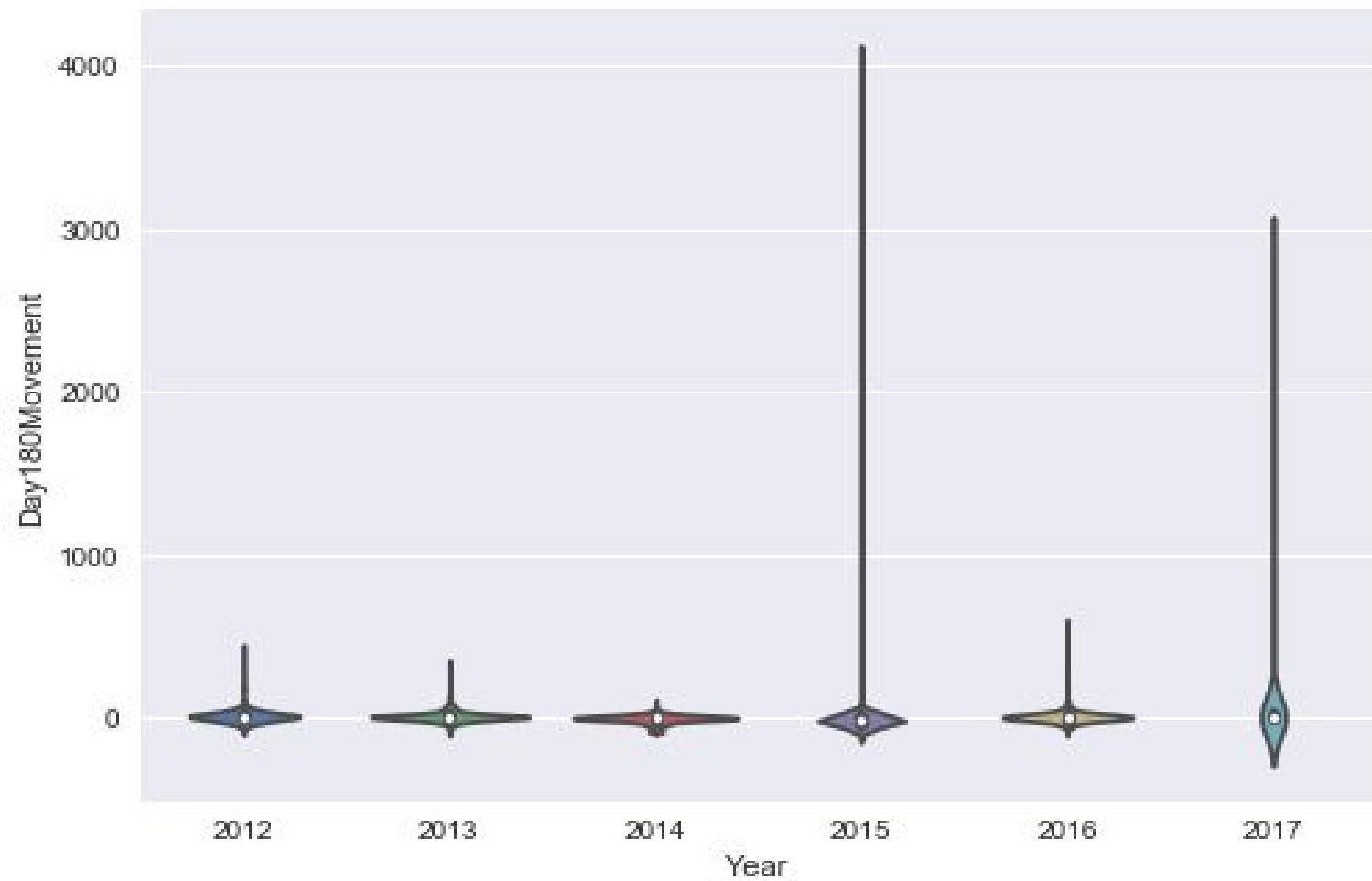












30 Day & 180 Day Volatility

Author	Ticker	Day 30 Movement
Spencer Osborne	OREX	935
Equity Watch	BTU	747.663551
Spencer Osborne	OREX	637.240076
Zach Hartman, PhD	AVEO	254.437616
Shock Exchange	ESI	141.866029
Vladimir Zernov	SDRL	115.517241
Lester Goh	BLDR	104.724409
Spencer Osborne	MNKD	103.109328
Bret Jensen	AVNR	101.032702

Author	Ticker	Day 180 Movement
Fun Trading	HERO	4080
Vladimir Zernov	TDW	2840.34554
Bret Jensen	ZGNX	673.125
Brandon Dempster	FCEL	601.785714
Spencer Osborne	OREX	586.533384
Spencer Osborne	OREX	537.339056
Spencer Osborne	OREX	496.754493
LifeSci Advisors	ACAD	429.565217

30 Day & 180 Day Volatility

Year	Author	Day 30 Movement
2017	Slingshot Insights	53.184504
2017	FundamentalSpeculation.IO	30.79096
2017	Mary Jane Fountain	23.214286
2016	DiligentBiotechGuy	72.868217
2016	Value On The Street	54.666667
2016	ValueChaseResearch	47.770701
2015	Equity Watch	241.189687
2015	Courage & Conviction Investing	68.636364
2015	Dividend Investor 101	36.613603
2014	Think Long Term	70.645161
2014	Daniel Ward	36.402543
2014	Grey Owl Capital	34.973325
2013	Mikael Schlaug	76.880594
2013	Bob's Stocks	56.351792
2013	John Lott	42.677824
2012	LifeSci Advisors	97.826087
2012	Whopper Investments	34.177215
2012	Kevin Quon	27.10084

Year	Author	Day 180 Movement
2017	Vladimir Zernov	1421.79021
2017	Spencer Osborne	343.925234
2017	Bram de Haas	109.248555
2016	Nader Hashemian	371.518987
2016	Courage & Conviction Investing	188.947368
2016	Alpha World	122.550291
2015	Fun Trading	220.06569
2015	Value Ideas	207.272727
2015	Brandon Dempster	182.692463
2014	Robert Wagner	64.534653
2014	Zvi Bar	57.571838
2014	Michael Hagan	54.620757
2013	Zhen Lu	325.426621
2013	Healthcare Specialist	316.666667
2013	Facts Matter	276.241901
2012	Modernist	176.994148
2012	Mel Daris	171.488746
2012	LifeSci Advisors	120.267043

References

<https://seekingalpha.com/stock-ideas/quick-picks>

www.quandl.com