

## Table of Contents

<b>Create Account.....</b>	<b>1</b>
<b>Login .....</b>	<b>1</b>
<b>Request For Information.....</b>	<b>2</b>
<b>Apply at MGA.....</b>	<b>2</b>
<b>View Application Status.....</b>	<b>2</b>
<b>Appendix:.....</b>	<b>2</b>

## Create Account

Applicant interested at Middle Georgia State University will need to create account in order to request information about the courses being offered, make application, review application and so on. This section helps how to create user account.

Steps:

1. Goto <http://localhost:8080/>
2. Click on “Create Account” button
3. Enter all information on the page.
4. Click on “Create Account button on the page.

## Login

User will be presented with the login screen, upon login user will be able to access other pages in the system.

Steps:

1. Goto <http://localhost:8080/>
2. Enter “username” and “password” information on the page.
3. Click on “Login” button.
4. User will be able to access other pages after successful login.

## Request For Information

Interested applicant can request more information about the courses offered at MGA University.

Steps:

1. After successful login, click on “Request For Info” tab on the screen
2. User will be presented with form
3. Complete the form and click on “Request For Information”.
4. User will be presented with the successful submission form and information how user will receive information.

## Apply at MGA

Interested applicant can make application for the intended year and term.

Steps:

1. After successful login, click on “Apply” tab on the screen
2. User will be presented with application form
3. Complete the form and click on “Submit Application”.
4. User will be presented with the successful submission form and information how user will receive information.
5. User will be redirected to home page after successful submission.

## View Application Status


After successful application submission, applicant can view application status/es. Applicant can view all previous application he/she might have submitted in past.

Steps:

1. After successful application, click on “View Application Status” tab on the screen
2. User will be presented report containing applicationId, Course, Term-Year and application Status.

## Appendix:

Screenshots for the reference:



# Middle Georgia State University


Username

Password

Login

Create Account

Image 1: Login (home)

 **Middle Georgia State University**

Home	Request For Info	Apply	View Application Status	Help
------	------------------	-------	-------------------------	------

Personal Information

First Name	Vaibhav	Last Name	Kumthekar
Email	vaibhav.kumthekar@gmail.com		
Street	36034 Pizarro Dr	City	Fremont
Zip	9453654		
State	CA		

Username and Password

Username	vkumthekar
Password	.....
Confirm Password	.....

Create Account

Image 2: Create Account

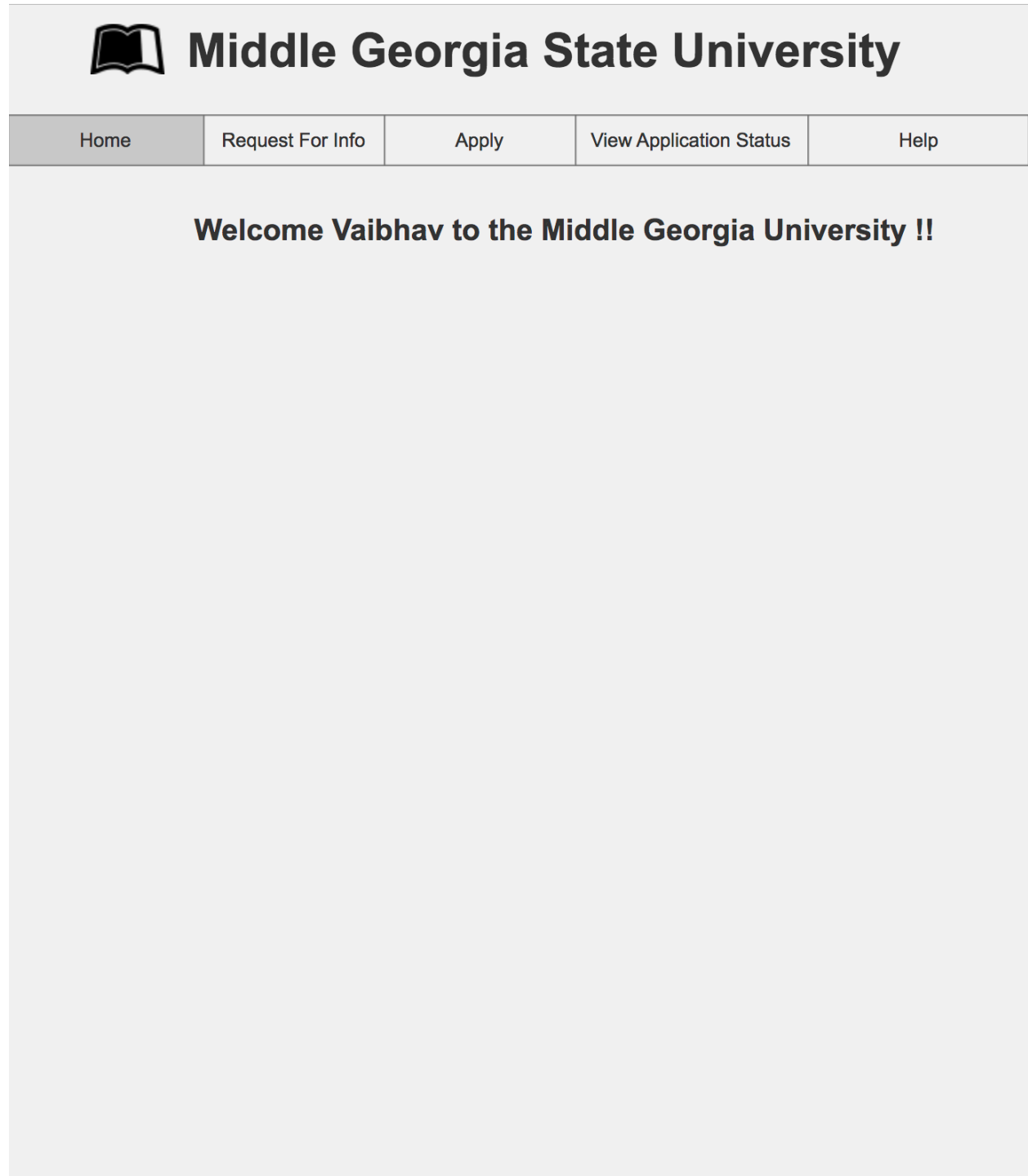



Image 3: After successful login

 **Middle Georgia State University**

Home	Request For Info	Apply	View Application Status	Help
------	------------------	-------	-------------------------	------

First Name

Vaibhav

Last Name

Kumthekar

Email


vaibhav.kumthekar@gmail.com

Course

Information Technology, M.S.

Request for Information

Image 4: Request For Information Form

 **Middle Georgia State University**

Home	Request For Info	Apply	View Application Status	Help
------	------------------	-------	-------------------------	------

Thank you for choosing Middle Georgia State University. We've received your request and we will send you email with your requested details.

Image 5: Successful Request for Information


 <b>Middle Georgia State University</b>				
Home	Request For Info	Apply	View Application Status	Help
SAT Score	<input type="text" value="650"/>			
Reference1	<div>Harshad V Mr. Kumthekar has been working with me since last 10 years.... Please contact me for any assistance. 111-111-1111</div>			
Reference2	<div>Nazneen D Mr. Kumthekar has been working with me since last 10 years.... Please contact me for any assistance. 111-111-1111</div>			
Alumni Parent Name	<input type="text" value="Alumni Parent Name"/>			
Alumni Parent Graduation Year	<input type="text" value="Alumni Parent Grad Year"/>			
Course	<input type="text" value="Information Technology, M.S."/>			
Term	<input type="text" value="Summer"/>			
Year	<input type="text" value="2019"/>			
Attended School	<input type="text" value="Walchange college COE"/>	Year	<input type="text" value="2004"/>	
<input type="button" value="Submit application"/>				

Image 6: Application Form





Home	Request For Info	Apply	View Application Status	Help
------	------------------	-------	-------------------------	------

## Application Status

ID	Course	Term	Status
1326aba9-6022-4baa-8425-2ef429432996	Information Technology, M.S.	Summer 2019	APPLIED

Image 7: View Application Status