

OVERVIEW | CAR SALE

Transmissi...

Auto

Manual

Engine

Double Ove...

Overhead C...

Company

All

Body Style

All

Dealer_Na...

All

Total Revenue

\$19.86bn

YTD Revenue

\$10.7...

Total Customer

3022

Female

1737

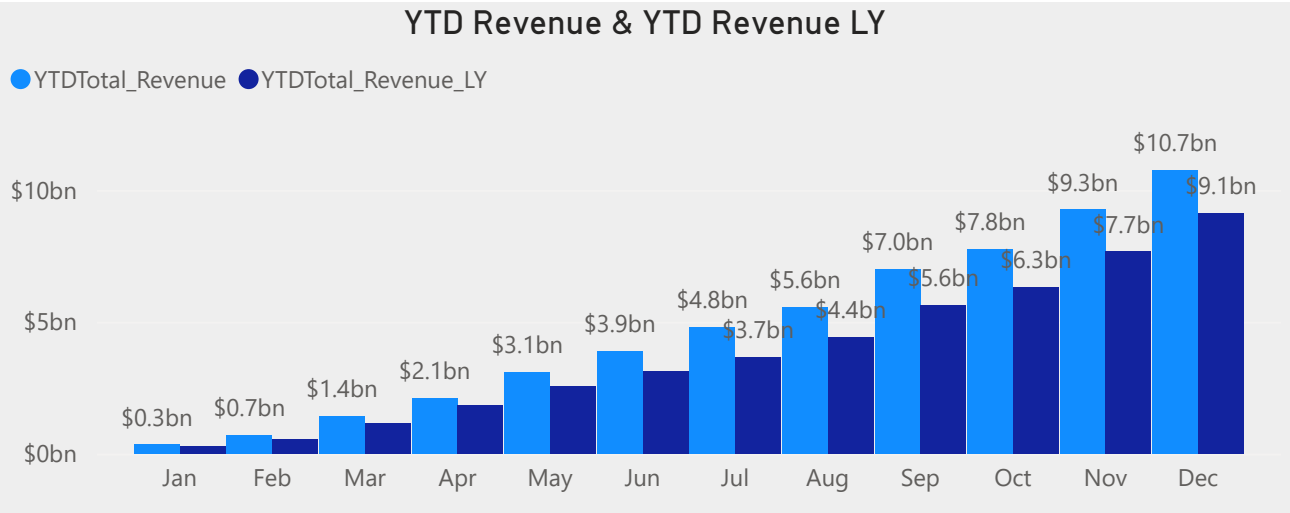
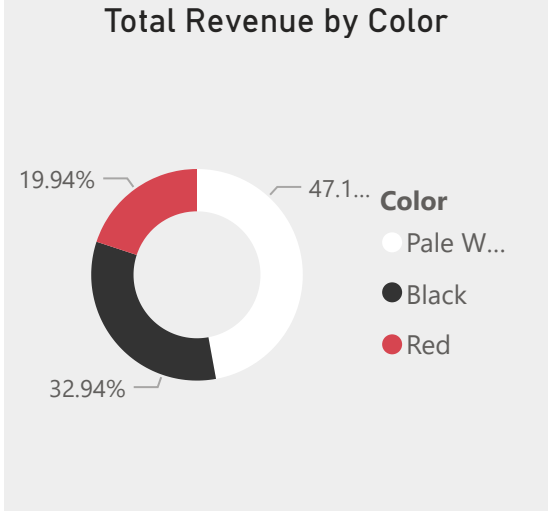
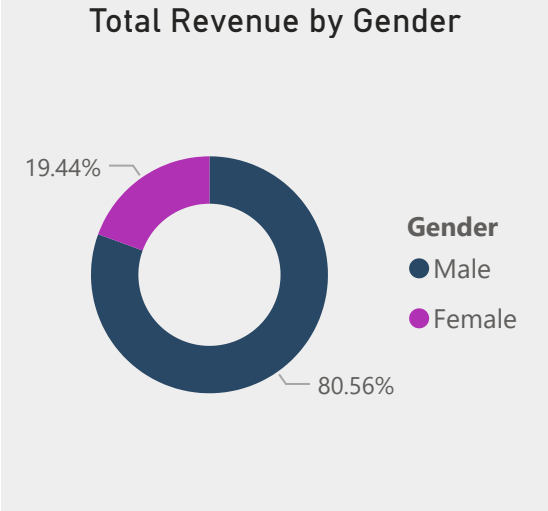
Total Car Sold

24K

YTD CarSold

11K

Year	Total_Revenue	Total_Revenue_LY	Growth_Revenue_LY
2023	\$10,749,111,884	\$9,112,955,972	17.95%
Q4	\$3,745,833,496	\$3,469,880,788	7.95%
Q3	\$3,107,423,873	\$2,508,752,698	23.86%
Q2	\$2,470,545,140	\$1,964,108,883	25.78%
Q1	\$1,425,309,375	\$1,170,213,603	21.80%
2022	\$9,112,955,972		0.00%
Q4	\$3,469,880,788		0.00%
Q3	\$2,508,752,698		0.00%
Total	\$19,862,067,856	\$9,112,955,972	117.95%



Region			
Region	Total_Revenue	Total_Car_Sold	AVG_Price
Aurora	\$2,646,447,664	3130	\$28,335
Austin	\$3,402,482,981	4135	\$28,342
Greenville	\$2,604,583,980	3128	\$28,181
Janesville	\$3,186,394,063	3821	\$27,833
Middletown	\$2,582,453,815	3128	\$27,856
Pasco	\$2,673,796,634	3131	\$28,119
Scottsdale	\$2,765,908,719	3433	\$27,955
Total	\$19,862,067,856	23906	\$28,090