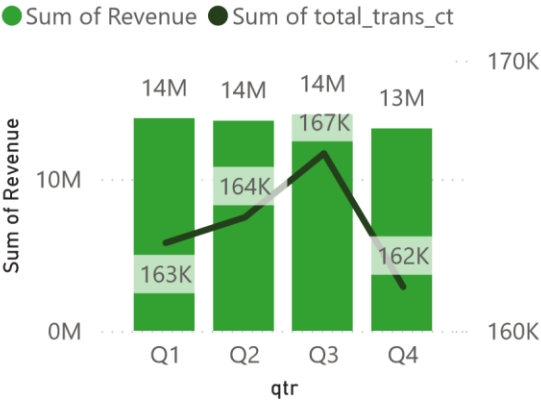
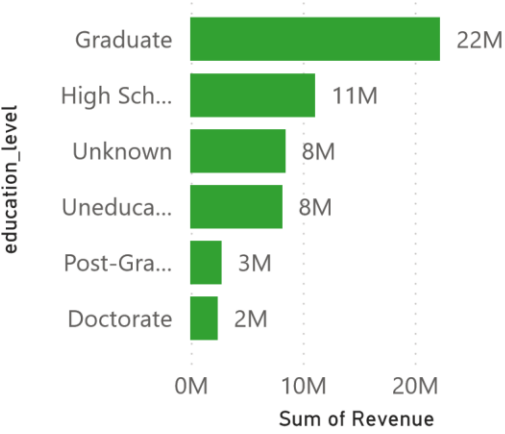


CREDIT CARD TRANSACTION REPORT

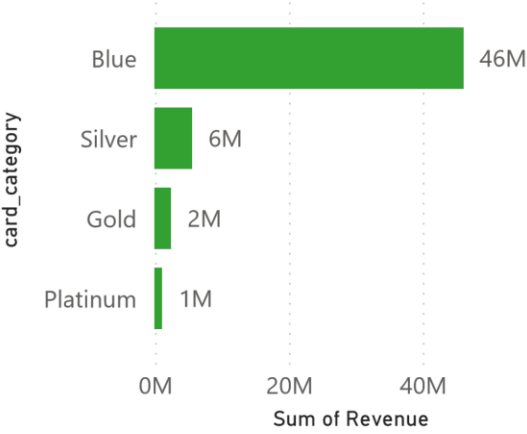
Sum of Revenue and Sum of total_trans_ct by qtr



Sum of Revenue by education_level



Sum of Revenue by card_category



week_start_date

All

Q4

Q3

Q2

Q1

F

M

Silver

Blue

Gold

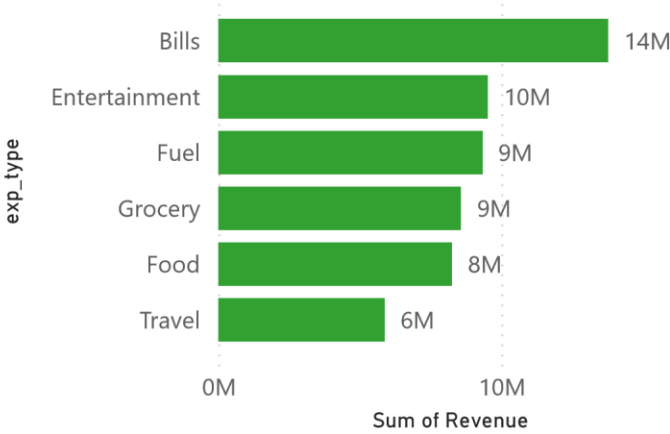
Platinum

Medium Inc...

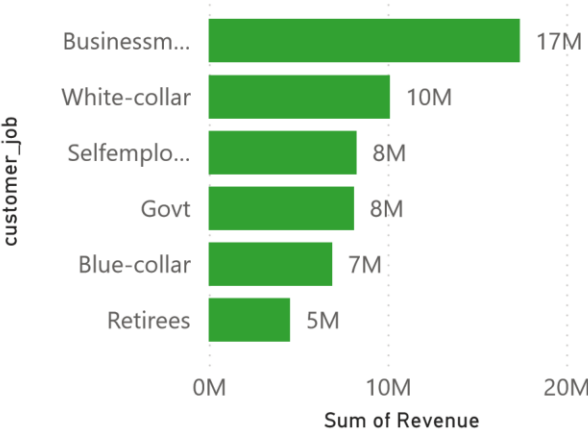
Low Income

High Income

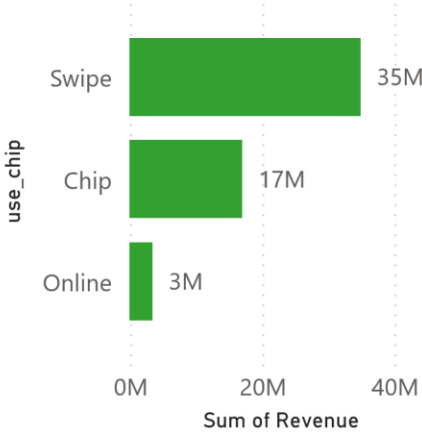
Sum of Revenue by exp_type



Sum of Revenue by customer_job



Sum of Revenue by use_chip



card_category	Sum of Revenue	Sum of total_trans_amt
Blue	46139397.7	36957875
Gold	2454072.2	2024078
Platinum	1135608.1	953314
Silver	5586332.3	4586746
Total	55315410.2	44522013

REVENUE

55.3M

INTEREST

7.8M

AMOUNT

45M

COUNT

656K

CREDIT CARD CUSTOMER REPORT

55.3M 7.8M 576M 3.19

Sum of Revenue Sum of interest_ear... Sum of income Average of cust_sati...

week_start_date

All

Q4

Q3

Q2

Q1

Silver

Blue

Gold

Platinum

F

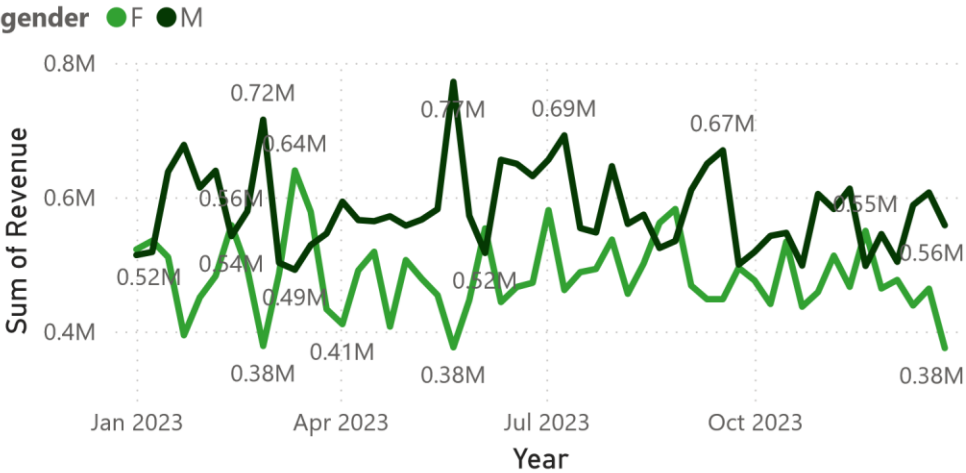
M

Medium Income

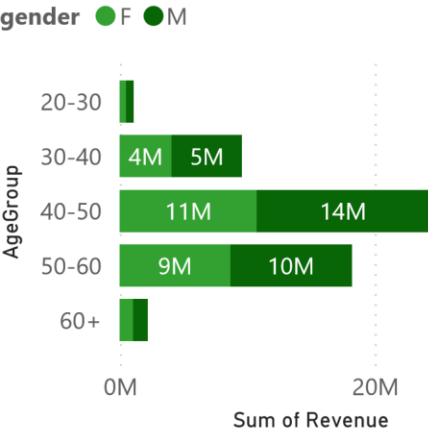
Low Income

High Income

Sum of Revenue by Year, Quarter, Month, Day and gender

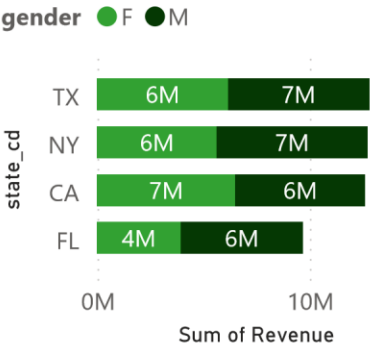


Sum of Revenue by AgeGroup and gender

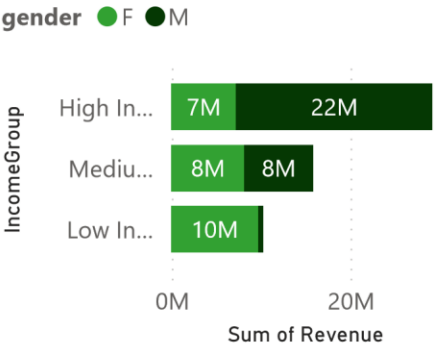


customer_job	Sum of Revenue	Sum of total_trans_amt	Sum of income
Blue-collar	6904278.6	5488838	72262158
Businessman	17387832.3	14285412	186959919
Govt	8111701.4	6507875	88773989
Retirees	4535184.2	3623120	48675030
Selfemployeed	8261757.8	6395026	75313288
White-collar	10114655.9	8221742	103930055
Total	55315410.2	44522013	575914439

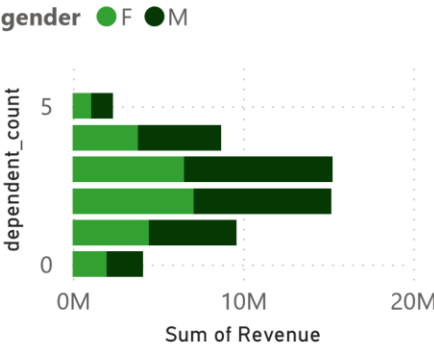
Sum of Revenue by state_cd and gender



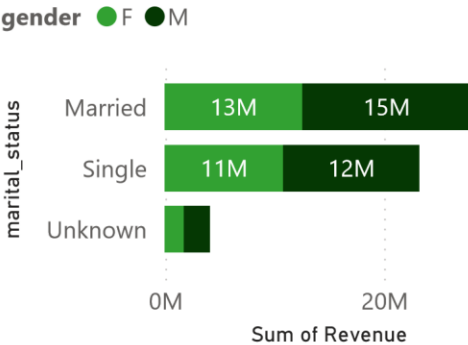
Sum of Revenue by IncomeGroup and gender



Sum of Revenue by dependent_count and gender



Sum of Revenue by marital_status and gender



Sum of Revenue by education_level and gender

