

# AtliQ Hardware



























## Filters

region	All
market	All
division	All

## Customer

## Net Sales Performance

Customer	NetSales 19	NetSales 20	NetSales 21	21 vs 20
Acclaimed Stores	1.4M	2.9M	10.9M	378%
All-Out		0.2M	0.8M	496%
Amazon	12.2M	37.5M	82.1M	219%
Argos (Sainsbury's)	0.4M	0.7M	2.3M	306%
Atlas Stores	0.2M	0.7M	3.2M	470%
Atliq e Store	7.2M	23.7M	53.0M	224%
AtliQ Exclusive	9.6M	17.7M	61.1M	346%
BestBuy	0.9M	1.8M	6.3M	356%
Boulanger	0.2M	0.8M	4.1M	493%
Chip 7	0.6M	1.3M	5.5M	416%
Chiptec		0.4M	3.0M	722%
Control	0.9M	2.2M	7.7M	349%
Coolblue	0.5M	1.2M	4.2M	360%
Costco	1.1M	2.8M	9.3M	337%
Croma	1.7M	2.5M	7.5M	305%
Currys (Dixons Carphone)	0.3M	0.8M	1.9M	247%
Digimarket	0.8M	1.7M	4.1M	241%
Ebay	2.6M	6.3M	15.2M	242%
Electricalsara Stores	0.1M	0.6M	1.9M	286%
Electricalsbea Stores		0.1M	0.7M	505%
Electricalslance Stores	0.1M	0.7M	2.3M	313%
Electricalslytical	1.8M	2.6M	11.9M	457%
Electricalsocity	2.3M	3.5M	12.4M	359%
Electricalsquipo Store	0.2M	0.7M	3.6M	535%
Elite	0.4M	0.8M	4.1M	496%
Elkjøp	0.5M	1.3M	5.2M	392%
Epic Stores	0.4M	0.9M	4.2M	446%
Euronics	0.4M	0.9M	3.9M	445%
Expert	0.8M	1.8M	6.4M	364%
Expression	1.7M	3.0M	9.8M	328%
Ezone	1.5M	2.0M	7.9M	392%
Flawless Stores	0.1M	0.5M	1.8M	396%
Flipkart	2.9M	8.3M	19.3M	231%
Fnac-Darty	0.5M	0.8M	2.9M	350%
Forward Stores	0.6M	1.5M	4.1M	272%
Girias	1.5M	2.1M	8.7M	419%
Info Stores	0.1M	0.5M	1.8M	384%
Insight	0.4M	1.0M	2.8M	272%
Integration Stores		0.2M	1.4M	887%
Leader	4.7M	6.0M	18.8M	315%
Logic Stores	0.2M	0.9M	4.8M	515%
Lotus	1.5M	2.1M	8.1M	383%

Neptune	1.0M	3.4M	16.1M		471%
Nomad Stores	0.5M	1.6M	4.0M		247%
Notebillig	0.2M	0.4M	1.1M		287%
Nova		0.0M	0.4M		2665%
Novus	1.9M	3.7M	9.9M		264%
Otto	0.3M	0.4M	1.2M		299%
Premium Stores	0.5M	1.1M	3.9M		353%
Propel	1.6M	2.5M	10.8M		441%
Radio Popular	0.5M	1.5M	5.3M		363%
Radio Shack	0.8M	1.7M	5.4M		312%
Reliance Digital	1.6M	2.6M	9.7M		378%
Relief	0.4M	1.0M	4.1M		404%
Sage	4.8M	6.4M	20.7M		322%
Saturn	0.2M	0.4M	1.2M		310%
Sorefoz	0.6M	1.1M	4.7M		434%
Sound	0.6M	1.7M	4.4M		260%
Staples	1.2M	2.9M	8.8M		307%
Surface Stores	0.1M	0.5M	2.1M		399%
Synthetic	1.9M	4.4M	12.2M		276%
Taobao	0.2M	1.3M	3.3M		249%
UniEuro	0.6M	1.6M	7.3M		457%
Vijay Sales	1.7M	2.1M	8.5M		398%
Viveks	1.6M	2.2M	7.8M		348%
walmart	1.3M	2.6M	9.7M		370%
Zone	0.3M	1.6M	5.3M		336%
<b>Grand Total</b>	<b>87.5M</b>	<b>196.7M</b>	<b>598.9M</b>		<b>304%</b>