

Credit Card Transaction Report

Silver

Blue

Gold

Platinum

Mid

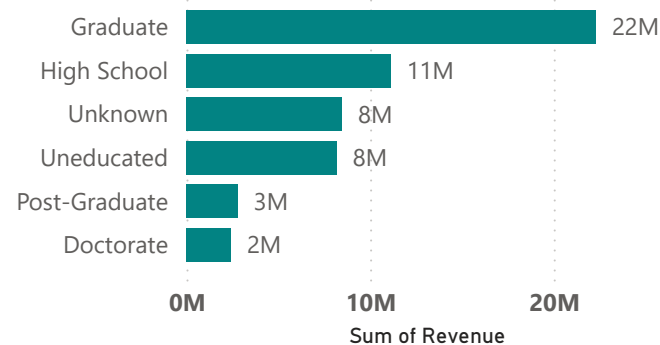
Low

High

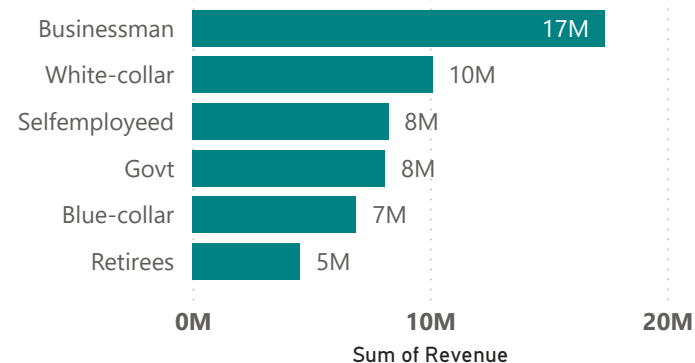
F

M

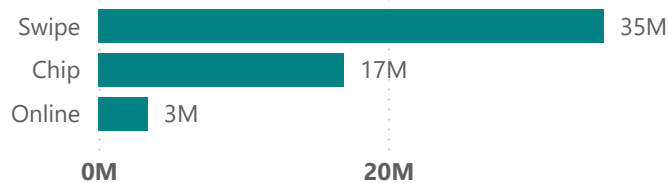
Revenue by Education Level



Revenue by Customer Job



Revenue by Use Chip



Q4

Q3

Q2

Q1

Week_Start_Date

All

Card_Category	Sum of Revenue	Sum of Total_Trans_Amt	Sum of Interest_Earned
Blue	46139418	36957875	6495908
Silver	5586334	4586746	812083
Gold	2454073	2024078	373785
Platinum	1135608	953314	161629
Total	55315433	44522013	7843405

Total Interest

7.84M

Amount

45M

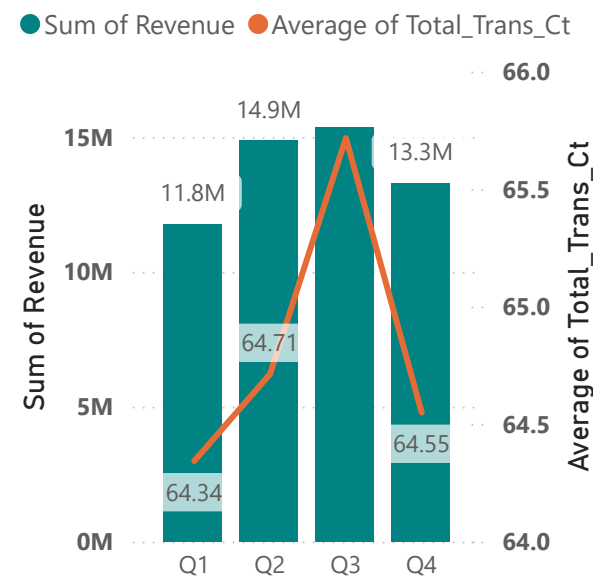
Count

656K

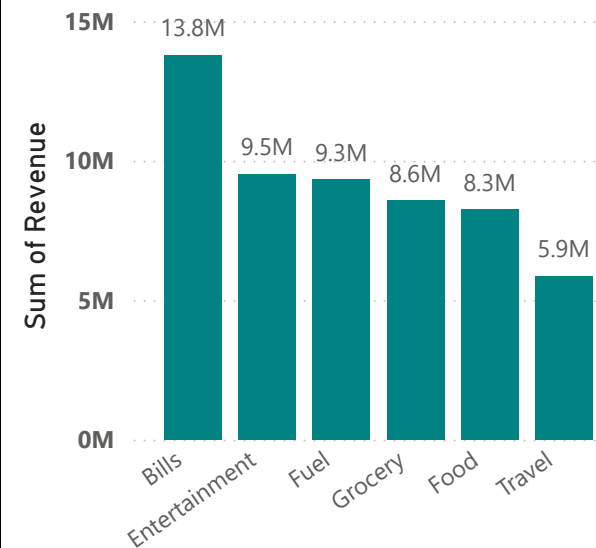
Revenue

55M

QTR Revenue and Total Trans Count



Revenue by Expenditure Type



Revenue by Card Category

