


# TOPON Reseller Onboarding Kit



# Congratulations!

Congratulations! Your application to become a TOPON reseller has been accepted.

This document is a brief guide for how to sign into your new account on the TOPON reseller website: <https://shop.topon.app>

**IMPORTANT:** Please ensure your login username, password, and secret key are kept securely in order to prevent unauthorized access to your account.



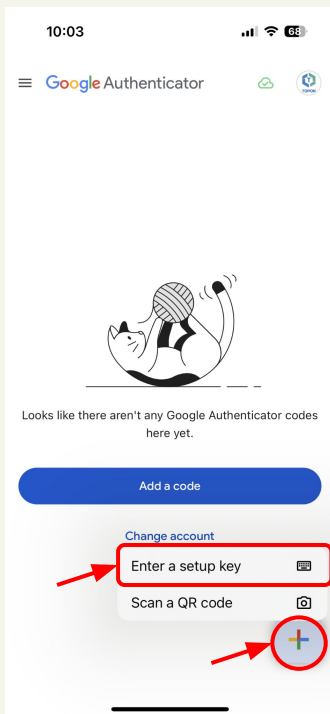
# First, set up 6-digit OTP in Google Authenticator...

1. Install the Google Authenticator app on your phone.

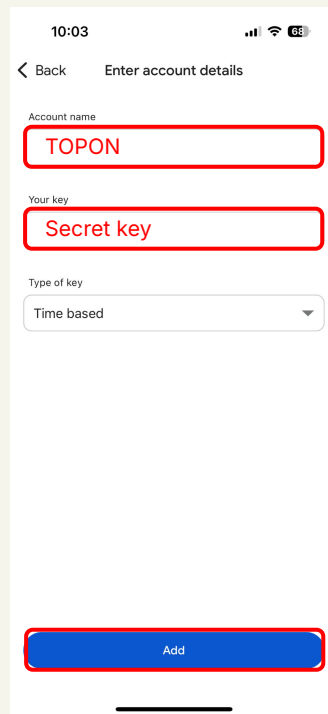
Link: [iPhone](#) / [Android](#)



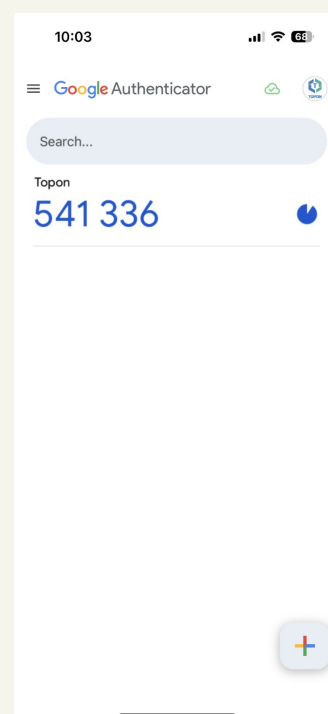
2. Add a code by selecting the “+” button and pressing “Enter a setup key”.



3. Type “TOPON” for account name and enter the “Secret key” we provided by email. Select “Time based” and click “Add”.




4. After clicking “Add”, OTP should be generated, as shown in the picture below.




# Next, sign into your account...

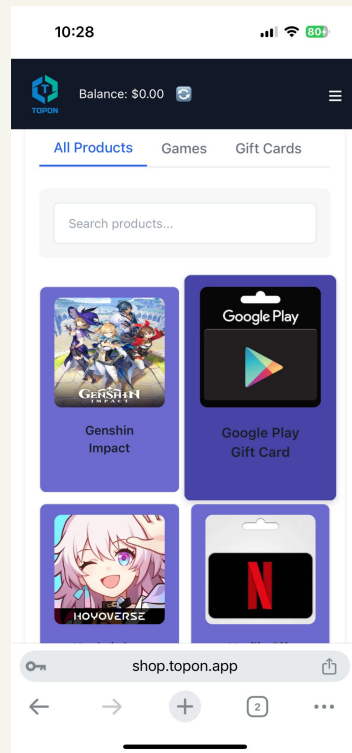
1. Go to the reseller website at <https://shop.topon.app/login> and enter your email and password



2. Enter 6-digit OTP from Google Authenticator app.



3. You're now signed in!





# Thank you!

## And let's start our journey together!

Contact: Chris  
[chris@topon.app](mailto:chris@topon.app)