

**CSI LO-CCMAG20e REPLACEMENT PARTS LIST**

TEL: 718-392-9000  
FAX: 718-392-8944

5460 46TH STREET  
MASPETH, NY 11378


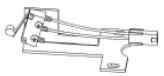


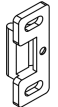
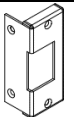

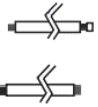

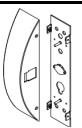
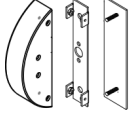


IMAGE	PART NUMBER	DESCRIPTION	NET	MSRP
<b>EXTERIOR TRIM</b>				
	<b>LOCC-ET1</b>	Full Exterior Trim with Lifter Operation and Removable Core Cylinder. Handing Needed : LHR or RHR	1,082.05	1,615.00
	<b>LOCC-SSA1</b>	Solenoid Assembly Kit - Includes the Micro Switch	170.85	255.00
	<b>LOCC-LK1</b>	Lifter Kit	63.65	95.00
	<b>LOCC-PZ1</b>	Replacement Piezo with Connector	43.55	65.00
	<b>LOCC-CPK</b>	Cylinder Protector Kit Available in 676 & 630	46.90	70.00
	<b>LOCC-UG-HS</b>	UG Exterior Trim Handle Stopper	33.50	50.00
<b>ELECTROMAGNETIC LOCK</b>				
	<b>LOCC-EM1</b>	Electromagnetic Lock with Bond Sensor and Door Position Switches	646.55	965.00
	<b>LOCC-AA1</b>	Armature Assembly	184.25	275.00
	<b>LOCC-BS1</b>	Bond Sensor	26.80	40.00
	<b>LOCC-WH1</b>	Magnet Wire Harness (6 Conductor, 4 2-Pin Molex Connectors)	56.95	85.00

# CSI LO-CCMAG20e REPLACEMENT PARTS LIST



TEL: 718-392-9000  
FAX: 718-392-8944

5460 46TH STREET  
MASPETH, NY 11378




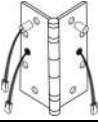









IMAGE	PART NUMBER	DESCRIPTION	NET	MSRP
<b>EXIT DEVICE</b>				
	<b>LOCC-EDA1</b>	Full Device Assem., with Covers (RHR / LHR)	2,649.85	3,955.00
	<b>LOCC-ED1</b>	Full Device Assem., No Covers (RHR/LHR)	2,241.15	3,345.00
	<b>LOCC-EDA2</b>	Full Device Assem., with Covers, No Mag Rel (RHR/LHR)	2,425.40	3,620.00
	<b>LOCC-ED2</b>	Full Device Assem., No Covers, No Mag Rel (RHR/LHR)	2,016.70	3,010.00
	<b>LOCC-LPS1</b>	Latch Position Switch	247.90	370.00
	<b>LOCC-LPS-SPS</b>	Latch Position Switch Spring Set	46.90	70.00
	<b>LOCC-RSA</b>	Rear Switch Array	261.30	390.00
	<b>LOCC-ST1</b>	Strike	140.70	210.00
	<b>LOCC-SC1</b>	Strike Cover with Return	123.95	185.00
	<b>LOCC-SC2</b>	Strike Cover, No Return	103.85	155.00
	<b>LOCC-DHS</b>	Door Side Wire Harness (6 Conductor, 1 6 Pin Molex Connector) & Power Supply Side Wire Harness (8 Conductor, 2 Molex Connectors on One Side)	90.45	135.00
	<b>LOCC-ES1</b>	Electric Strike for Use with AO Models	723.60	1,080.00
	<b>LOCC-BMK</b>	Big Momma Kit	231.15	345.00
	<b>LOCC-LMK</b>	Little Momma Kit	127.30	190.00
	<b>LOCC-BRK</b>	Exit Device Brackets	43.55	65.00
	<b>LOCC-EDC</b>	Exit Device Cover	77.05	115.00

# CSI LO-CCMAG20e REPLACEMENT PARTS LIST



TEL: 718-392-9000  
FAX: 718-392-8944

5460 46TH STREET  
MASPETH, NY 11378

IMAGE	PART NUMBER	DESCRIPTION	NET	MSRP
<b>POWER SUPPLY &amp; ELECTRIFIED HINGE</b>				
	<b>PS-114HA</b>	Complete Power Supply	1,112.20	1,660.00
	<b>PS-114P-B1</b>	Power Supply (PS-114) Board, Transformers and Wires	911.20	1,360.00
	<b>PS-114P-RB6</b>	Power Supply Relay Only	90.45	135.00
	<b>EH5045-630-8-HA1</b>	Electrified Hinge Handing Needed : LHR(RH) or RHR(LH)	432.15	645.00
<b>HARDWARE BAGS</b>				
	<b>LOCC-BAGA</b> (lock side Hardware Bag)	Pan Head Socket Cap(4), Flat Head 10-32 1" PH(4), 10-32 Hex Nuts(2), 8-32 1/2" Security Screw(4) & 8-32 1" Security Screw(1)	13.40	20.00
	<b>LOCC-BAGB</b> (hinge side Hardware Bag)	10-24 3/4" Security Screw(2), Pan Head Socket Cap(2) & 8-32 1/2" Security Screw(4)	10.05	15.00
	<b>LOCC-BAGC</b> (Exit Device Hardware Bag)	Pan Head 10-32 1/2" PH(2)	6.70	10.00
	<b>LOCC-BAGD</b> (Strike Hardware Bag)	8-32 x 3/4" Flat Security Screw(4), 1/4-20 x 3/4" Pan Security Screw(2), 10-32 x 3/4" Flat Security Screw(1)	10.05	15.00
	<b>LOCC-BAGE</b> (Magnet Hardware Bag)	10-32x 3/4" Flat Head Security Screw(8), 1/4-20 x 1/2" Hex Washer Screws (6)	10.05	15.00
<b>REPLACEMENT PARTS SPECIFIC TO MOTT HAVEN &amp; ALBANY HOUSES</b>				
	<b>LOCC-ETS</b>	Full Trim with Spindle Operation Handing Needed : LHR or RHR We Recommend Changing to LOCC-ET1	1,082.05	1,615.00
	<b>LOCC-EDAS</b>	Full Exit Device Assembly. Covers Included Handing Needed : LHR or RHR We Recommend Changing to LOCC-EDA1	2,649.85	3,955.00
	<b>LOCC-EDS</b>	Full Exit Device Assembly. Covers Not Included Handing Needed : LHR or RHR We Recommend Changing to LOCC-EDA1	2,241.15	3,345.00
	<b>LOCC-LPSS</b>	Latch Position Switch	214.40	320.00
	<b>LOCC-SP1</b>	Spindle	40.20	60.00