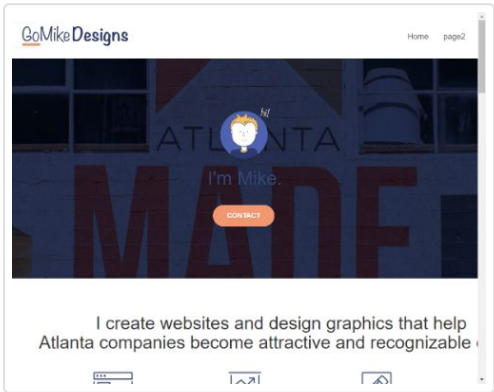




Performance

Values are estimated and may vary. The [performance score is calculated](#) directly from these metrics. [See calculator.](#)

 0–49 50–89 90–100



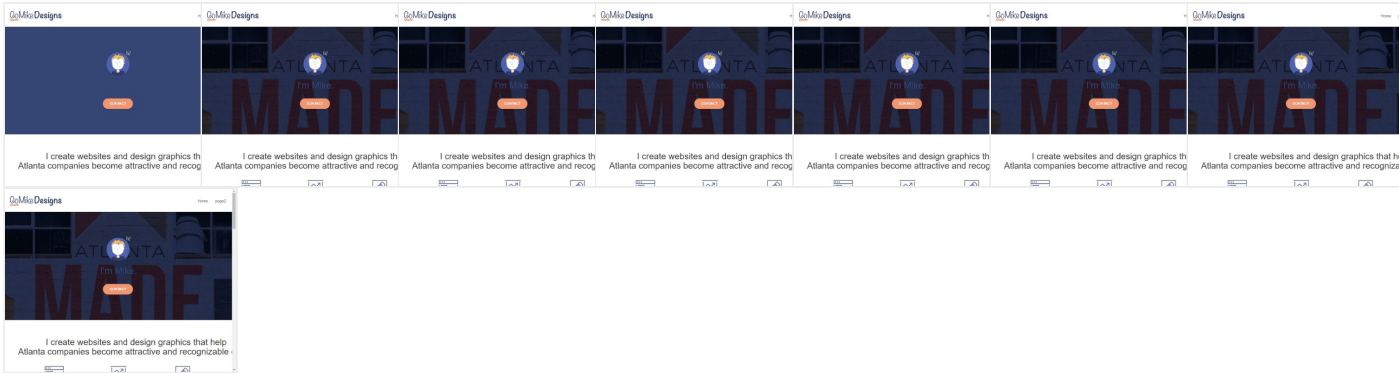
METRICS

Expand view

First Contentful Paint 0.9 s	Largest Contentful Paint 2.1 s
Total Blocking Time 0 ms	Cumulative Layout Shift 0
Speed Index 0.9 s	





View Treemap

View Original Trace



Show audits relevant to: All [FCP](#) [LCP](#) [TBT](#) [CLS](#)

OPPORTUNITIES

Opportunity	Estimated Savings
 Serve images in next-gen formats	18.20s 
 Efficiently encode images	14.00s 

▲ Properly size images	3.64s	▼
Eliminate render-blocking resources	0.68s	▼
Preload Largest Contentful Paint image	0.37s	▼
Enable text compression	0.20s	▼

These suggestions can help your page load faster. They don't [directly affect](#) the Performance score.

DIAGNOSTICS

▲ Avoid enormous network payloads — Total size was 32,758 KiB	▼
▲ Ensure text remains visible during webfont load	▼
▲ Image elements do not have explicit width and height	▼
▲ Page prevented back/forward cache restoration — 1 failure reason	▼
○ Avoid chaining critical requests — 9 chains found	▼
○ Keep request counts low and transfer sizes small — 26 requests • 32,758 KiB	▼
○ Largest Contentful Paint element — 2,090 ms	▼
○ Avoid large layout shifts — 3 elements found	▼
○ Avoid long main-thread tasks — 1 long task found	▼

More information about the performance of your application. These numbers don't [directly affect](#) the Performance score.

PASSED AUDITS (25)	Show
--------------------	------

Captured at Sep 7, 2023, 11:39
AM GMT+1
Initial page load

Emulated Desktop with
Lighthouse 10.3.0
Custom throttling

Single page load
Using Chromium 116.0.0.0 with
devtools