

ITS Market Source

Total Tickets

361K

Completed

356K

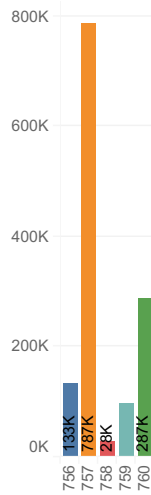
Discard

2.34K

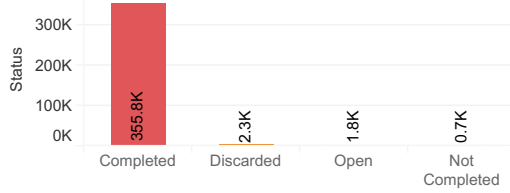
Open

2.72K

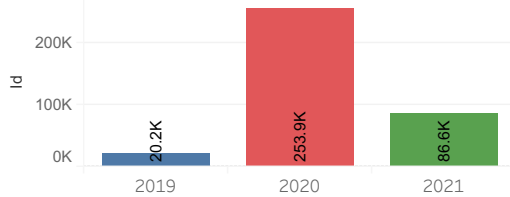
Ageing




Ticket Status



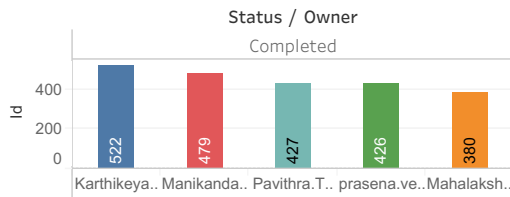
Tickets by Date Range



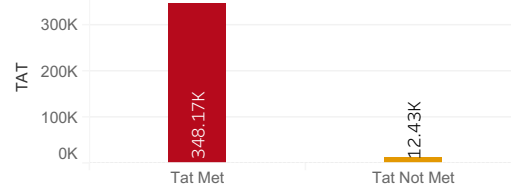
Top 5 owner(Tat Met)



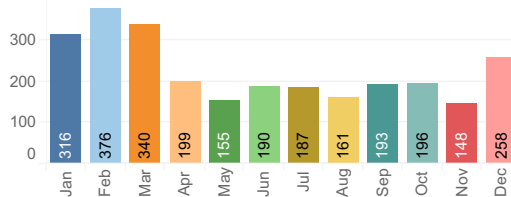
Top 5 owner(Tat Not Met)



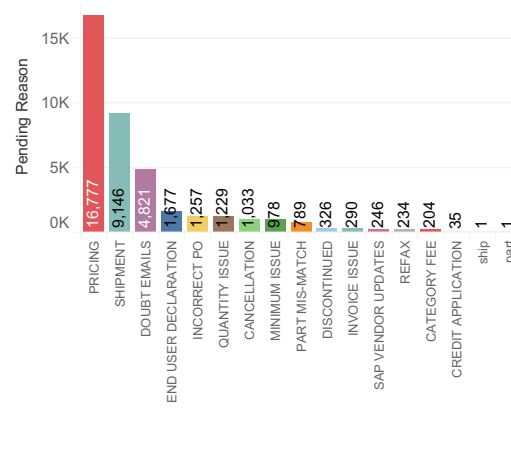
Tat Met vs Tat Not Met



ReOpened Ticket



Pending Reasons



Year

- ☒ 2019
- ☒ 2020
- ☒ 2021

Quarter

- ☒ Q1
- ☒ Q2
- ☒ Q3
- ☒ Q4

Month

- ☒ January
- ☒ February
- ☒ March
- ☒ April
- ☒ May
- ☒ June
- ☒ July
- ☒ August
- ☒ September
- ☒ October
- ☒ November
- ☒ December

Download PowerPoint