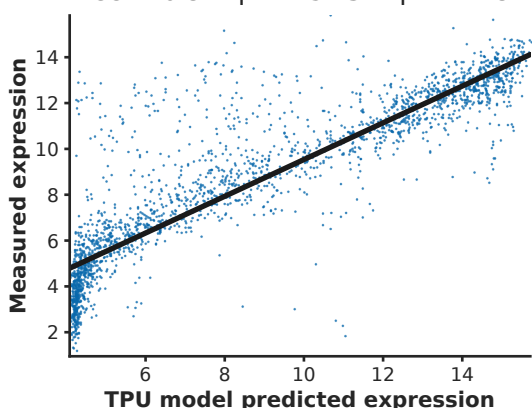
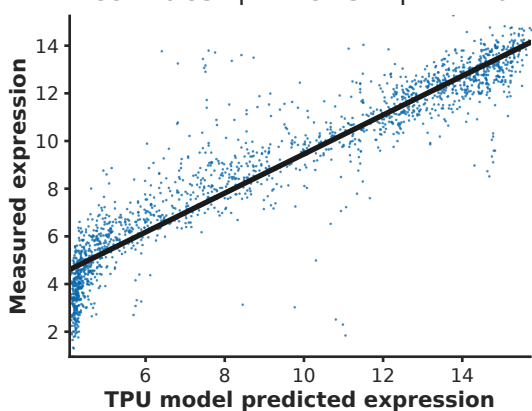


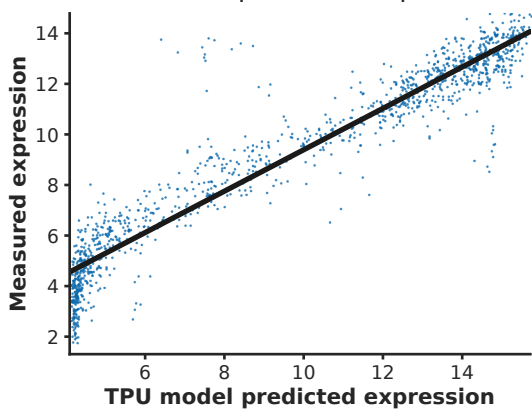
**PCC = 0.877 | P < 5E-324 | N = 2184**



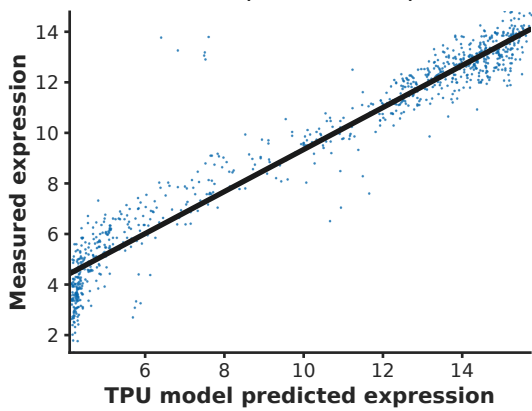
**PCC = 0.937 | P < 5E-324 | N = 1764**



**PCC = 0.951 | P < 5E-324 | N = 1266**



**PCC = 0.965 | P < 5E-324 | N = 852**



**PCC = 0.982 | P = 1.52E-191 | N = 264**

