

---

# Putting Together a Conference Talk: A How To Guide

Presented by:

— **Claudia Maciel**, @coder\_pilot, thecoderpilot.com —

**Vui Nguyen**, @sunfishgurl, sunfishempire.com

---



About Us

# Overview

- 10 Step Guide on Preparing Conference Talk, including how to write a talk proposal
- Final words: encouragement from your speakers!
- Resources & Examples of Talks
- Workshop Portion: (Not Recorded, Optional) - Talk Proposal Reviews


# 10 Step Guide

- Step 1: Consider your audience and talk scope
- Step 2: Talk Proposal
- Step 3: Takeaway Point
- Step 4: Write out an outline
- Step 5: Tips on slides
- Step 6: Tips for demos (if applicable)
- Step 7: Tips for lecture format
- Step 8: Tips for hands on workshops
- Step 9: Tips for online versus in person presenting
- Step 10: Practicing / Handling Nervousness

# Step 1: Audience & Scope



## Step 2: Talk Proposal




After you know your audience, you can pick your topic. What would the audience want to know that you can share with them?

## Step 3: Takeaway Point



## Step 4: Outline



It helps to brainstorm your ideas without having all the details

Easy to add or delete to adjust for the time of your presentations

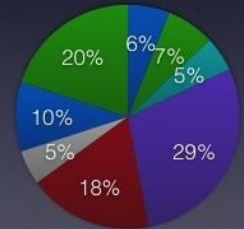
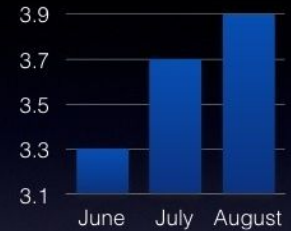


# Step 5: Slides



## QUARTER 3 PERFORMANCE

- The efficiency of our computer chip has increased by 3.6% in last 3 months
- Sold 195,498 more units than nearest competitor in July, now taking 29% market share
- Production problems in factory now overcome leading to 6% increase in units produced
- Cost per unit reduced from 37p to 29p
- Department profit £245,870 in October



## Step 6: Demos



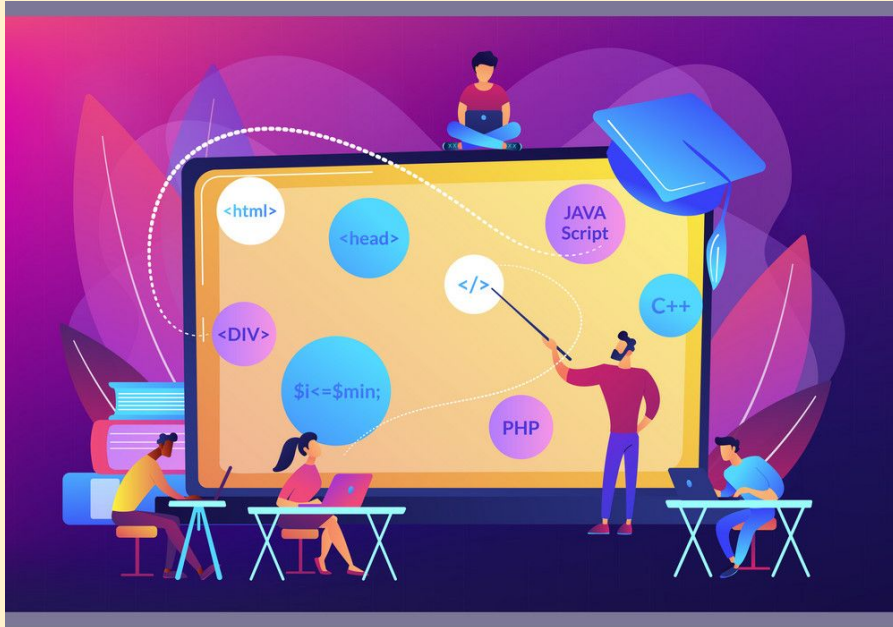
There are multiple ways to incorporate demos into your talk

You can use a recorded demo for time purpose (fast paced demo)

# Step 7: Lecture Format



# Step 8: Hands on Workshops



In my opinion this is the hardest to wing it on but the most rewarding for the participants if they can walk away with something to show at the end.

## Step 9: Online vs In Person



# Step 10: Nervous & Practicing



It's ok to be nervous

Practice

Time yourself when you practice

Audience wants you to succeed

# Encouragement: Don't let fear keep you from speaking

- Fear of making mistakes - even experienced speakers still make mistakes



- The best way to do this is to just do it.

# Resources & Examples of Talks

- CFP Resources: <https://www.womenwhocode.com/cfp-resources>
- Women Who Code YouTube channel:  
<https://www.youtube.com/c/WomenWhoCodeGlobal>
- 1st talk of Fall 2021 CFP Speaker Series:
  - <https://youtu.be/dUaw1JM5OoY>
- 20 minute talks:
  - Technical - True or False Enum Talk - <https://youtu.be/ICUv5SX0Bu0>
  - Career Navigation - 360iDev Polyglot Talk - <https://vimeo.com/483223278>
- 40 minute talks:
  - Technical - Jetpack Compose - <https://youtu.be/Ever3VRAKKQ>
- Workshop
  - Building a WatchOS App - <https://youtu.be/oPxlg3Gb9lQ>



**Questions?**