

User's Guide by Vusani Mathoho(14263964)

Emergency Road Service Help web system



Introduction to the Emergency Road Service Help Website

- Emergency road service help is a web based system. The aim of the system is to provide road assistance for customers who are in need of fuel. The system will provides customers with the ability to search for the nearest service center and request for assistance. The petrol attendant can view request and generate invoice. The system is easy to use for all users



About this document

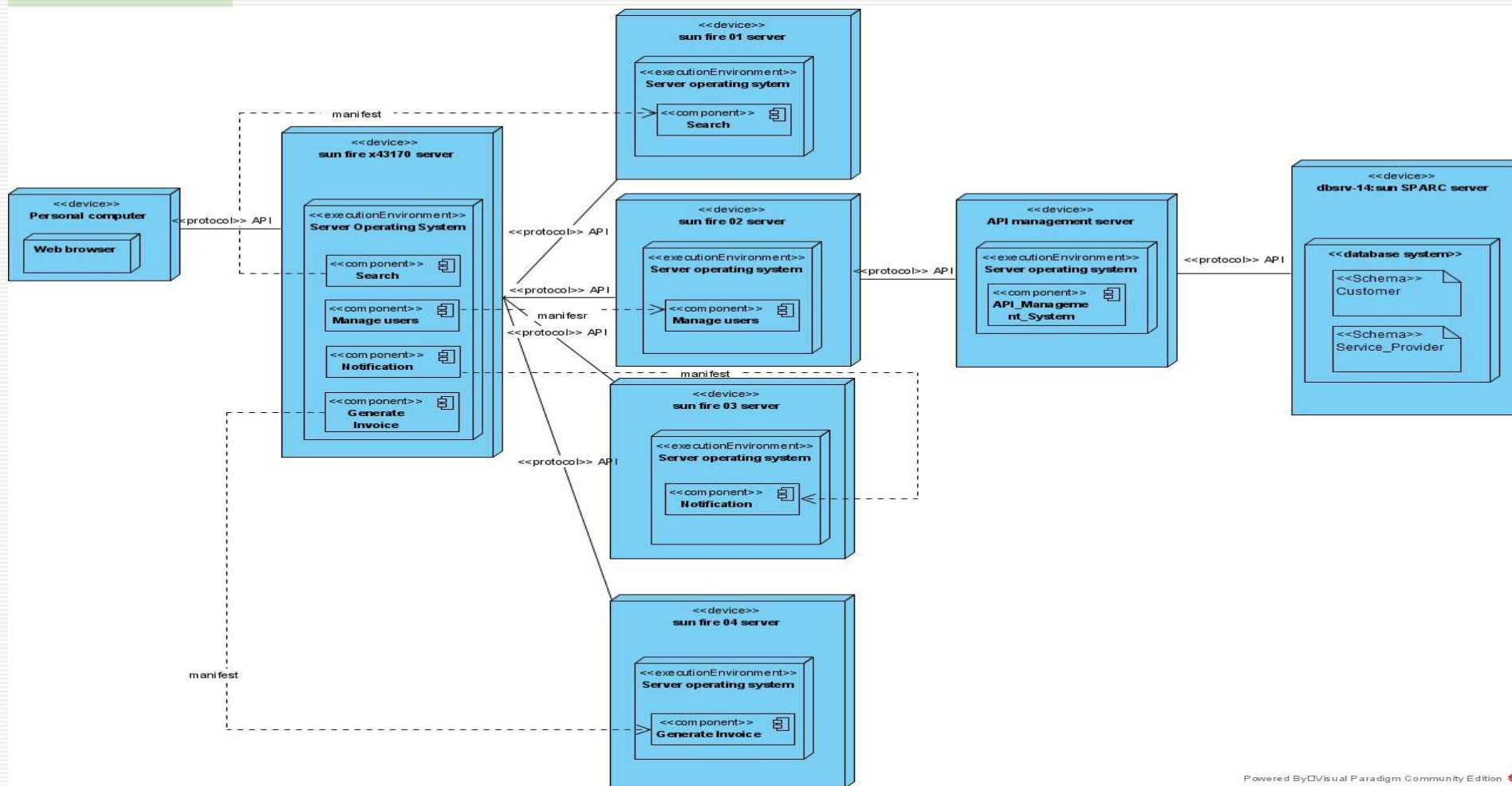
- This manual explains how the system can be used in order to for the system to achieve its purpose and provide service to the users.



Supported web browsers Include

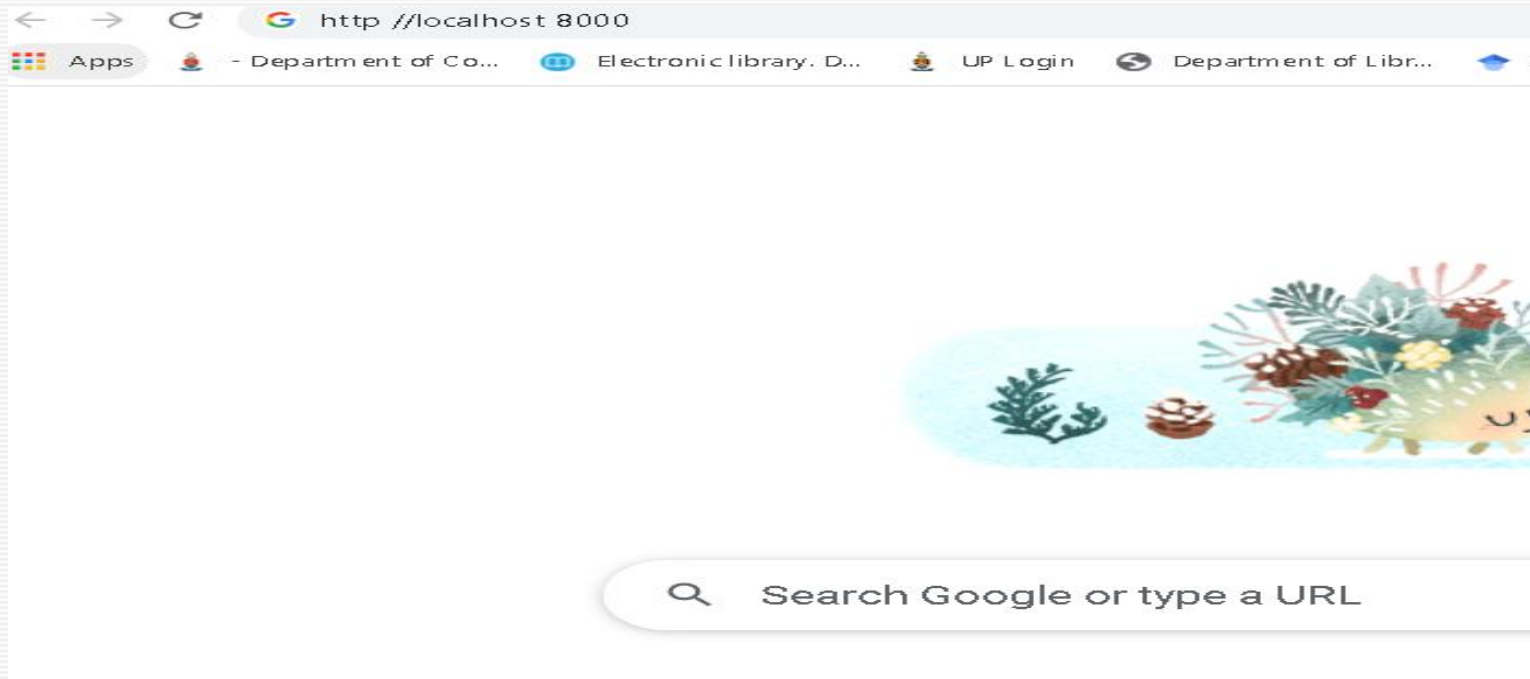
- Microsoft IE8 or greater
- Mozilla Firefox
- Google Chrome

Deployment diagram



Getting started

- ❑ Enter the url on the web browser, the device must be connected to the internet till the end of session. Then click enter.

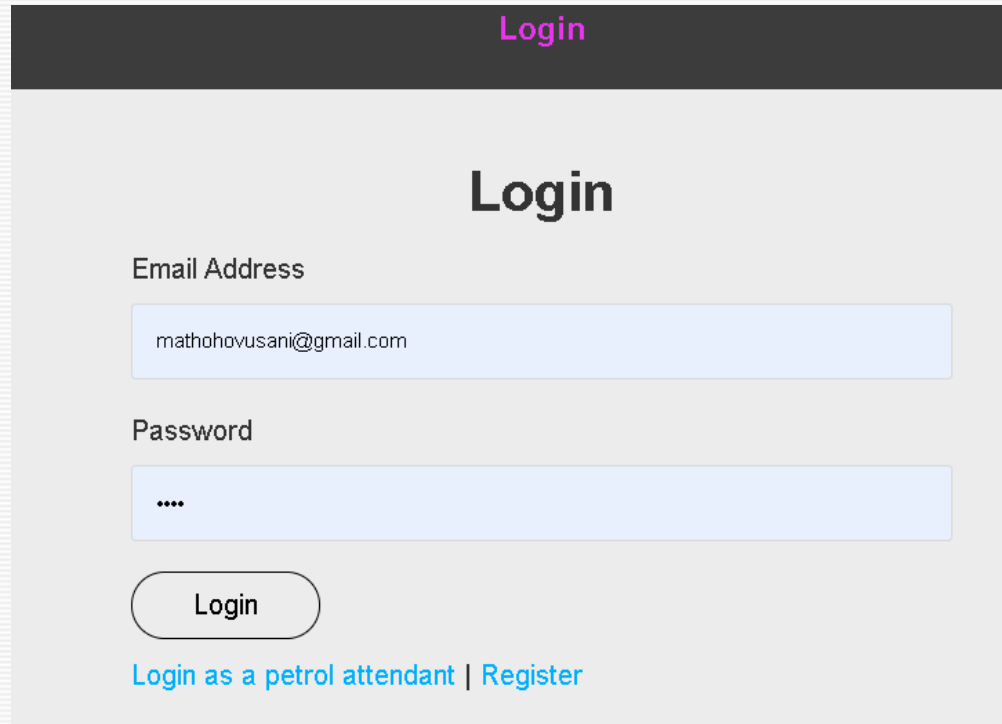


The website consists of the following web pages.

- ☐ Login
- ☐ Login as an attendant
- ☐ Register
- ☐ Search for station
- ☐ View map
- ☐ Send request
- ☐ View request
- ☐ Generate quotes

Login

Enter email and password, then click Login. if you're a first time user click on register and if you're an attendant click login as a petrol attendant.



Login

Login

Email Address

mathohovusani@gmail.com

Password

...

Login

[Login as a petrol attendant](#) | [Register](#)

Register

Enter email, password and confirm password then click register

Register

Email Address

mathohovusani@gmail.com

Password

...

Confirm Password

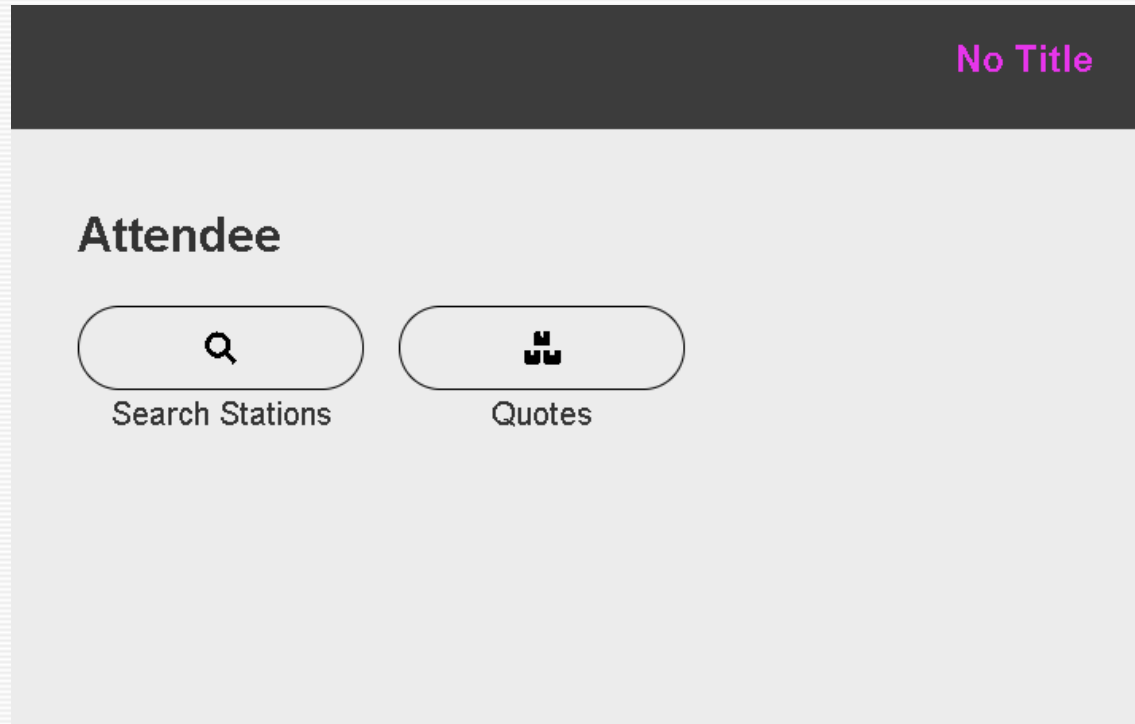
...

Register

[Login](#)

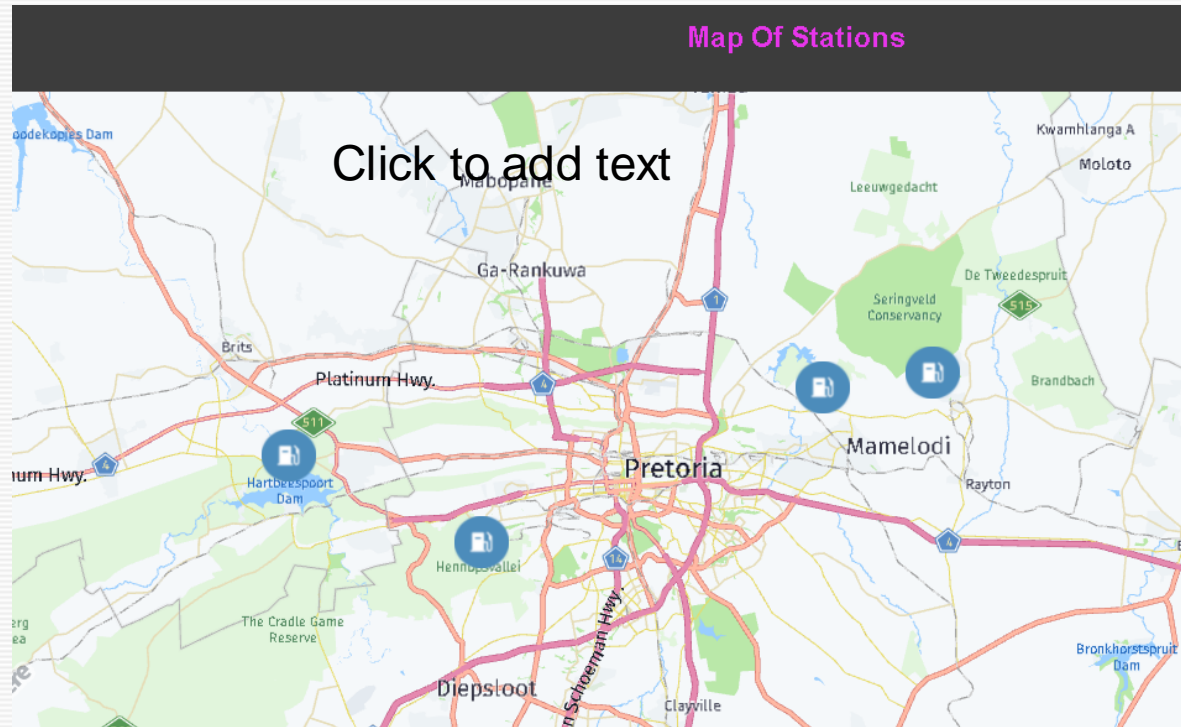
Search for station

Click on search stations search button.



Map


Click on the station closest to you on the map.



Send Request

Enter phone number and litres required.

Map Of Stations



Make Request : Station 4
-25.6968 : 27.8251

Cell Number

Litre

Submit



Quotes

Click on Quotes to view prices.





View Quotes

View quotes per requets

My Quotes

Delivery Fee : 10

Petrol Fee : 20

Create At : 2021-06-20 14:20:18

Delivery Fee : 12

Petrol Fee : 13

Create At : 2021-06-20 14:21:12

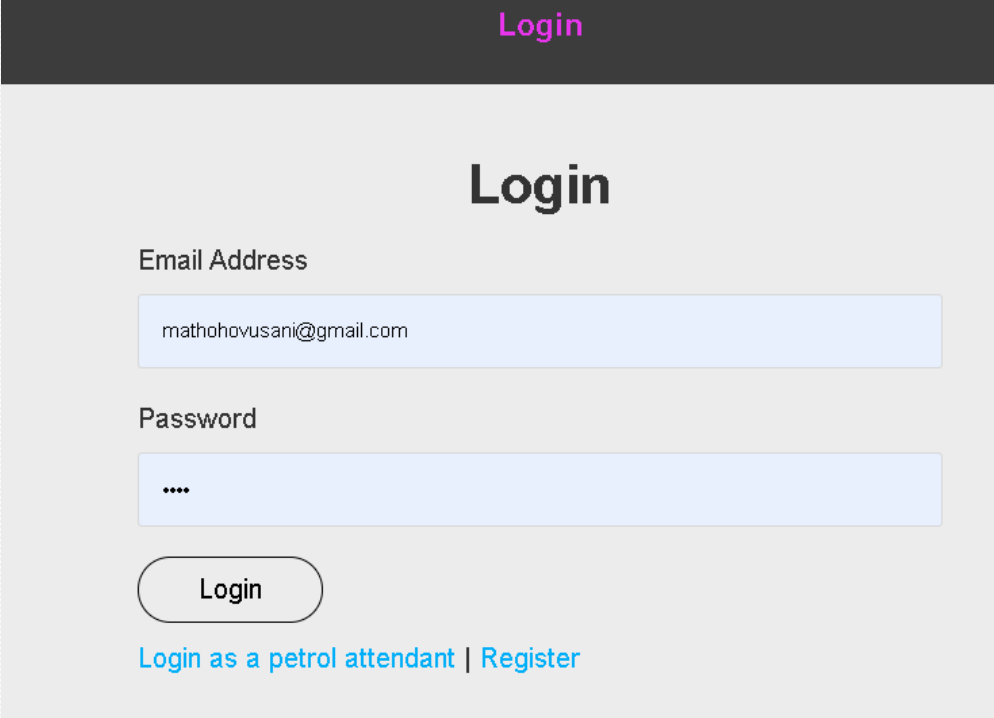
Delivery Fee :

Petrol Fee :

Create At :

Login as attendant

Click login as attendant, enter email and password then click login.



The screenshot shows a login interface with a dark grey header bar containing the word "Login" in pink. Below the header, the word "Login" is centered in a large, bold, black font. Underneath, there are two input fields: "Email Address" with the text "mathohovusani@gmail.com" and "Password" with masked characters "....". A rounded "Login" button is positioned below the password field. At the bottom, there are two links: "Login as a petrol attendant" and "Register", both in blue text.

Login

Login

Email Address

mathohovusani@gmail.com

Password

....

Login

[Login as a petrol attendant](#) | [Register](#)



View request

View and accept requests.

Requests

Litre : 2

Contact Number : 0836203811

Create At : 2021-06-19 22:09:54