

Clean and Analyze Employee Exit Surveys

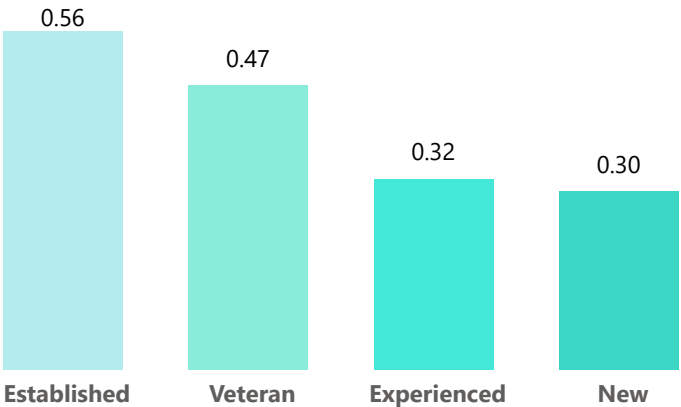
Rate of people who quit their job because of dissatisfaction

Total people quit their job

596

Rate by Category

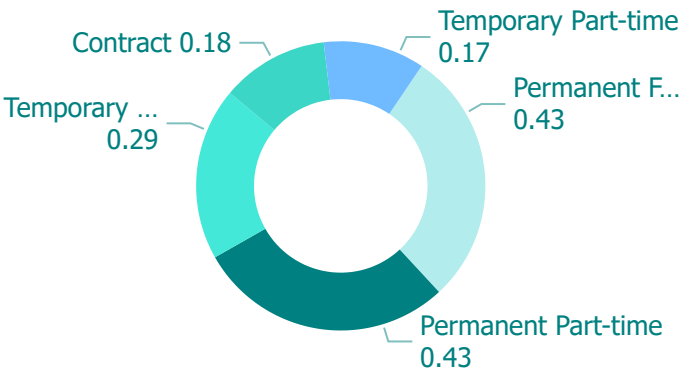
Rate of people who quit their job because of dissatisfaction by categ...



- **New:** Less than 3 years at a company
- **Experienced:** 3-6 years at a company
- **Established:** 7-10 years at a company
- **Veteran:** 11 or more years at a company

Sum of dissatisfied

by employment_status



Select all

Permanent Part-time

Contract

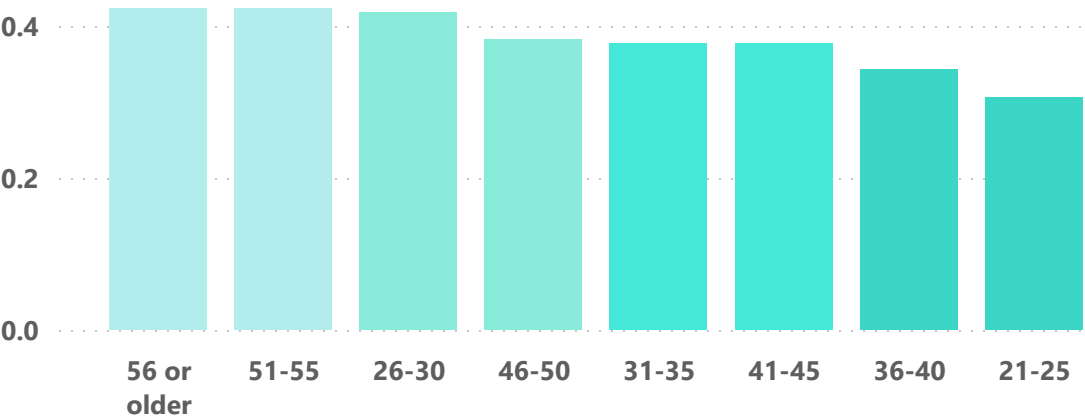
Temporary Full-time

Permanent Full-time

Temporary Part-time

Rate by Age

Rate of people who quit their job because of dissatisfaction by age

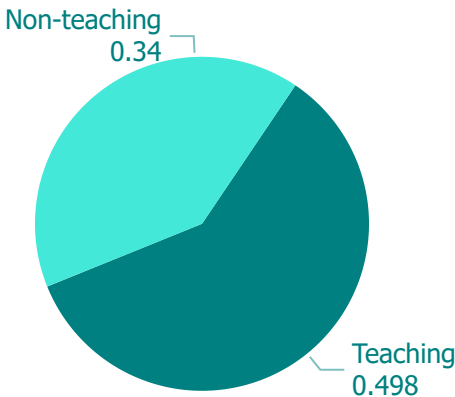


age

- ☐ 21-25
- ☐ 26-30
- ☐ 31-35
- ☐ 36-40
- ☐ 41-45
- ☐ 46-50
- ☐ 51-55
- ☐ 56 or older

Sum of Dissatisfied

Sum of Dissatisfied_ratio by Job_type



Sum of Dissatisfied

Sum of Dissatisfied_ratio_gender by ...

