

BATTLE OF THE NEIGHBORHOODS : CAPSTONE PROJECT

ANALYSIS OF NEWYORK NEIGHBORHOODS TO IDENTIFY AREAS WITH BEST INDIAN RESTAURANTS AND POSSIBILITY TO ESTABLISH ANOTHER FINE DINING RESTAURANT.



INTRODUCTION

This project explores the best location for a new Indian restaurant in the city of New York. The need to find and enjoy Indian cuisine is on the rise. Americans' increase in travel and a generation of young chefs eager to showcase their heritage. This increased American appetite for more authentic flavours of Indian food coincides perfectly with a new generation of Indian chefs who want to do more. The validation of Michelin stars and Beard nominations has brought a new generation of diners into Indian restaurants. Even high-end foodies are opening their minds to Indian food and helping to spread its appeal. Indian foods offer much of what the evolving American palate craves, including fresh fruits and vegetables, legumes, bold flavours and whole milk dairy products. With Americans snacking more than ever and looking for fresh alternatives to packaged products, as well as open to exploring global flavours, we believe our products and brand have an opportunity to take Indian food mainstream. This report explores which neighbourhoods and boroughs of New York City have the most as well as the best Indian restaurants, additionally "Where should we open an Amazing Indian Restaurant?" .

Problem Statement:

- What is / are the best location(s) for Indian cuisine in New York City?
- In what Neighbourhood and/or borough should I open an Indian restaurant to have the best chance of being successful?
- Where would I go in New York City to have the best Indian food?

DATA

In order to answer the above questions, data on New York City neighbourhoods, boroughs to include boundaries, latitude, longitude, restaurants, and restaurant ratings and tips are required. New York City data containing the neighborhoods and boroughs, latitudes, and longitudes will be obtained from the data source: https://cocl.us/new_york_dataset New York City data containing neighbourhood boundaries will be obtained from the data source: <https://data.cityofnewyork.us/City-Government/Borough-Boundaries/tqmj-j8zm> All data related to locations and quality of Indian restaurants will be obtained via the FourSquare API utilized via the Request library in Python.

METHODOLOGY

- Data will be collected from https://cocl.us/new_york_dataset and cleaned and processed into a dataframe.
- FourSquare be used to locate all venues and then filtered by Indian restaurants. Ratings, tips, and likes by users will be counted and added to the dataframe.
- Data will be sorted based on rankings
- Finally, the data be will be visually assessed using graphing from various Python libraries.

Method definition in detail for final Analysis

We used **Geopy** to get the geocodes i.e latitude and longitude of a given location (Because **Geopy** cannot recognize the address like 'Bronx CB 1', we use the first address in the list of Neighbourhood of each location. If it is still not found, the second address will be used.)

We define function to communicate with FourSquare API and get top 100 venues within a radius of 1000 metres for a given latitude and longitude to give us venue id , venue name and category.

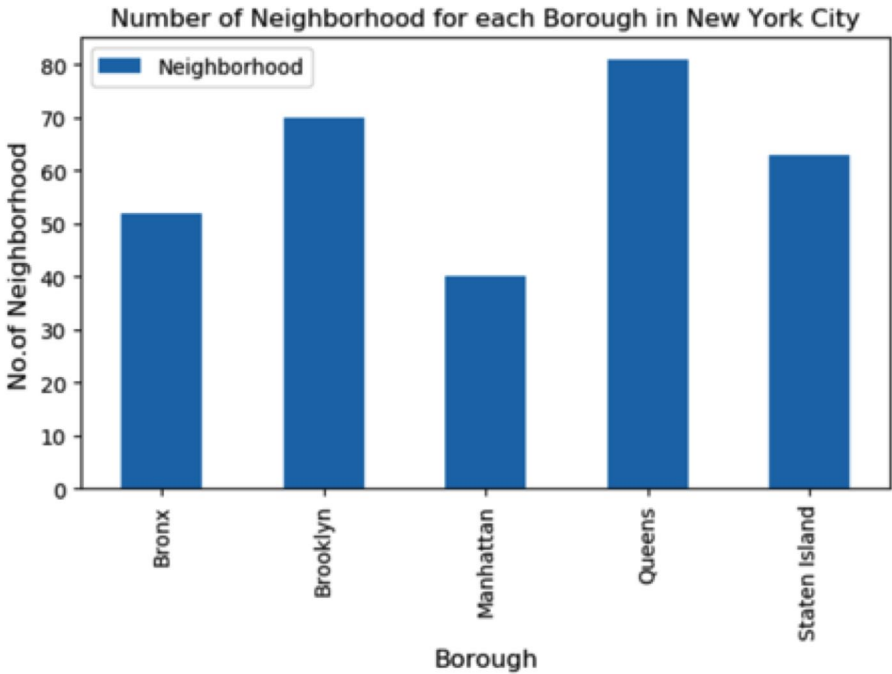


We define function to get venue details like like count , rating , tip counts for a given venue id. This will be used for further analysis and ranking.

We define function to get New york city data " Boroughs, Neighbourhoods along with their latitude and longitude" from url: https://cocl.us/new_york_dataset

	Borough	Neighborhood	Latitude	Longitude
0	Bronx	Wakefield	40.894705	-73.847201
1	Bronx	Co-op City	40.874294	-73.829939
2	Bronx	Eastchester	40.887556	-73.827806
3	Bronx	Fieldston	40.895437	-73.905643
4	Bronx	Riverdale	40.890834	-73.912585

We define the Neighborhoods for each Borough in Newyork City and plot to visualize which Borough have the highest no of Neighborhoods.



We see that Queens has highest number of neighbourhoods.

Now we define the function that will help collect Indian restaurants for each Neighbourhood so that we can further analyse them.

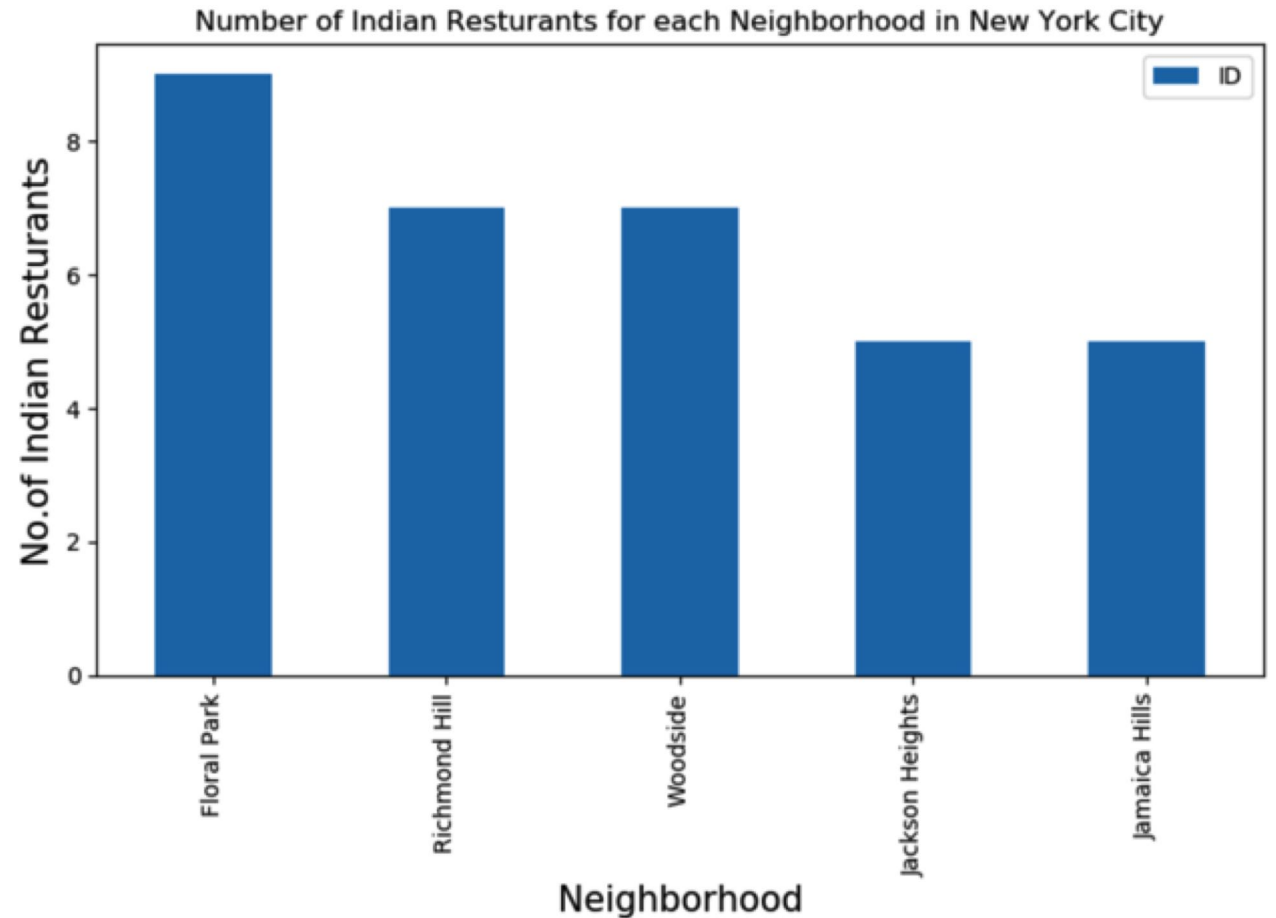
	Borough	Neighborhood	ID	Name
0	Bronx	Riverdale	4c04544df423a593ac83d116	Cumin Indian Cuisine
1	Bronx	Kingsbridge	4c04544df423a593ac83d116	Cumin Indian Cuisine
2	Bronx	Woodlawn	4c0448d9310fc9b6bf1dc761	Curry Spot
3	Bronx	Parkchester	4c194631838020a13e78e561	Melanies Roti Bar And Grill
4	Bronx	Spuyten Duyvil	4c04544df423a593ac83d116	Cumin Indian Cuisine

We got 153 Indian Restaurants across New York City. We will further define them by no. of restaurants in each Borough and plot a chart. We see that Queens has the largest number of Indian restaurants



Further analyzing the number of Indian restaurants by neighborhoods. We can see that Floral park has the maximum no. of 9 restaurants.

	Borough	Neighborhood	ID	Name
103	Queens	Floral Park	527ffc0811d2d329d5e49abd	Jackson Diner
104	Queens	Floral Park	4b647b56f964a520c4b62ae3	Usha Foods & Usha Sweets
105	Queens	Floral Park	4b787c49f964a5209cd12ee3	Santoor Indian Restaurant
106	Queens	Floral Park	4e4e3e22bd4101d0d7a5c2d1	Kerala Kitchen
107	Queens	Floral Park	4c0c01e0bbc676b00d6b4cd5	Mumbai Xpress
108	Queens	Floral Park	4c76ff35a5676dcb72671721	Flavor Of India
109	Queens	Floral Park	4df0f39dd4c04d0392c853ea	Sagar Chinese
110	Queens	Floral Park	571af96a498e9e392d8d3786	Namaste Authenic Indian Cuisine
111	Queens	Floral Park	51d84192498ea979a3c4f13d	Sunshine Grill & Restaurant



Now we will get the ranking of each restaurant for further analysis by defining the function for Tips, Likes, Rating etc.

Defining the function to get the restaurant with maximum likes, Rating and Tips.

Max Likes			Max Rating			Max Tips		
Borough	Manhattan		Borough	Manhattan		Borough	Manhattan	
Neighborhood	Midtown		Neighborhood	Tribeca		Neighborhood	Midtown	
ID	49d91c12f964a520015elfe3		ID	4bbb9dbded7776b0elad3e51		ID	49d91c12f964a520015elfe3	
Name	The Kati Roll Company		Name	Tamarind TriBeCa		Name	The Kati Roll Company	
Likes	819		Likes	566		Likes	819	
Rating	9		Rating	9.2		Rating	9	
Tips	257		Tips	141		Tips	257	
Name: 43, dtype: object			Name: 45, dtype: object			Name: 43, dtype: object		

	Neighborhood	Average Rating
0	Astoria	9.200000
71	Sunnyside	9.200000
75	Tribeca	9.200000
5	Blissville	9.200000
11	Civic Center	9.200000
47	Midtown	9.000000
48	Midtown South	9.000000
30	Gramercy	8.866667
66	Roosevelt Island	8.700000
53	North Side	8.700000

Analysing the neighbourhood with maximum average rating of Indian restaurants.

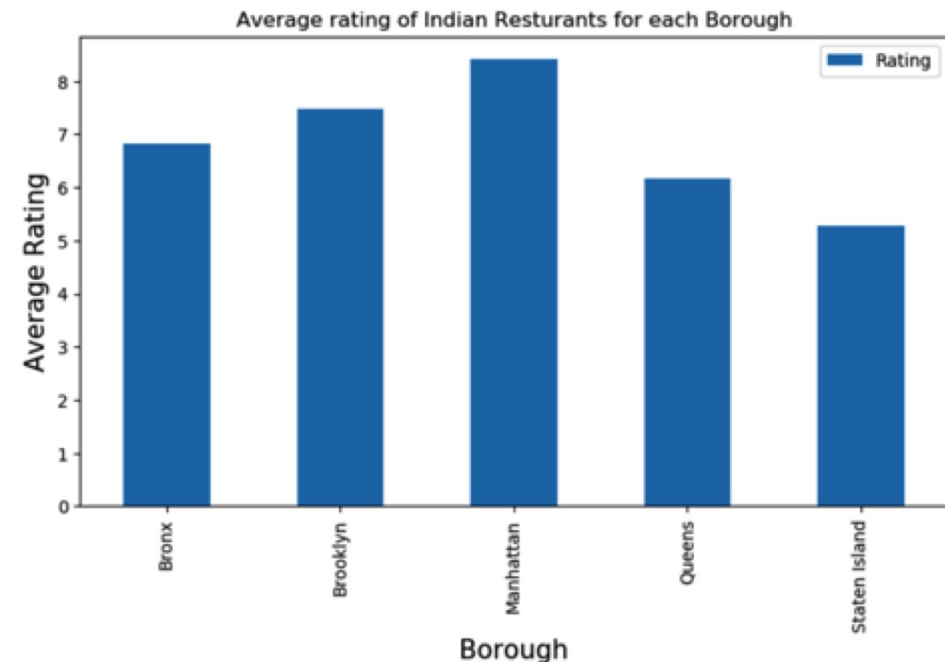
Analysing the Borough with maximum average rating of Indian restaurants.

We can see that Manhattan has the maximum Avg rating among all the Boroughs.

Which leads us to believe that Manhattan would be the best place for:

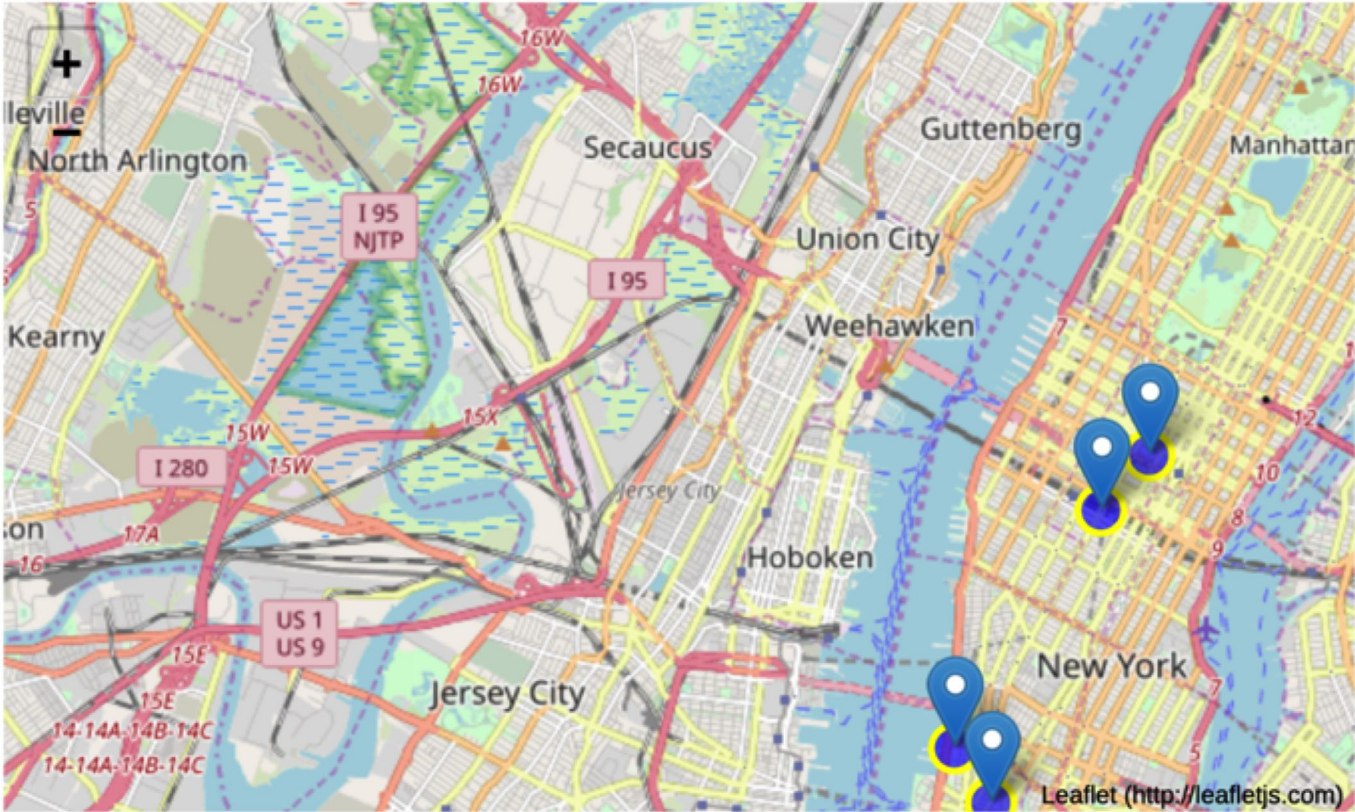
1. Potential new fine dining restaurant.
2. It would also be the best place for fine Indian Cuisine.
3. It would be a good location for someone who wants to move and stay to enjoy good Indian food.

	Borough	Average Rating
2	Manhattan	8.414706
1	Brooklyn	7.478571
0	Bronx	6.812500
3	Queens	6.155844
4	Staten Island	5.266667

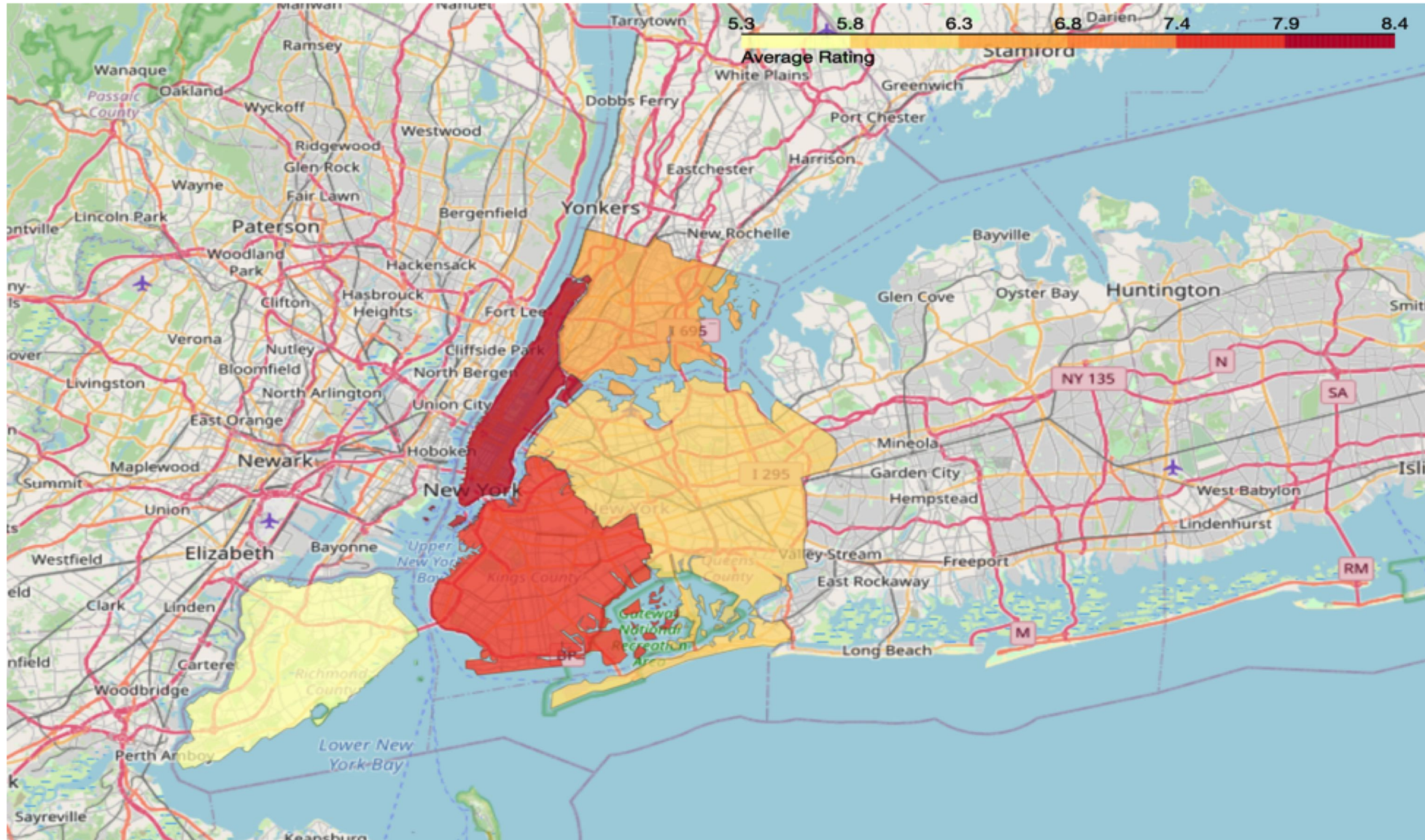


We will now further define and consider all the neighbourhoods with average rating greater or equal 9.0 to visualize on map and combine this dataset to original New York data to get longitude and latitude.

	Borough	Neighborhood	Latitude	Longitude	Average Rating
0	Queens	Astoria	40.768509	-73.915654	9.2
1	Queens	Blissville	40.737251	-73.932442	9.2
2	Manhattan	Civic Center	40.715229	-74.005415	9.2
3	Manhattan	Midtown	40.754691	-73.981669	9.0
4	Manhattan	Midtown South	40.748510	-73.988713	9.0
5	Queens	Sunnyside	40.740176	-73.926916	9.2
6	Staten Island	Sunnyside	40.612760	-74.097126	9.2
7	Queens	Sunnyside	40.740176	-73.926916	9.2
8	Staten Island	Sunnyside	40.612760	-74.097126	9.2
9	Queens	Sunnyside	40.740176	-73.926916	9.2
10	Staten Island	Sunnyside	40.612760	-74.097126	9.2
11	Queens	Sunnyside	40.740176	-73.926916	9.2
12	Staten Island	Sunnyside	40.612760	-74.097126	9.2
13	Manhattan	Tribeca	40.721522	-74.010683	9.2



Now that we have visualized the Neighbourhoods. Lets Visualize Boroughs based on average Rating



FINAL ANALYSIS

Discussion & Conclusion

The best locations for good Indian cuisine based on the ratings and Tips are :

- Blissville (Queens),
- Civic Center (Manhattan),
- Astoria (Queens),

They are some of the best neighbourhoods for fine dining Indian cuisine.

The potential opportunity in future will be Manhattan as it seems to be growing and has considerable presence of good Indian restaurants. Based on the highest rating it is the area with the maximum fine and highly rated good Indian cuisine restaurants.

The least favourable location will be Staten Island as it ranks last in average rating of Indian Restaurants.

Limitations

The above Analysis and ranking is completely based on Four square based rating of restaurants the actual accuracy depends on the accuracy of data provided by FourSquare and physical analysis of the locations.



Discussion & Conclusion:

The best locations based on the ratings and Tips are Blissville(Queens), Civic Center(Manhattan), Astoria(Queens), they are some of the best neighborhoods for fine dining indian cuisine.

The least favorable location will be Staten Island as it ranks last in average rating of Indian Restaurants. The potential opportunity in future will be Manhattan as it seems to be growing and has considerable presence of good Indian restaurants.

Limitations The above Analysis and ranking is completely based on Four square based rating of restaurants the actual accuracy depends on the accuracy of data provided by FourSquare and physical analysis of the locations.