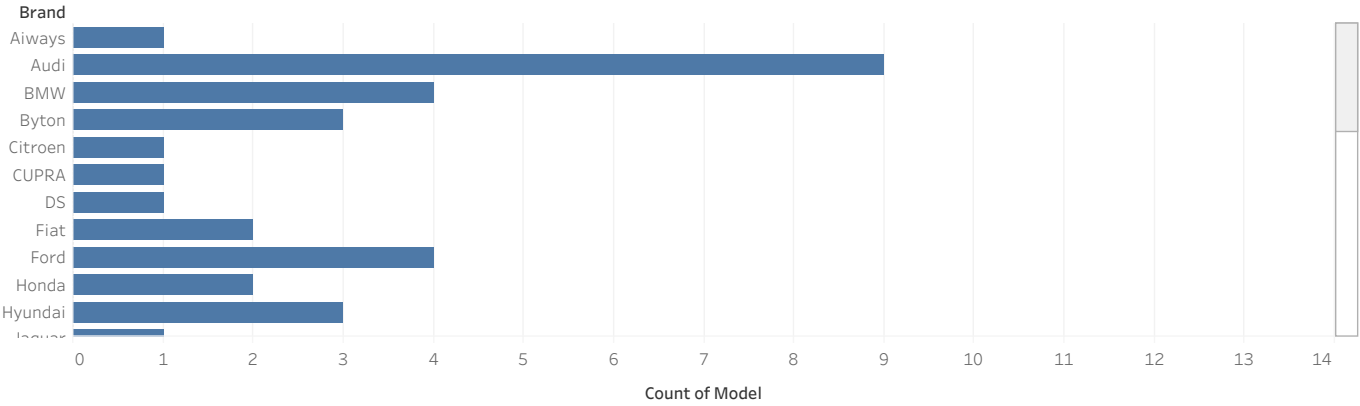
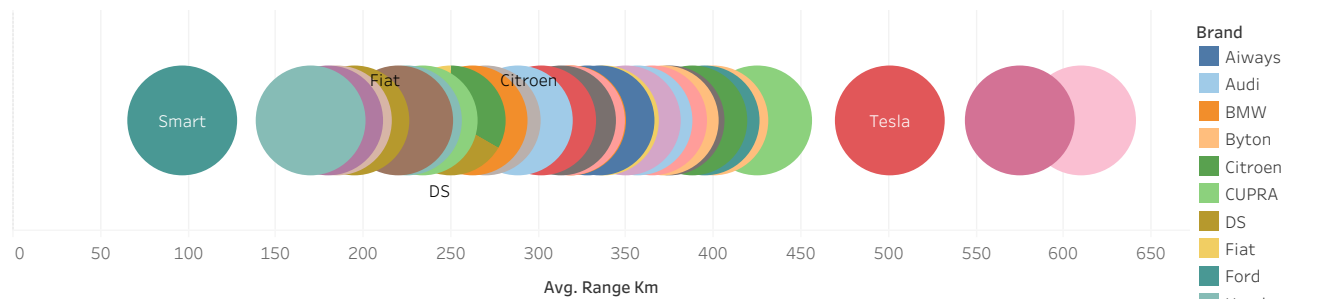


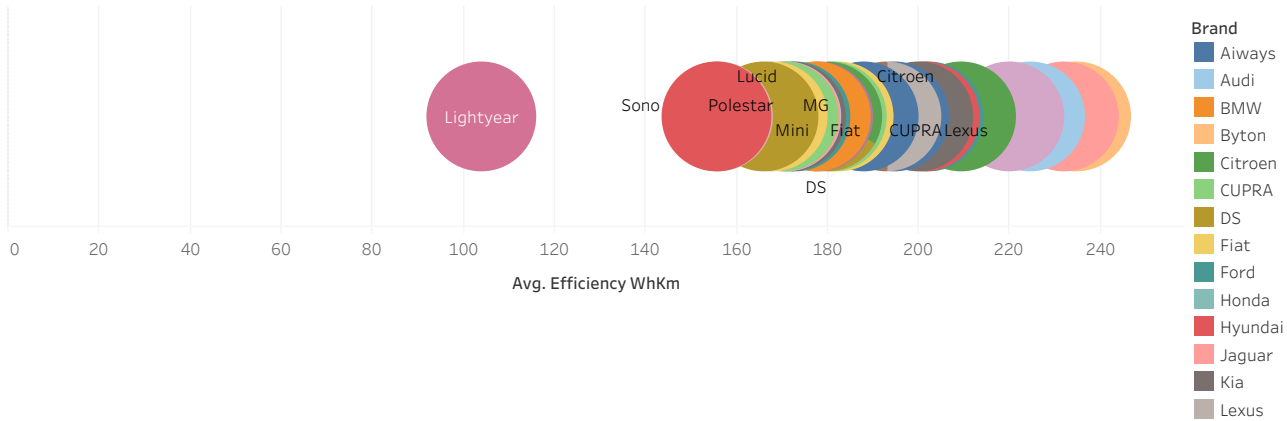
brand vs model	average range of each brand	avg efficieny	brand vs capacity	brand vs topspeed	total summary
----------------	-----------------------------	---------------	-------------------	-------------------	---------------



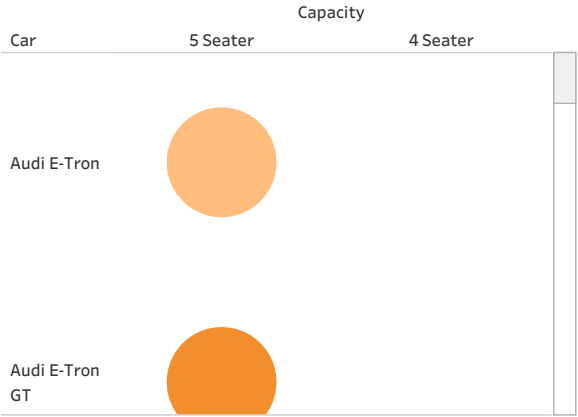
brand vs model	average range of each brand	avg efficieny	brand vs capacity	brand vs topspeed	total summary
----------------	-----------------------------	---------------	-------------------	-------------------	---------------



brand vs model	average range of each brand	avg efficieny	brand vs capacity	brand vs topspeed	total summary
----------------	-----------------------------	---------------	-------------------	-------------------	---------------

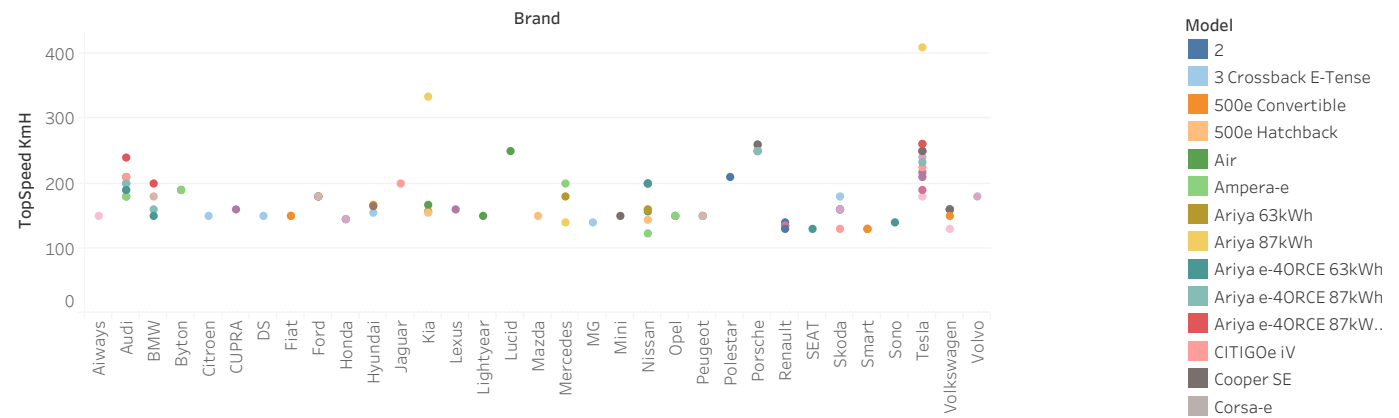


brand vs model	average range of each brand	avg efficieny	brand vs capacity	brand vs topspeed	total summary
----------------	-----------------------------	---------------	-------------------	-------------------	---------------



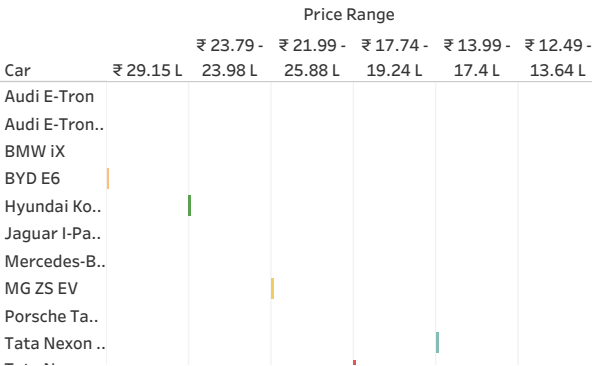
- Price Range
- ₹ 1 Cr
  - ₹ 1.5 Cr
  - ₹ 1.8 Cr
  - ₹ 1.01 - 1.19 Cr
  - ₹ 1.06 - 1.12 Cr
  - ₹ 1.16 Cr
  - ₹ 12.49 - 13.64 L
  - ₹ 13.99 - 17.4 L
  - ₹ 17.74 - 19.24 L
  - ₹ 21.99 - 25.88 L
  - ₹ 23.79 - 23.98 L
  - ₹ 29.15 L

brand vs model	average range of each brand	avg efficiency	brand vs capacity	brand vs topspeed	total summary
----------------	-----------------------------	----------------	-------------------	-------------------	---------------



brand vs model	average range of each brand	avg efficieny	brand vs capacity	brand vs topspeed	total summary
----------------	-----------------------------	---------------	-------------------	-------------------	---------------

Bar Chart for EV Car ModelsSheet 1



Dashboard 1

EV Car Distribution by Vehicle TypeSheet 2

