

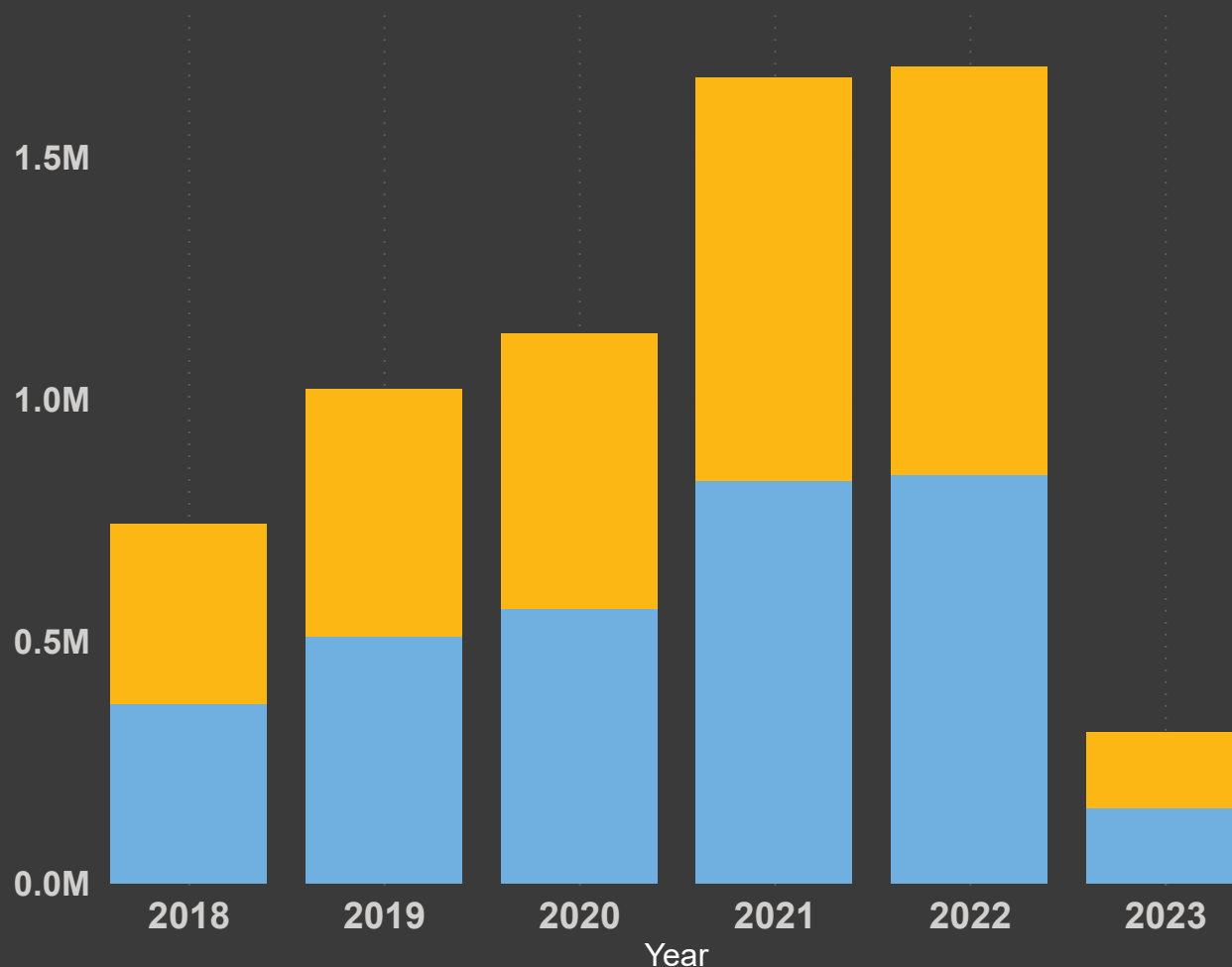


Opening Price Closing Price

3.28M 3.28M

TCS Market Summary

● Sum of Tata Open ● Sum of Tata Close

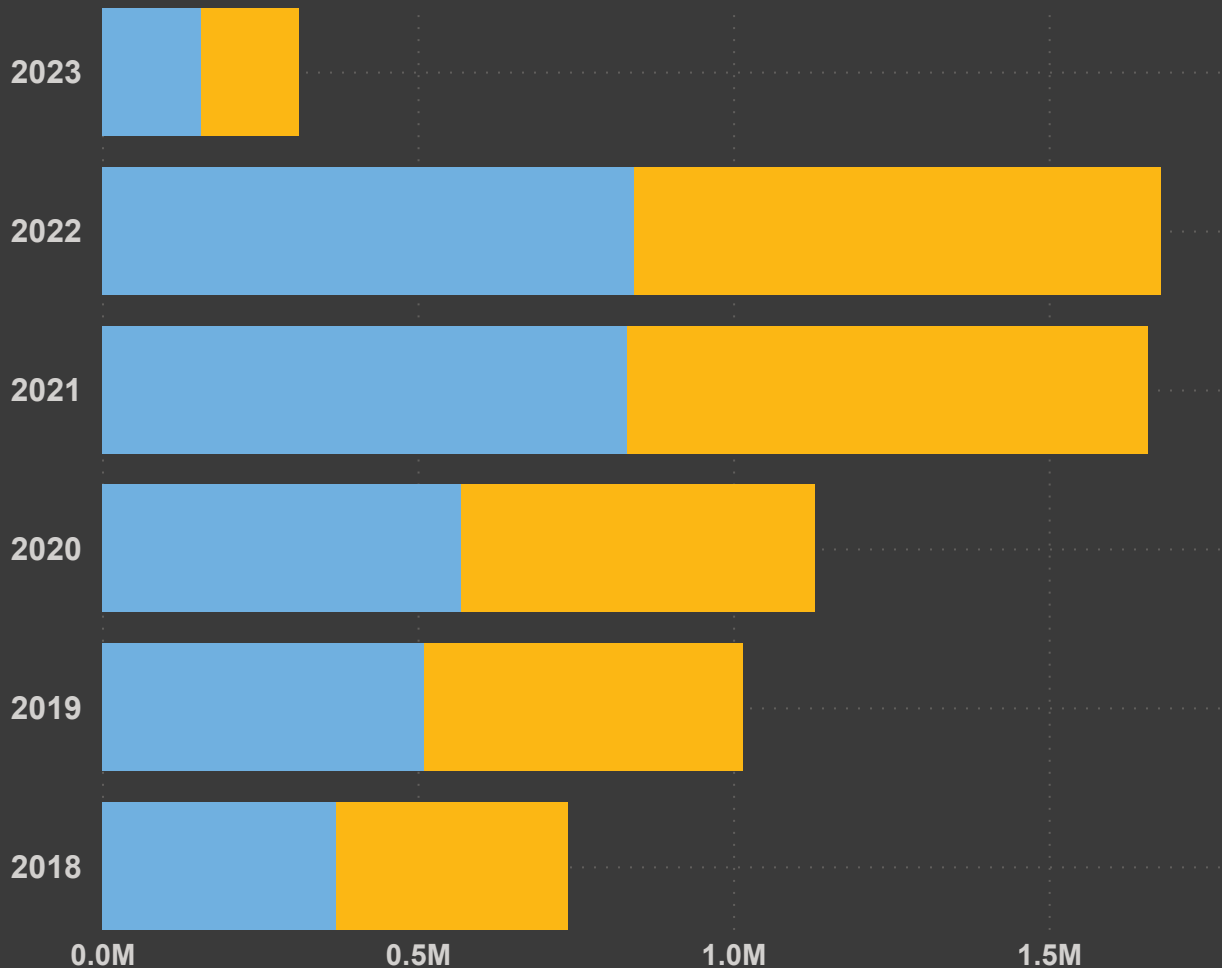


Tata High Tata Low

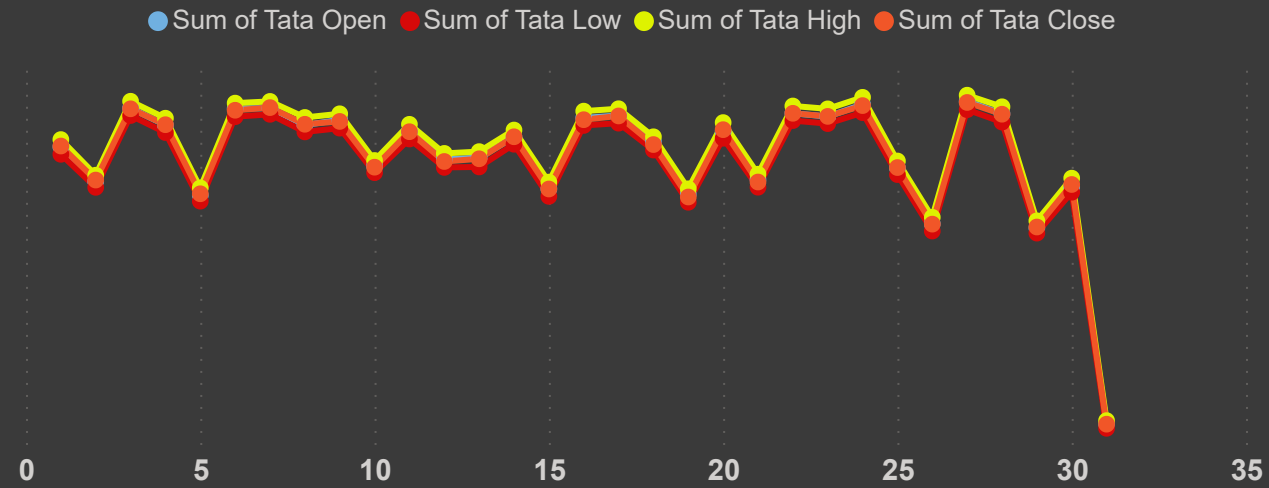
3.32M 3.25M

TCS Marketing Summary

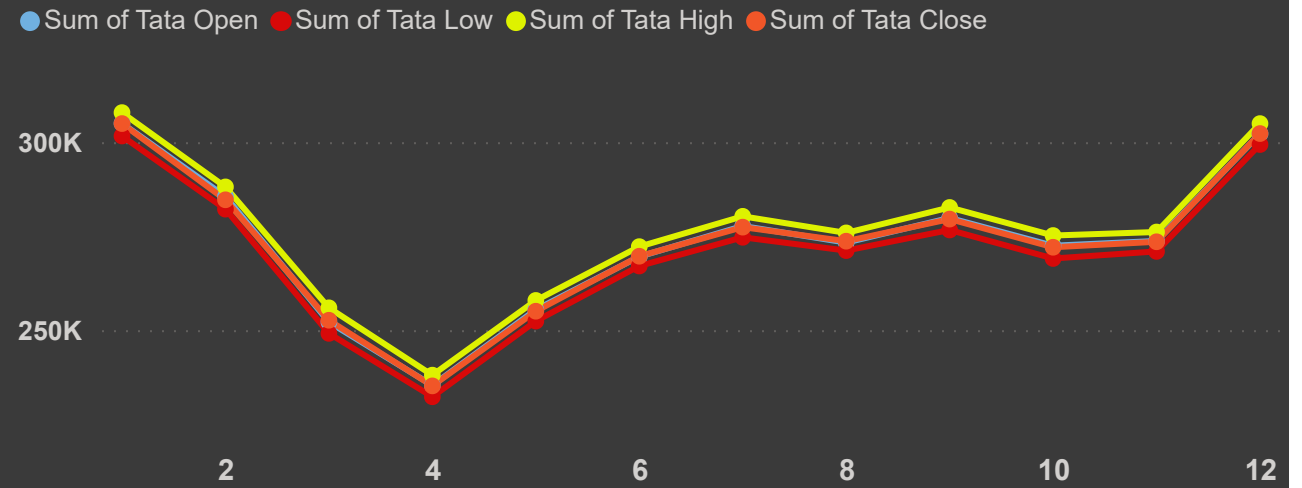
● Sum of Tata Open ● Sum of Tata Low



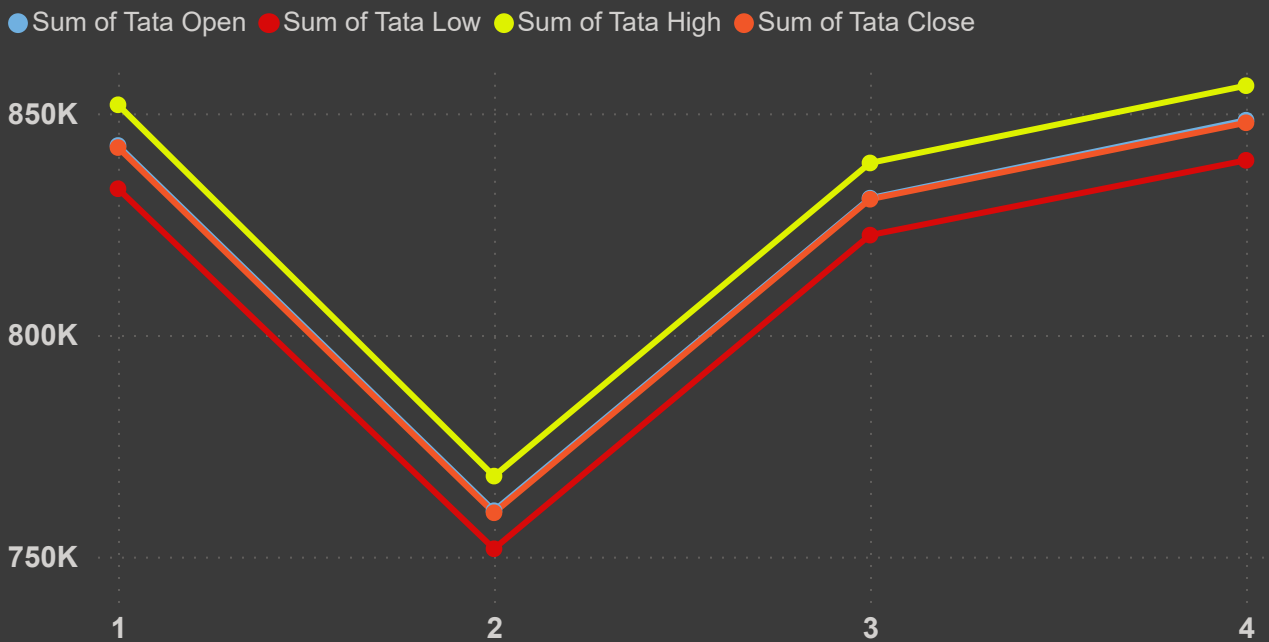
TCS Stock Day



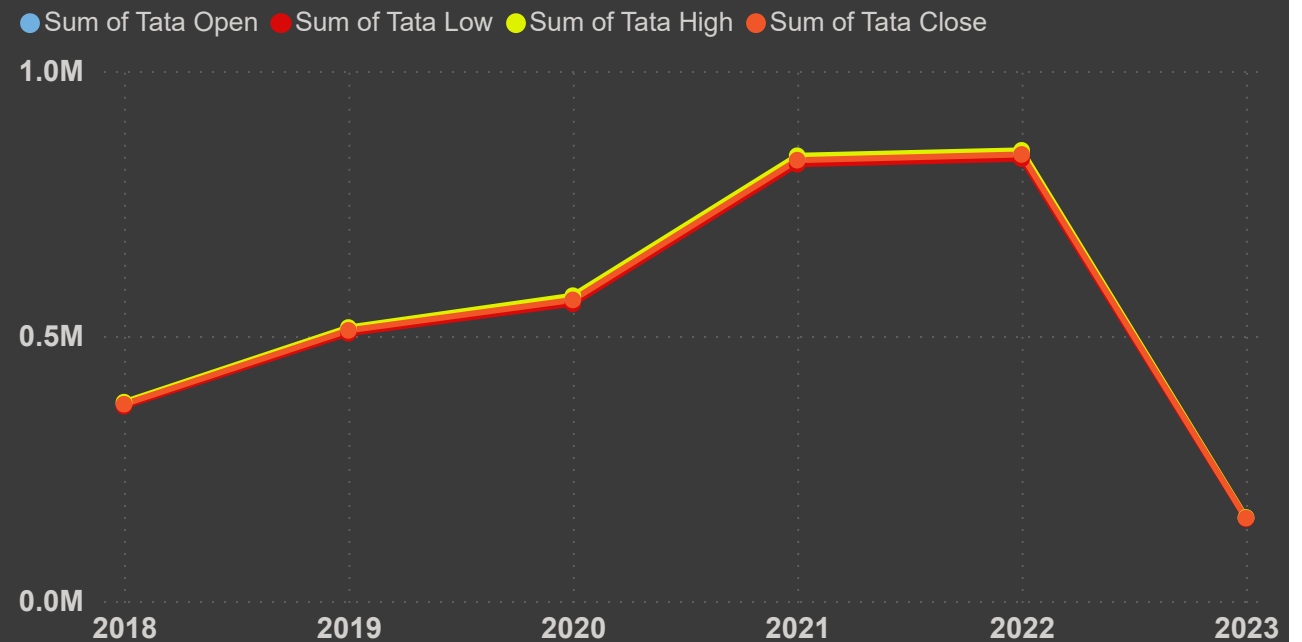
TCS Stock Month



TCS Stock Quarter



TCS Stock Year



Year	Quarter	Month	Sum of Tata Open	Sum of Tata Low	Sum of Tata High	Sum of Tata Close
2018	Qtr 1	March	20,146.50	19,979.78	20,332.67	20,135.65
2018	Qtr 2	April	33,040.30	32,814.30	33,701.57	33,351.52
2018	Qtr 2	May	38,552.60	38,136.15	38,881.30	38,448.85
2018	Qtr 2	June	37,762.00	37,406.40	38,067.80	37,713.90
2018	Qtr 3	July	42,838.40	42,473.95	43,141.65	42,824.25
2018	Qtr 3	August	42,211.40	41,986.60	42,469.70	42,272.25
2018	Qtr 3	September	37,787.35	37,391.55	38,178.05	37,844.85
2018	Qtr 4	October	41,618.45	40,698.60	42,129.90	41,402.65
2018	Qtr 4	November	38,101.35	37,585.15	38,551.45	38,068.30
2018	Qtr 4	December	39,346.25	38,913.10	39,667.95	39,259.05
2019	Qtr 1	January	43,732.10	43,302.75	44,159.25	43,800.35
2019	Qtr 1	February	38,299.20	37,759.50	38,710.70	38,230.75
2019	Qtr 1	March	36,160.95	35,767.95	36,405.25	36,075.60
2019	Qtr 2	April	39,959.35	39,574.35	40,385.30	40,078.55
2019	Qtr 2	May	46,783.50	46,159.95	47,307.75	46,655.90
2019	Qtr 2	June	42,572.10	42,152.20	42,896.95	42,592.05
2019	Qtr 3	July	49,364.55	48,731.00	49,808.65	49,344.95
2019	Qtr 3	August	44,351.20	43,911.80	44,836.35	44,380.35
2019	Qtr 3	September	40,774.15	40,147.70	41,060.45	40,492.80
2019	Qtr 4	October	41,485.55	41,023.45	41,991.25	41,613.10
2019	Qtr 4	November	42,929.40	42,303.30	43,199.35	42,624.10
2019	Qtr 4	December	44,700.85	44,150.35	45,218.90	44,706.85
2020	Qtr 1	January	50,487.45	49,966.10	50,880.70	50,344.55
2020	Qtr 1	February	40,926.55	40,402.05	41,340.45	40,756.85
2020	Qtr 1	March	38,474.15	37,345.35	39,888.70	38,650.20
2020	Qtr 2	April	32,346.95	31,658.90	33,015.35	32,264.75
2020	Qtr 2	May	37,000.00	36,414.20	37,476.00	36,965.90
2020	Qtr 2	June	45,186.10	44,768.85	45,812.45	45,268.45
2020	Qtr 3	July	50,894.10	50,334.30	51,766.45	50,994.90
2020	Qtr 3	August	47,663.90	47,147.90	48,040.20	47,453.10
2020	Qtr 3	September	52,646.20	52,035.65	53,496.75	52,821.85
Total			3,282,408.75	3,246,703.48	3,315,146.94	3,280,687.32