

# CONTROL TOWER

## Comércio Exterior

Seja bem-vindo. Clique abaixo para visualizar o dashboard de acordo com o fluxo da operação:

Importação

Exportação



CONTROL TOWER  
Comércio Exterior

- ☐ Aéreo
- ☐ Marítimo

01/01/2023


31/12/2023

Doc Embarque (AWB/BL)

Todos

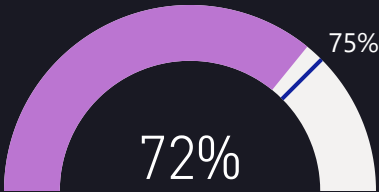
Local Destino

Todos

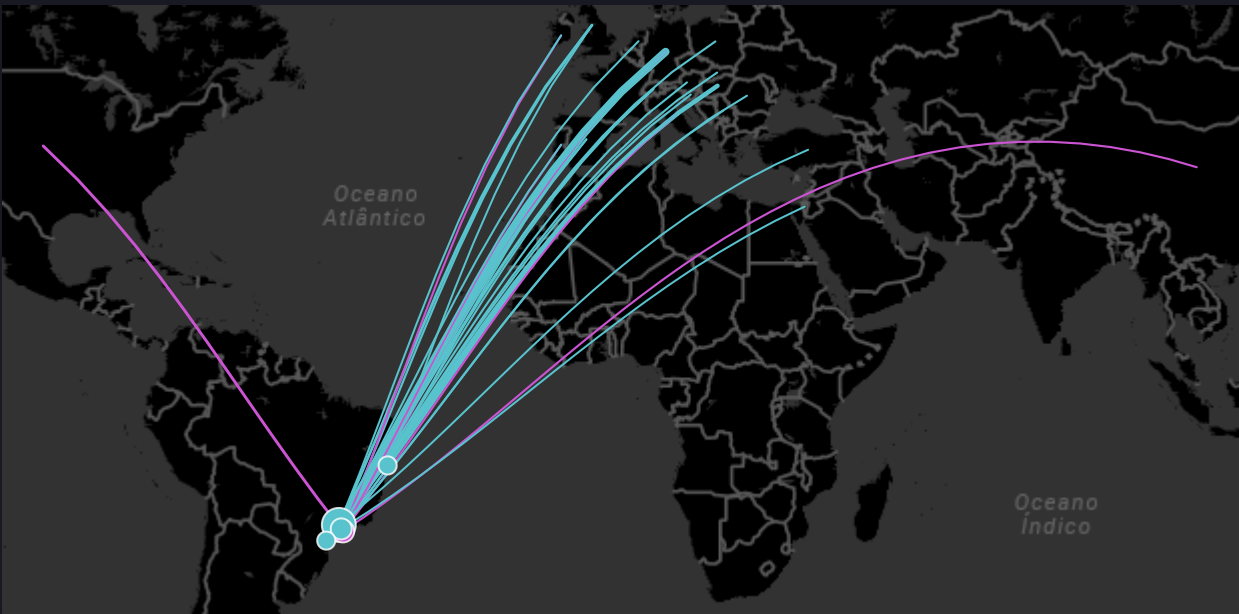






















Marítimo

Qtd Embarques: 580  
% On Time Delivery (OTD)



Performance por Op. Logístico



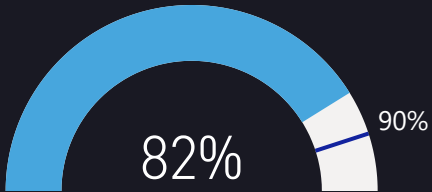
	País Origem	Local Destino	Total Embarques	% On Time Delivery	Tendência OTD Mensal
	Germany	Campinas	1644	89%	
	Hungary	Campinas	686	88%	
	United States	Santos	257	65%	
	Germany	Santos	245	75%	
	United Kingdom	Campinas	230	89%	
	France	Campinas	176	73%	
	Switzerland	Campinas	106	51%	
	Italy	Campinas	84	56%	
	Italy	Sao Paulo	78	56%	
Total			4110	81%	

Importação Exportação



Aéreo

Qtd Embarques: 3530  
% On Time Delivery (OTD)



Ranking Exceções (Desvios)

