

## Dashboard Layout

Device Pre...

## Size

Automatic

## Sheets

- She...
- She...
- She...
- She...
- She...
- She...

## Objects

- Horizontal C...
- Vertical Con...
- Text
- Extension
- Ask Data
- Data Story
- Image
- Blank
- Workflow

Tiled Floating

Show dashboard title

Title

Title

Title

Title

Title

Title

Title

Title

Title

Title

Title

Title

Title

Title

Title

Title

Title

Title

Title

Title

Title

Title

Title

Title

Title

Title

Title

Title

Title

Title

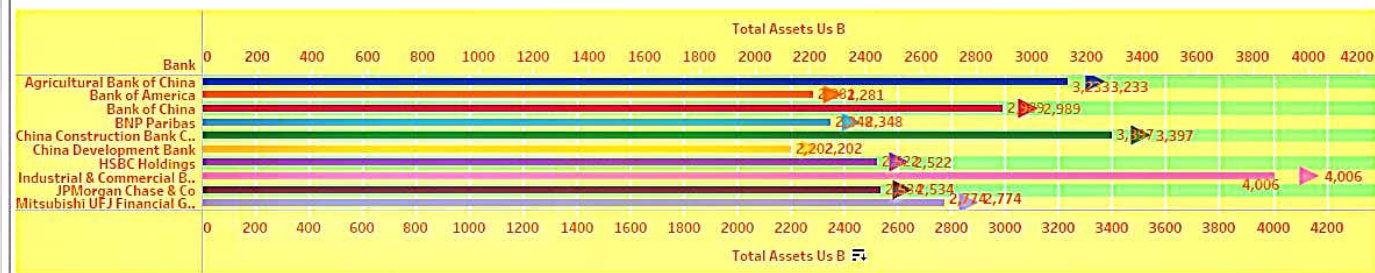
Title

Title

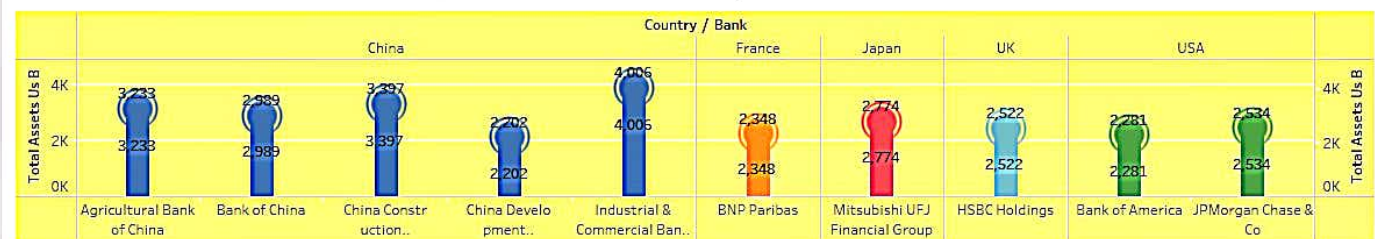
Title

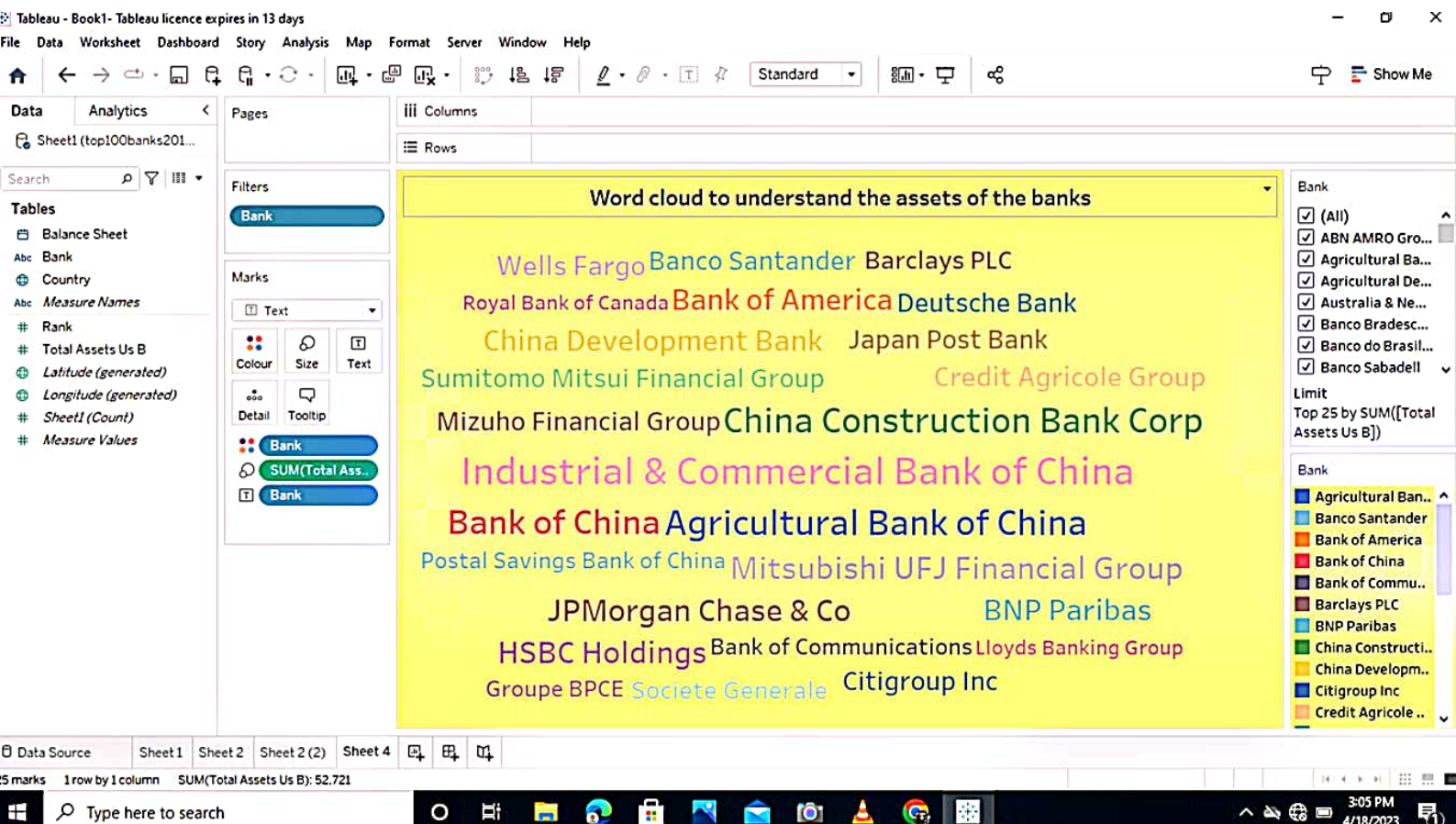
## Financial analysis of banks

## Top banks according rank and assets



## Top banks according to country based on total assets





## Format Shading

A Fields

Sheet Rows Columns

Default

Worksheet:  

Pane: None

Header: None

Total

Pane: None

Header: None

Grand Total

Pane: None

Header: None

Row Banding

Pane:  Header:  Band Size:  Level:  

Clear

Pages

Filters

Bank

Marks

All

Multiple

Colour Size Label

Detail Tooltip

Country

SUM(Total Ass...

SUM(Total Ass...

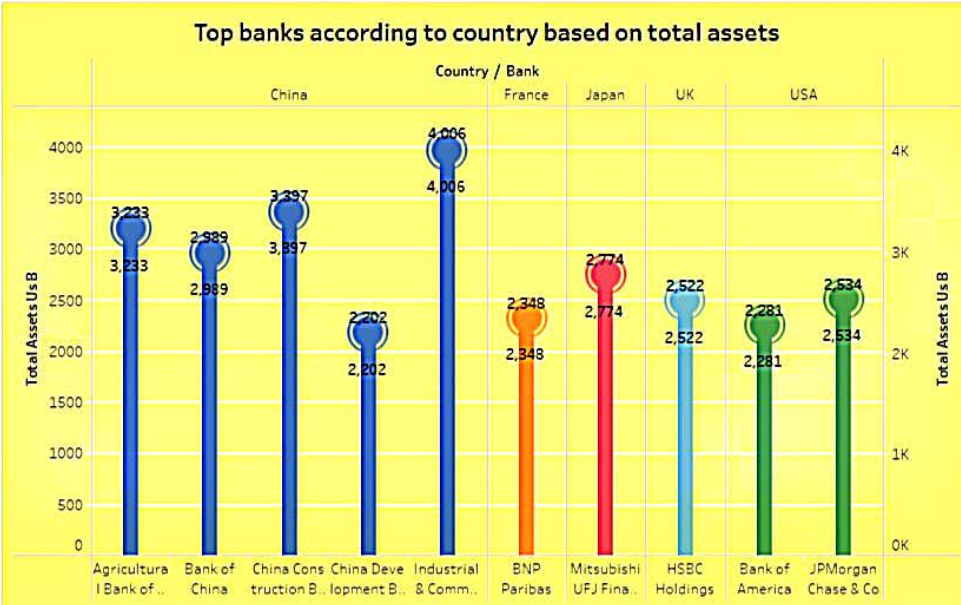
Columns

Country Bank

Rows

SUM(Total Assets Us...

SUM(Total Assets Us...



Country

China

France

Japan

UK

USA

Data Source Sheet 1 Sheet 2 Sheet 2 (2) Sheet 4 Sheet 5

0 marks 1 row by 10 columns SUM(Total Assets Us B): 28.285

Type here to search



3:23 PM 4/18/2023

Sheet1 (top100banks201...

Search

## Tables

Balance Sheet

Country, Bank

Country

Bank

Measure Names

Rank

Total Assets Us B

Latitude (generated)

Longitude (generated)

Sheet1 (Count)

Measure Values

Filters

Marks

All

AGG(avg(0.00))

Pie

Colour

Size

Label

Detail

Tooltip

Angle

Country

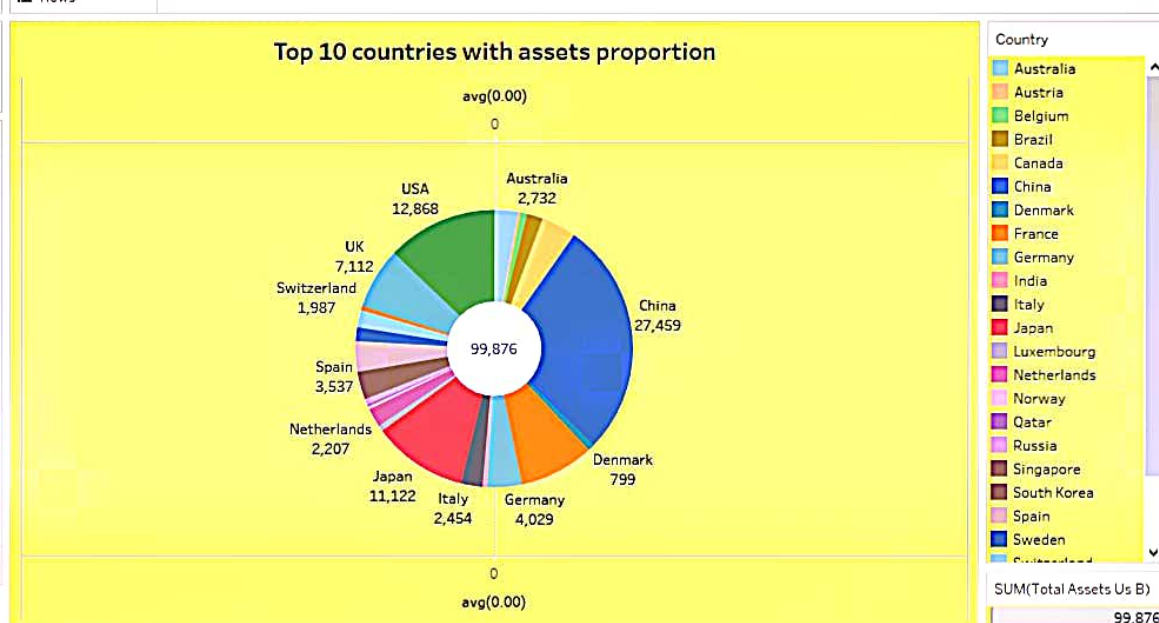
SUM(Total Ass...

SUM(Total Ass...

Country

SUM(Total Ass...

AGG(avg(0.00))...



Data Source Sheet 1 Sheet 2 Sheet 2 (2) Sheet 4 Sheet 5 Sheet 6

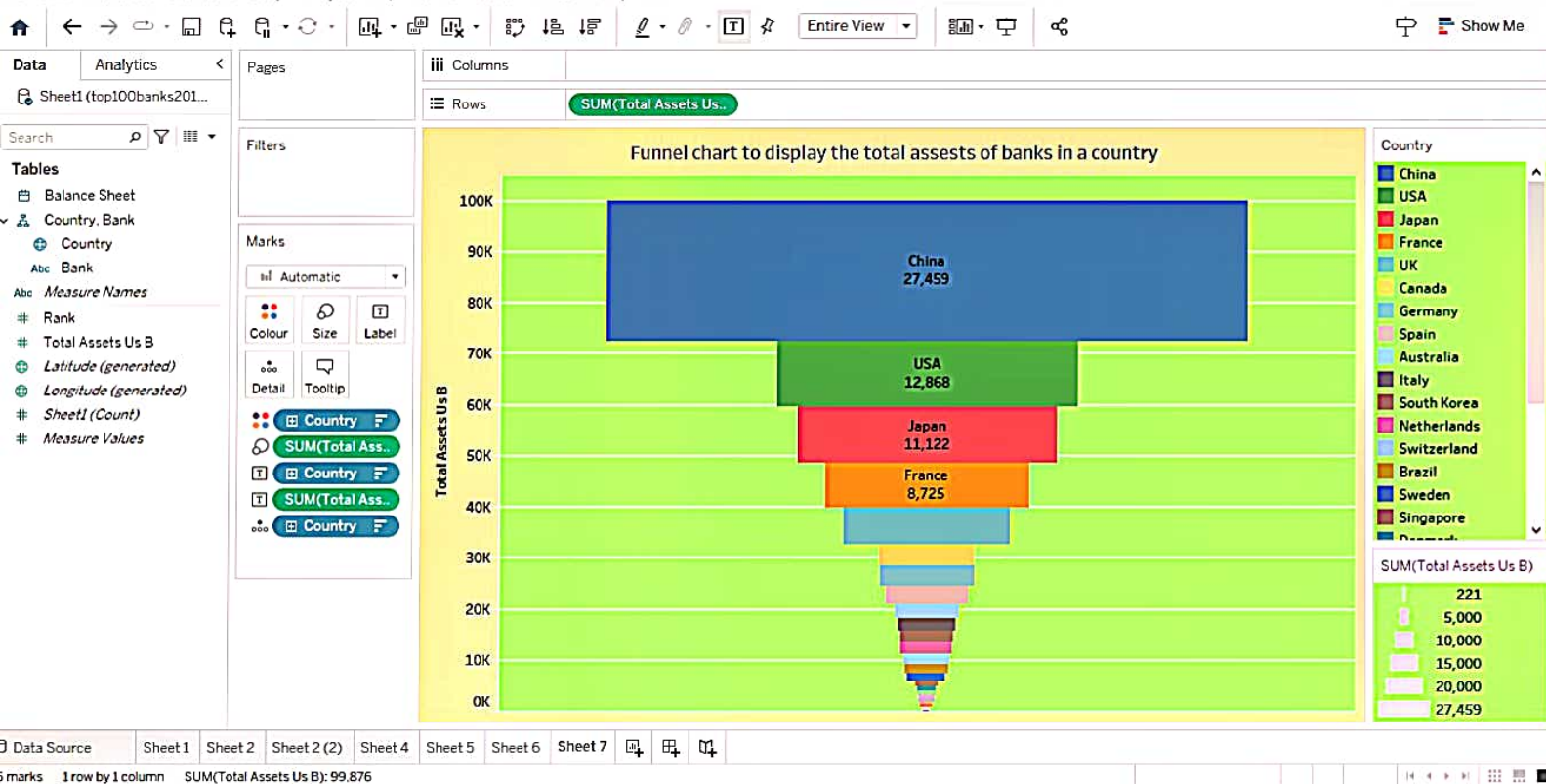
26 marks 1 row by 1 column SUM of AGG(avg(0.00)): 0

Type here to search



7:58 PM 4/18/2023





Data Analytics  
Sheet1 (top100banks201...

Search

## Tables

- Balance Sheet
- Country, Bank
- Country
- Bank
- Measure Names
- Rank
- Total Assets Us B
- Latitude (generated)
- Longitude (generated)
- Sheet1 (Count)
- Measure Values

Pages

Filters

Country

Marks

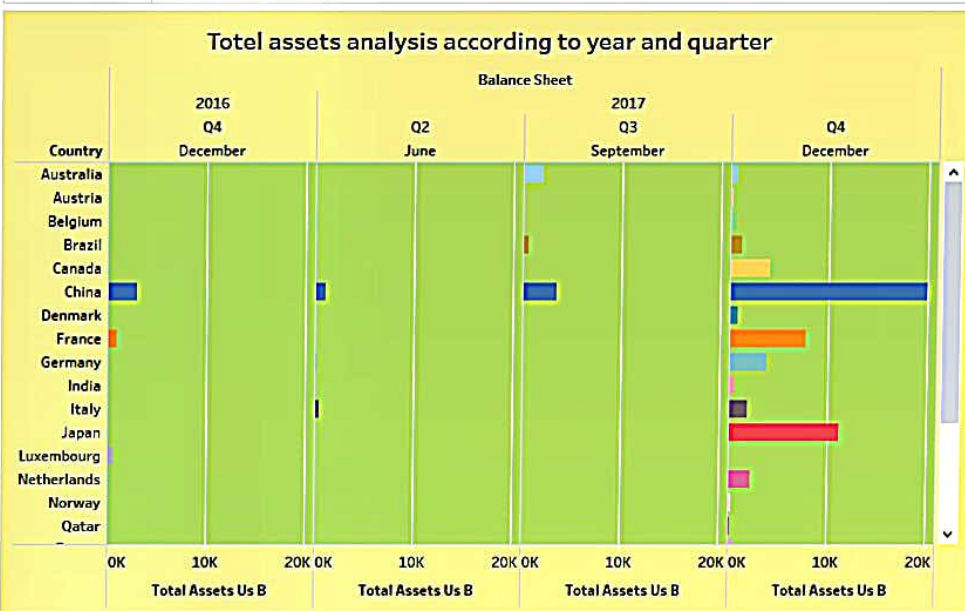
- Automatic
- Colour
- Size
- Label
- Detail
- Tooltip
- Country

Columns

Rows

YEAR(Balance Sh... QUARTER(Balanc... MONTH(Balance .. SUM(Total Assets Us...

Country



Country

(All)

Country

- Australia
- Austria
- Belgium
- Brazil
- Canada
- China
- Denmark
- France
- Germany
- India
- Italy
- Japan
- Luxembourg
- Netherlands
- Norway
- Qatar
- Russia
- Singapore
- South Korea
- Spain
- Sweden

Data Source Sheet 1 Sheet 2 Sheet 2 (2) Sheet 4 Sheet 5 Sheet 6 Sheet 7 Sheet 8

38 marks 25 rows by 4 columns SUM(Total Assets Us B): 99.876

Type here to search



8:21 PM 4/18/2023