



Total Quantity Sold

20,507

Total Transactions

9,465

Total No. Of Products

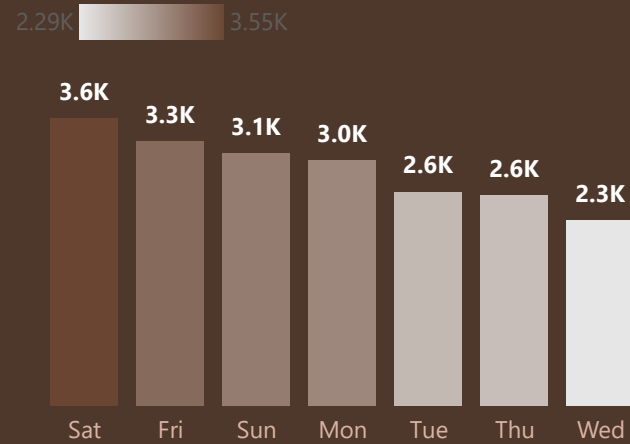
94

Time Of Day

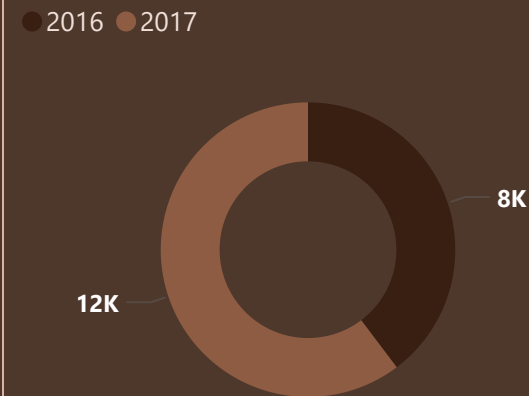
All

Sales Analysis Dashboard - Jan 2016 to Dec 2017

Quantity Of Goods by Day Name



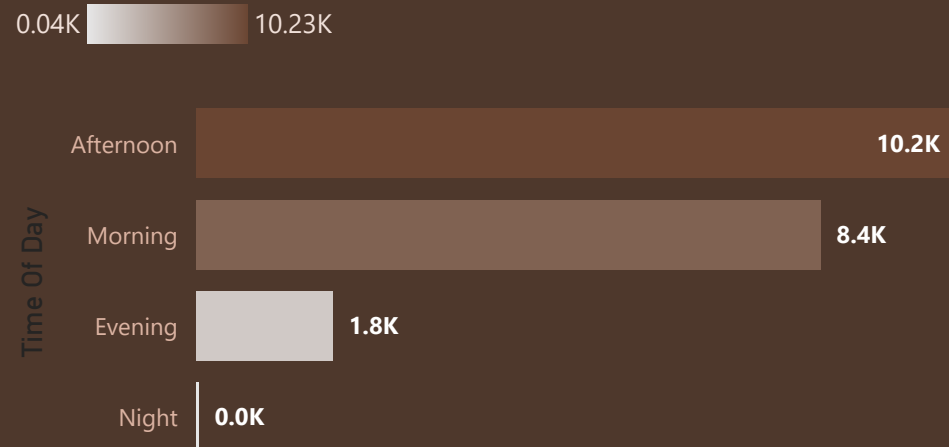
Quantity Of Goods by Year



ItemID Items Quantity Of Goods

1001	Bread	3,325
1003	Hot chocolate	590
1005	Cookies	540
1007	Coffee	5,471
1008	Pastry	856
1009	Medialuna	616
1010	Tea	1,435
1024	Cake	1,025

Quantity Of Goods by Time Of Day



Quantity Of Goods by Month Name and Year

