

Finance dashboard FY 2024-25

₹777K

Total Revenue

₹582K

Total Expenses

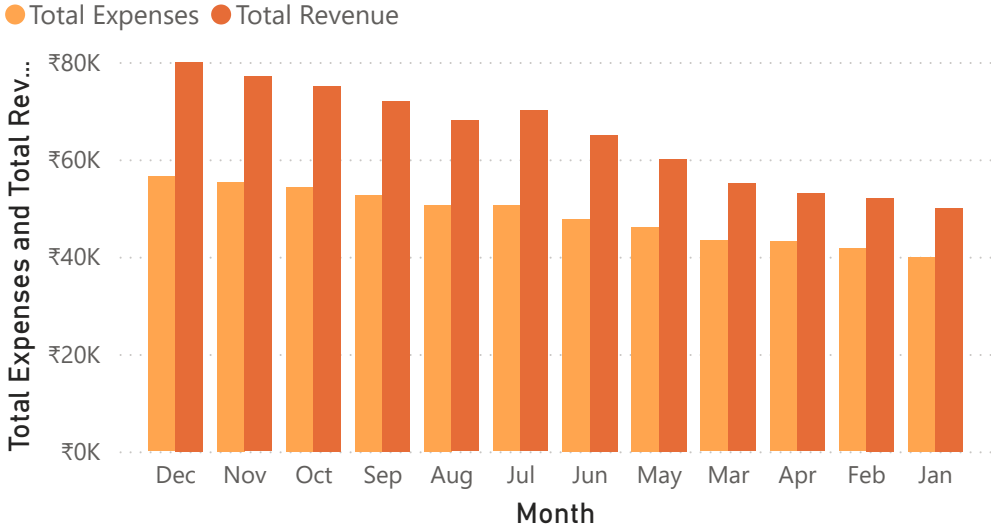
₹195K

NET PROFIT

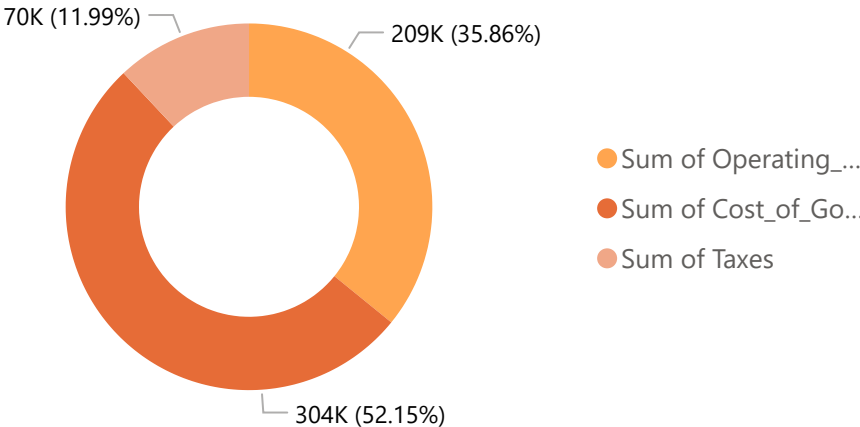
25.1%

PROFIT MARGIN...

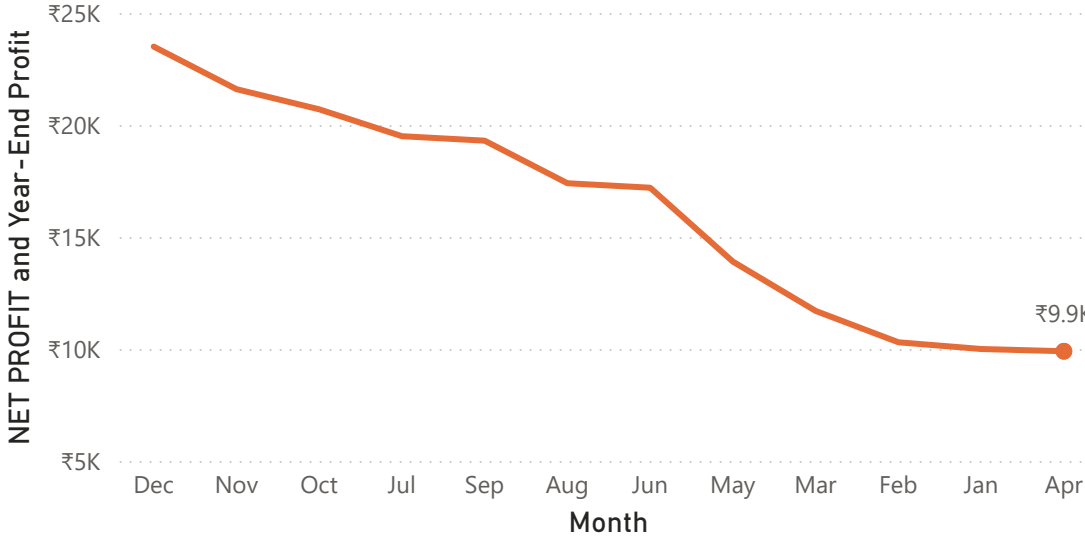
Total Expenses and Total Revenue by Month



Expense Breakdown



NET PROFIT and Year-End Profit by Month



Month	Total Revenue	Total Expenses	NET PROFIT	PROFIT MARGIN %
Dec	₹80,000	₹56,500	₹23,500	29.4%
Nov	₹77,000	₹55,400	₹21,600	28.1%
Oct	₹75,000	₹54,300	₹20,700	27.6%
Sep	₹72,000	₹52,700	₹19,300	26.8%
Jul	₹70,000	₹50,500	₹19,500	27.9%
Aug	₹68,000	₹50,600	₹17,400	25.6%
Jun	₹65,000	₹47,800	₹17,200	26.5%
May	₹60,000	₹46,100	₹13,900	23.2%
Mar	₹55,000	₹43,300	₹11,700	21.3%
Total	₹777,000	₹582,000	₹195,000	25.1%