

blinkit
india last minut app

\$1.20M

TOTAL SALES



3.9

AVG RATING



\$141

AVG SALES



8523

NO OF ITEMS



Total sales

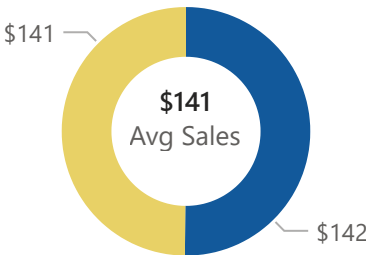
Avg Sales

NO of item

Avg rating

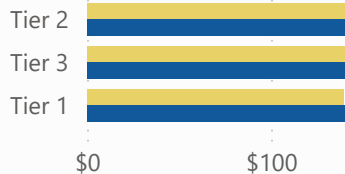
Fat Content

Regular Low Fat

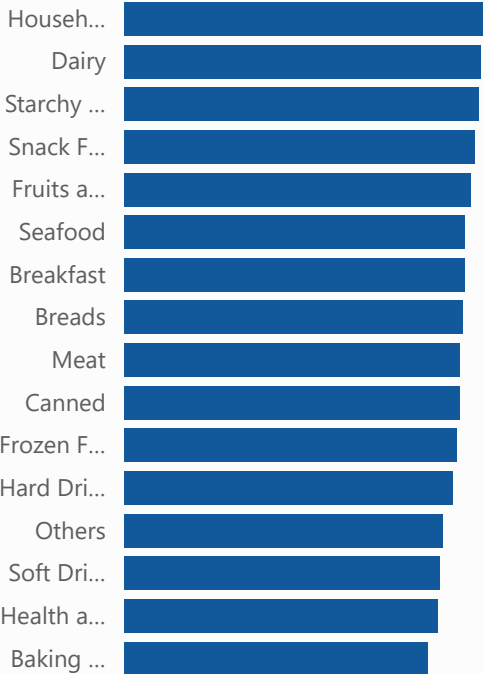


Fa By Outlet

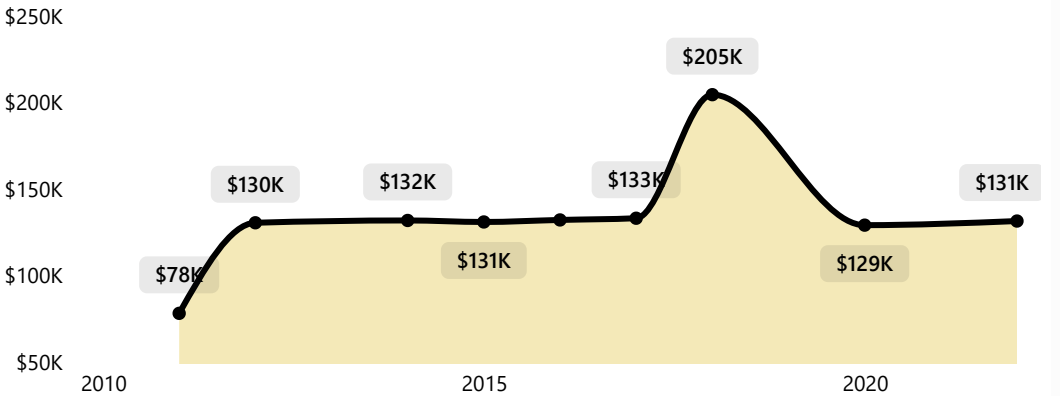
Low Fat Regular



Item Type

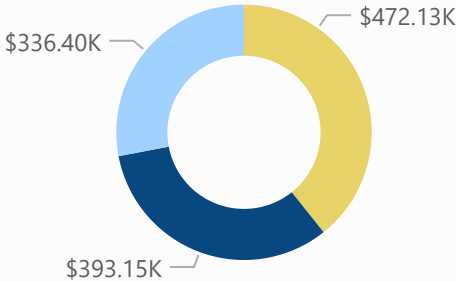


Outlet Establishment

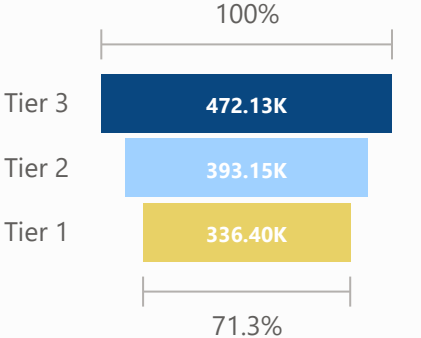


OUTLET SIZE

Tier 3 Tier 2 Tier 1



Outlet Location



OUTLET TYPE

Outlet Type	Total sales	NO of item	Avg rating	Avg Sales	Item Visibility
Grocery Store	\$151.94K	1083	3.93	\$140	113.57
Supermarket Type1	\$787.55K	5577	3.92	\$141	338.65
Supermarket Type2	\$131.48K	928	3.93	\$142	56.62
Supermarket Type3	\$130.71K	935	3.91	\$140	54.80