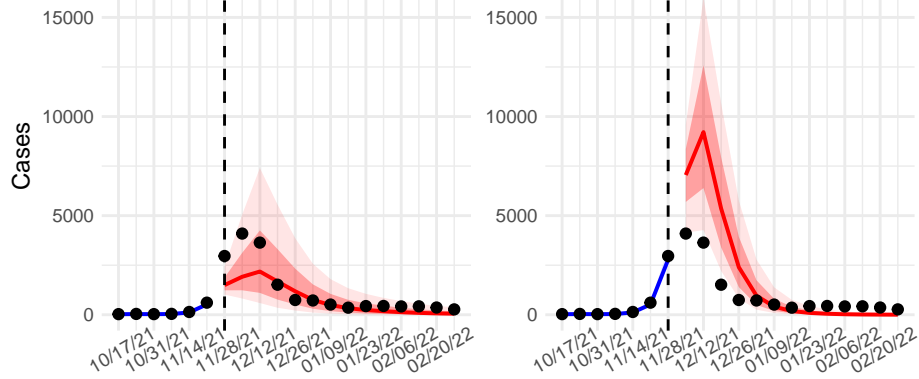


Example projections: 1–8% all wks

2 weeks before peak incidence

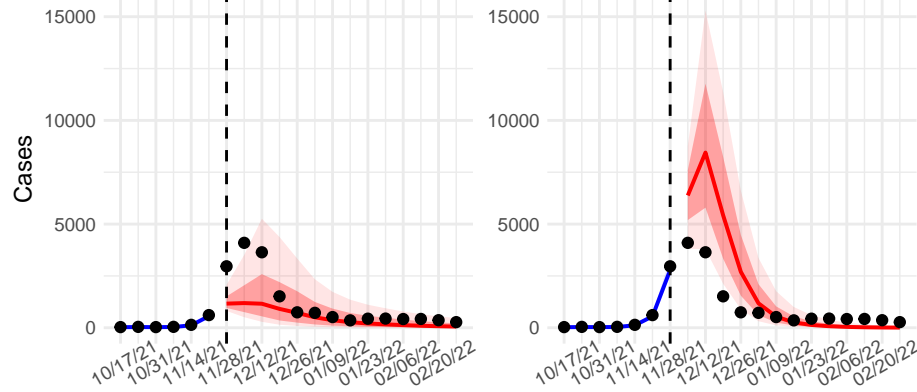
1 week before peak incidence



Example projections: 1–12% all wks

2 weeks before peak incidence

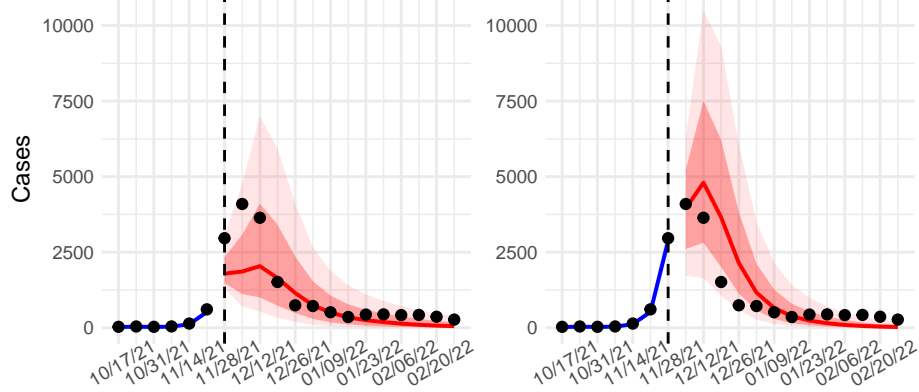
1 week before peak incidence



Example projections: 1–15% w1, 5–20% w2, 1–8% other wks

2 weeks before peak incidence

1 week before peak incidence



Example projections: 5–25% w2, 1–8% other wks

2 weeks before peak incidence

1 week before peak incidence

