

SALES DASGBBOARD

Supermarket Shops

SALE TYPE

All

PAYMENT MODE

All

Quantity

15 Kg

Top Category

187K

YEAR

- ☐ 2021
☐ 2022

Total Sales

401K

Profit

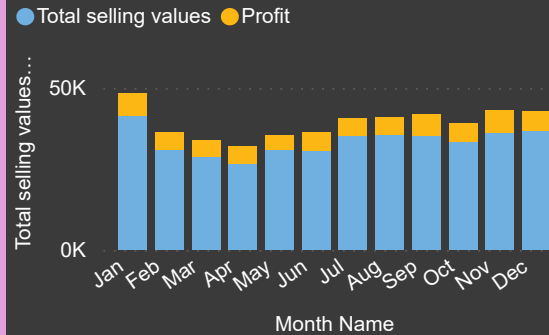
69K

Profit %


21%

23K
Total selling values

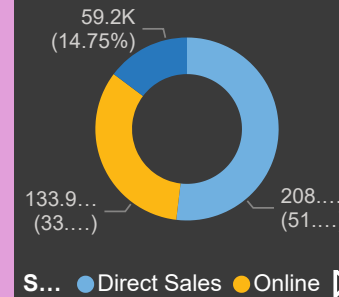
Monthly Total Sales



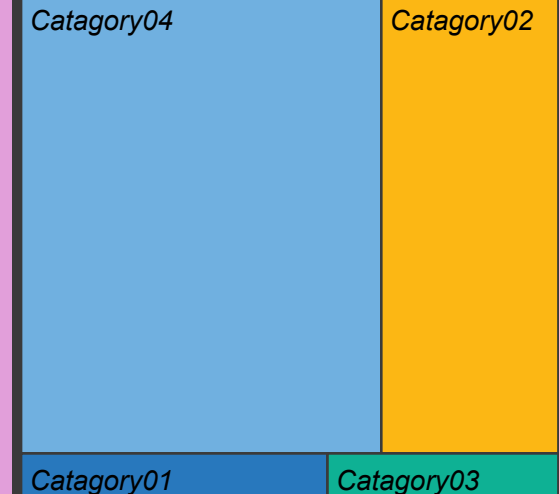
Total Sales Product



Total Sales by Sales Type



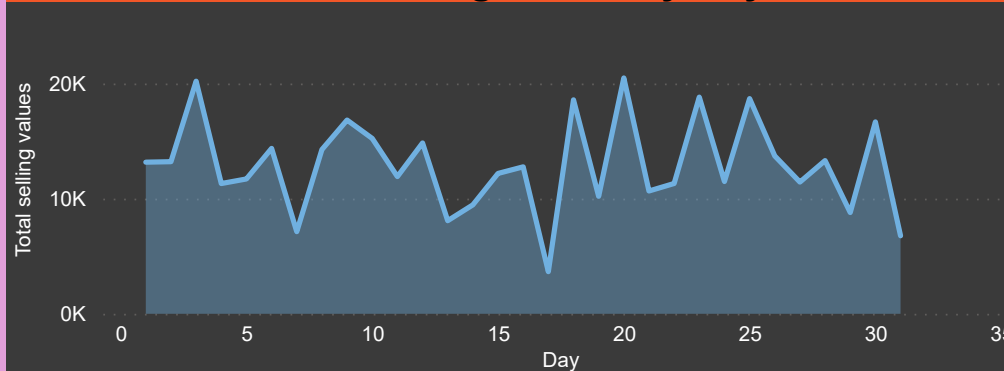
Total buying values by CATEGORY



Month

- ☐ Jan
☐ Feb
☐ Mar
☐ Apr
☐ May
☐ Jun
☐ Jul
☐ Aug
☐ Sep
☐ Oct
☐ Nov
☐ Dec

Total selling values by Day



Sales by Payment Mode

