

Financial Risk Dashboard

Gender

All



Education Level

All



Employment Status

All



Average of Income

69,93K

Average of Loan Amount

27,45K

Average of Credit Score

699,11

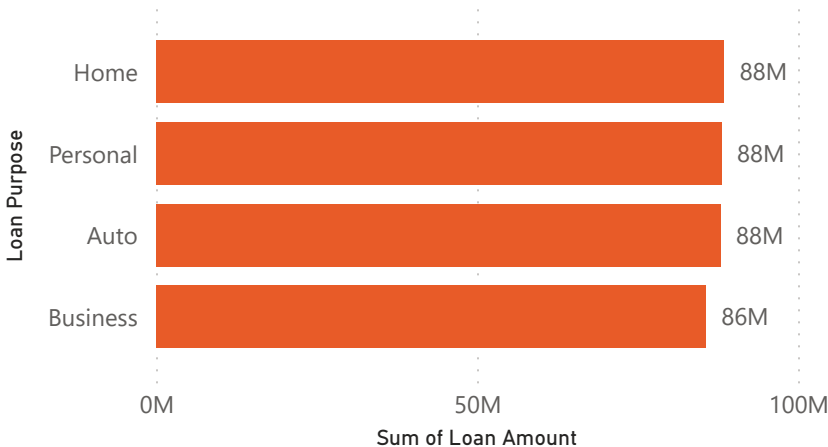
Average of Assets Value

159,74K

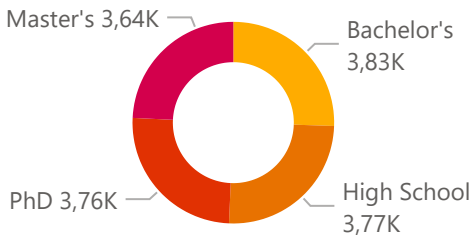
Average of Years at Current Job

9,48

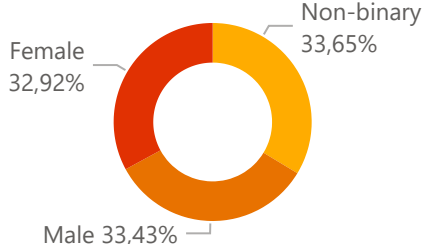
Loan Amount by Loan Purpose



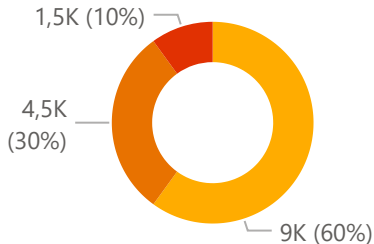
Clients by Education Level



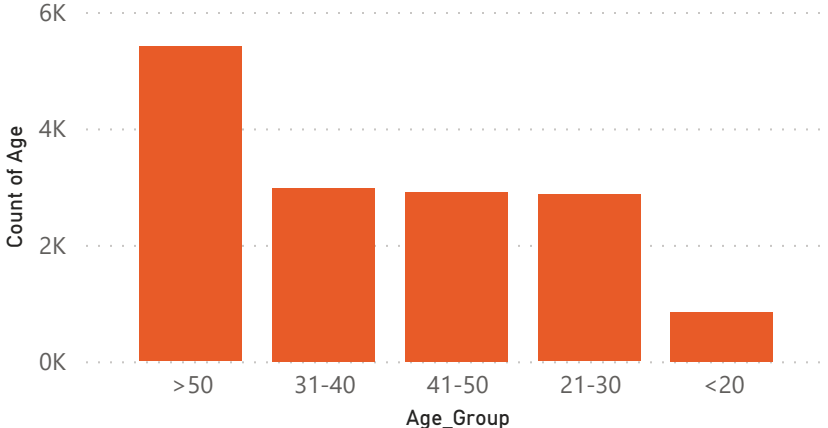
Average of Income by Gender



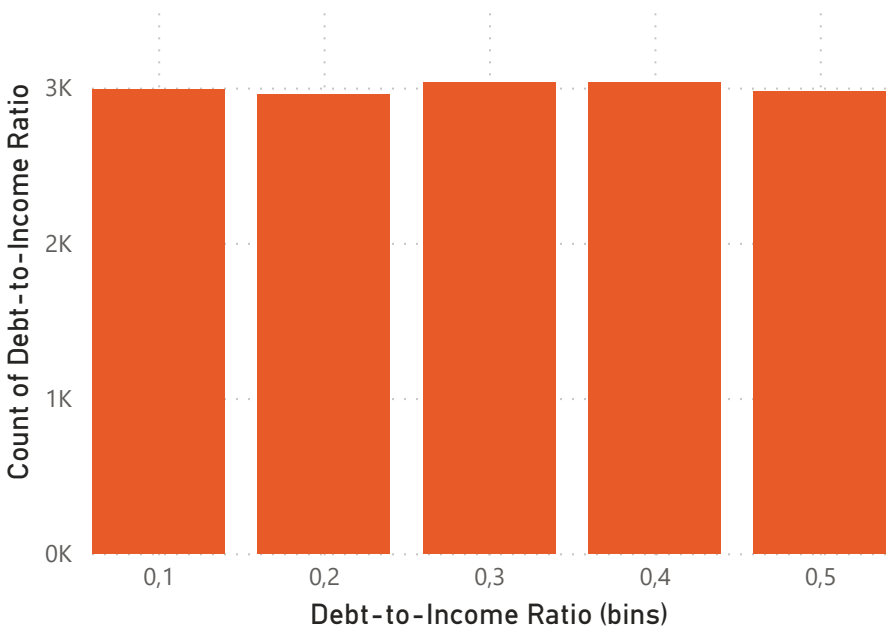
Numbers Clients by Risk Rating



Clients by Age Group



Numbers Clients by Debt-to-Income Ratio (bins)



Detail

Income	Credit Score	Loan Amount	Assets Value
20393	748	43173	278778
20420	758	44801	65367
20424	726	13578	121359
20434	788	21610	217573
20445	722	5761	171902
20500	623	28188	195069
20511	640	26535	188273
20526	603	35412	160994
20527	620	26797	41687
20533	770	44289	31984
20553	667	22999	118512
20599	700	6307	67085
20610	631	35908	164850
20637	714	28419	53007